Linx: A walking experience closer to nature



Lower Limb Prosthetic Catalogue

Issue 21

Blatchford

Orion³: What moves you.

WITH Performance Response Technology Blatchfor

Contents

- Introduction Activity Level Guide Integrated Limb System Knees Feet and Ankles Junior Adapters Liners Cosmesis Socket Technology Warranty Information
- Global Warranty Statement

5-7 8-9 12-31 32-75 76-85 86-101 102-107 108-113 114-115 116 117

Corporate Overview

Blatchford is a multi-award winning manufacturer of some of the world's most advanced prosthetic technology. We combine clinical expertise and pioneering innovation to redefine mobility and our evidence-based approach prioritises the wellbeing and long-term health of users.

Founded in 1890, we have a long history of firsts and continue to be widely recognised for our commitment to

We are proud to have created the very first commercially available hydraulic ankle, the first microprocessor-controlled hydraulic ankle and the world's first fully integrated limb system. Our pioneering technology has also been the recipient of many prestigious awards including the Queen's Award, the MacRobert Award, the German Design Award and the Medical Design Excellence Award.

Our holistic approach to product design, centres around the whole person and not just their mobility limitation. This ensures only help people to get the most out of every day, but to do so in a way that cares for their long-term extensive collaboration, we also work to provide evidence and inform best practice in the industry to give healthcare providers the confidence to prescribe and find solutions that deliver results.



Prescription Activity Level Guide



Has the ability or potential to use a prosthesis for transfers or ambulation on level surfaces at fixed cadence. Typical of the limited and unlimited household ambulator.



Has the ability or potential for ambulation with the ability to traverse low level environmental barriers such as curbs, stairs, or uneven surfaces. Typical of the limited community ambulator.



Has the ability or potential for ambulation with variable cadence. Typical of the community ambulator who has the ability to traverse most environmental barriers and may have vocational, therapeutic, or exercise activity that demands prosthetic utilization beyond simple locomotion.



Has the ability or potential for prosthetic ambulation that exceeds basic ambulation skills, exhibiting high impact, stress, or energy levels. Typical of the prosthetic demands of the child, active adult, or athlete.

Prescription Impact Level Guide

Low	Daily walking and occasional sports such a
Moderate	Aggressive walking, frequent or daily sports
High	Daily activities such as distance running, cli vocational purposes

Notes

- 1. The maximum user weight/activity guidelines provided on our catalogue product pages and Clinician's Manuals give the ideal functional prescription, this may vary by region or reimbursement system. Our instructions for use provide structural safety levels which may differ.
- The weight limit on the complete prosthesis is determined by its lowest rated component. 2.
- 3. The weight limit applies to all products unless stated otherwise.
- Before assembly always refer to the appropriate technical information. 4.
- 5. See Blatchford website for latest product information.

Activity Levels

as golf and hiking

ts such as jogging

limbing, lifting and carrying heavy objects for

Activity Levels

Product	Level 1	Level 2	Level 3	Level 4
Integrated Limb System				
Linx			3	
Product	Level 1	Level 2	Level 3	Level 4
Microprocessor Knees				
Orion ³			3	
Smart IP	\bigcirc	2	3	
Hydraulic Knees				
КХ07			3	4
Mercury			3	4
Locking and Free Option	Knees			
ESK⁺		2	3	
ESK⁺ MKL		2		
BMK2		2		
Compact SAKL		2		
Aqualimb [™]		2		

Product	Level 1	Level 2	Level 3	Level 4
Junior				
Mini Blade ^{xT}			3	4
Child's 4-bar Knee		2	3	4

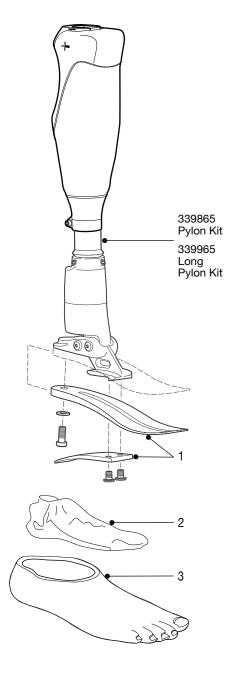
			<u> </u>	
Product	Level 1	Level 2	Level 3	Level 4
Feet With Dynamic Foot S	prings			
Elan		2	3	
Elan ^{ic}			3	
Echelon ^{VAC}			3	
Echelon ^{vT}			3	
Echelon			3	
Echeloner			3	
Elite ²			3	4
Elite ^{∨⊤}			3	4
Epirus			3	
Esprit			3	
Elite Blade			3	4
Elite Blade ^{vt}			3	4
Blade ^{xT}				4
Javelin			3	
Feet With Resilient/Cushio	ned Ankle Func	tion		
Avalon ^{K2}		2		
AvalonK2 ^{VAC}		2		
Navigator		2		
Multiflex Standard/Slim		2		
SuperSACH		2		
Aqualimb™		2		

Activity Levels





Linx Schematics





1 Spring Kits:			
Foot Size	Foot Size	Foot Size	Foot Size
22-24	25-26	27-28	29-30
Set 1 - 539801S	Set 1 - 539810S	Set 1 - 539819S	Set 1 - 539828S
Set 2 - 539802S	Set 2 - 539811S	Set 2 - 539820S	Set 2 - 539829S
Set 3 - 539803S	Set 3 - 539812S	Set 3 - 539821S	Set 3 - 539830S
Set 4 - 539804S	Set 4 - 539813S	Set 4 - 539822S	Set 4 - 539831S
Set 5 - 539805S	Set 5 - 539814S	Set 5 - 539823S	Set 5 - 539832S
Set 6 - 539806S	Set 6 - 539815S	Set 6 - 539824S	Set 6 - 539833S
Set 7 - 539807S	Set 7 - 539816S	Set 7 - 539825S	Set 7 - 539834S
Set 8 - 539808S	Set 8 - 539817S	Set 8 - 539826S	Set 8 - 539835S

2 Glide Sock: 22-26 - 531011, 27-30 - 532811

3 Foot shells:*				
Foot size Left/Right	Narrow	Wide		
22L	539038S	-		
22R	539039S	-		
23L	539040S	-		
23R	539041S	-		
24L	539042S	-		
24R	539043S	-		
25L	539044SN	539044SW		
25R	539045SN	539045SW		
26L	539046SN	539046SW		
26R	539047SN	539047SW		
27L	539048SN	539048SW		
27R	539049SN	539049SW		
28L	539050SN	539050SW		
28R	539051SN	539051SW		
29L	-	539052S		
29R	-	539053S		
30L	-	539054S		
30R	-	539055S		
*For dark tone add suffix D				

Pylon Kit	339865
Pylon cutting jig	941257
Battery charger kit	239093V2A
Aus adapter	950164
UK adaptor	950136
Euro adaptor	950137
US adaptor	950138
Shin extension cable	239090
Socket screwdriver 4mm	940271
Socket Hex 5mm AF	940266
Clinician's Manual	938353V2A
Cosmetic Cover	561101BLACK
Blatchford Large Limb bag	936267

Proximal Attachments

Rotating Pyramid with Shift	239017	企	
Non-rotating Pyramid with Shift	239089	Ê	,
Rotating Female Pyramid with Shift	189128	*	
M36 Threaded Adapter	239092	æ	,



App Store

Fully integrated, microprocessor controlled lower limb system for above knee amputees.

Features

- Situational Awareness Integrated sensors continuously collect data to seamlessly adapt the limb's response
- Key Features New and Improved
- Improved Ramp Ascent Assist Mode
- New Heel Rise Damping
- Improved Stair Descent Recognition
- Improved Stance Flexion
- Stumble Recovery
- Standing Support
- Training Mode, Cycling Mode and Flexion Lock Mode
- Knee Flexion to 130°
- Intuitive Programming Software via iOS or Android App •
- Up to 3 days battery life
- Sandal Toe Foot Shell
- Cosmetic Cover

Specifications

Max. User Weight:	125kg
Activity Level:	(2), 3, (4*)
Size Range:	22 to 30
Component Weight:	2.6kg ⁺
Build Height:	470mm to 565mm
Heel Height:	10mm



Order Example

Product Code	Size	Side	Width*	Spring Set	Sandal Toe
LINX	25	L	Ν	3	S

*Narrow (N) and Wide (W) available for sizes 25-28 only. For dark tone add suffix D. Example: foot size 25, left, narrow, spring rating 3, sandal toe.

Accessories

Long Pylon Kit	339965	
Alignment Wedge	940093	
Magnetic Charger Kit	239093V2A	
Magnetic Charger Cover	236554	

Socket Adapters



*Max user weight 100kg and always use one higher spring rate. [†]Component weight shown is for a size 26cm without foot shell.

U	5
4	4
10	C

Activity

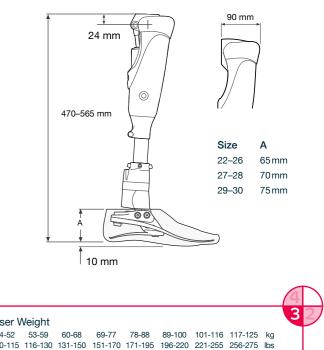
3

Build part numbers are for assembly guidance only and may not be for sale separately.






Build Height



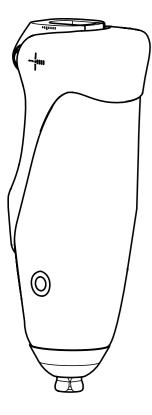
4 5 6 7 8

Spring





Orion³ Schematics





Clinicians Manual

938374V2A





Microprocessor controlled hydraulic knee with intelligent speed control.

Features

- Situational Awareness an Inertial Measurement Unit senses movement and speed to respond accordingly, in real time
- Key Features New & Improved
- New Heel Rise Damping
- Improved Stair Descent Recognition
- Improved Stance Flexion
- **New** Button Programming Functionality
- Standing Support
- Stumble Recovery
- Natural Efficient Motion MPC pneumatics ensure energy efficient and smooth swing at multiple speeds
 - Optimal Stance Release
 - Adaptive Speed Control
 - Terminal Swing Damping
- Training Mode, Cycling Mode and Flexion Lock Mode
- Knee Flexion to 130° •
- Intuitive Programming Software via iOS or Android App •
- Lithium Ion batteries with up to 3 days life, dependent on usage
- Battery Life Indicator and Low Power Mode
- Cosmetic Cover

Specifications

Mary Harry Mainha	1051
Max. User Weight:	125kg
Activity Level:	(2), 3, (4*)
Component Weight:	1.5kg
Build Height:	250mm
Control Unit:	MPK Hydraulic/Pneumatic
*Dependent on local reimbursement	auidalinas/maximum usar waight 100kg

Suitable for outdoor use

Part Numbers

ORION3

Accessories

Battery Charger Kit Cosmetic Cover Blatchford large limb bag Blatchford small limb bag 239093V2A 561101BLACK 936267 936268

Socket Adapters

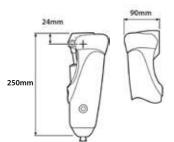




Orion³



Build Height

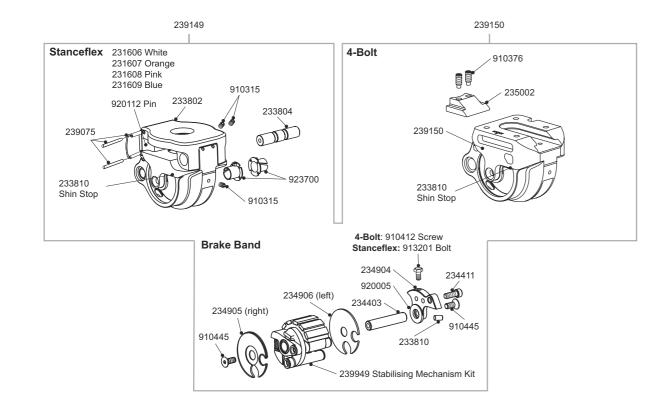


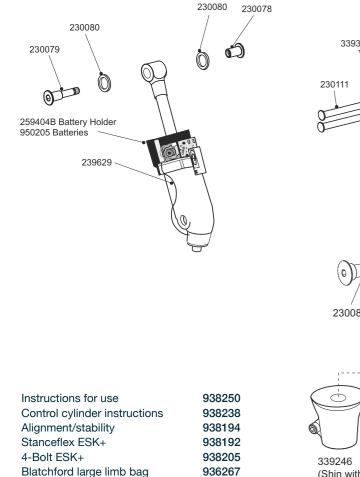
Proximal Attachments

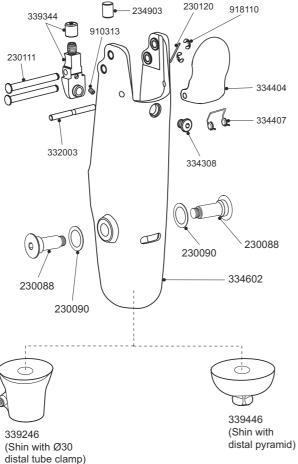
Rotating Pyramid with Shift	239017	츕	Zmm Zmm
Non-rotating Pyramid with Shift	239089	Ê	Zmm
Rotating Female Pyramid with Shift	189128	2	28mm
M36 Threaded Adapter	239092	æ	14mm



SmartlP Schematics







Build part numbers are for assembly guidance only and may not be for sale separately.

936268

Microprocessor controlled knee with programming technology for optimum swing settings.

Features

- Smart Programming, electromechanical, adjustable terminal impact and extension damping
- Comfortable gait from very slow to fast walking speeds
- Smoother speed progression because of enhanced program
- Weight activated stance control
- Stanceflex option improves comfort
- Battery life expectancy 9-12 months under normal usage
- 140° knee flexion
- 4-Bolt option reduces build height

Specifications

Max. User Weight:	125kg
Activity Level:	(1), 2, 3, (4*)
Component Weight:	1.27kg Stanceflex
	1.15kg 4-Bolt
Build Height:	see diagram
Control Unit:	Swing: MPK/Pneumatic
	Stance: mechanical
* Maximum user weight 100kg	

Suitable for outdoor use

Part Number

MARTIPSFPYR
MARTIP4B30 MARTIP4BPYR
;

Stanceflex Rubber Hardness

25°	35°	45°	70°
231608	231606	231607	231609
Soft		Fitted as standard	Hard

Careful selection of Stanceflex rubber is essential as it influences the action of the unit (see fitting information).

Socket Adapters



239089

189128 239092

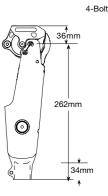
16

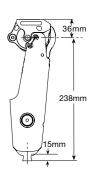
Blatchford small limb bag

SmartlP



Pyramid option shown

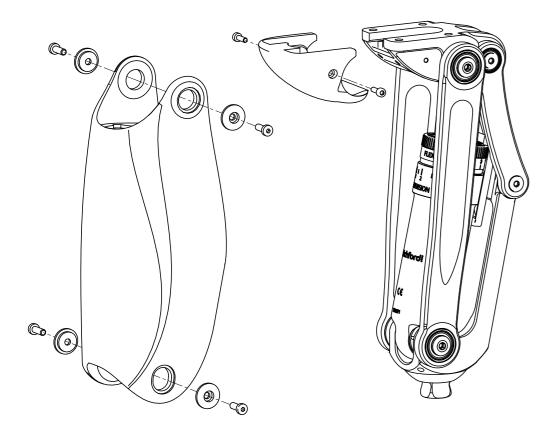








KX07 Schematics



Spare Parts:	
Knee Pad Kit	239561
Cover replacement kit	239661
Spacer and screw kits for cover	239761
Cover spacer	236122

Instructions for use 938409

Robust hydraulic knee for active users.

Features

- Polycentric knee with hydraulic swing and stance
- Sleek robust design with protective cover
- 160° knee flexion
- Waterproof
- Mode switch for cycling and standing support
- Multiple proximal adapter choices

Specifications

Max. User Weight/Activity Level:	150kg/3
	145kg/4
Component Weight:	1.34kg
Build Height:	220mm
Control Unit:	Hydraulic



Part Numbers KX07V2

Accessories

Cylinder Adjuster Tool Blatchford large limb bag 936267 Blatchford small limb bag 936268

940091



Adapters





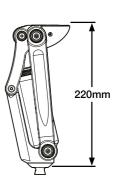
Build part numbers are for assembly guidance only and may not be for sale s

18





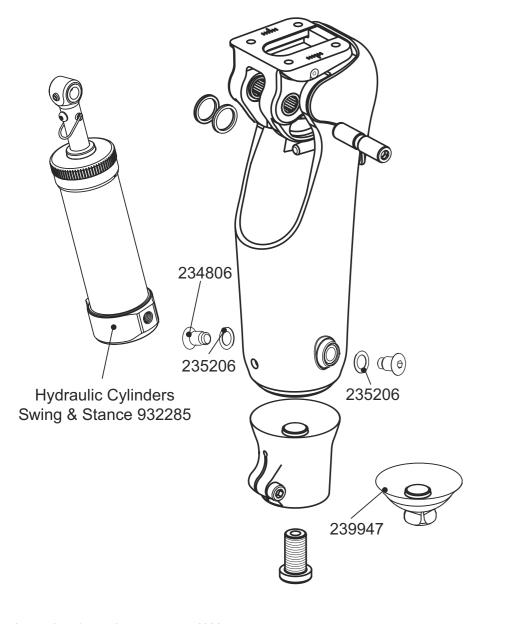
KX07







Mercury Schematics



Instructions for use knee Control cylinder instructions 938251 938216

Build part numbers are for assembly guidance only and may not be for sale separately.

Features

- Tough carbon fibre frame
- 125° knee flexion
- Long life needle roller bearings
- Reinforced hydraulic unit
- Variable cadence
- Cylinder flexion lock
- Mode switch for cycling
- Durable urethane kneeler pad
- Compact design

Specifications

Max. User Weight/Activity Level:	150kg/3
	145kg/4
Component Weight:	1.23kg
Build Height:	See diagram
Control Unit:	Hydraulic

Suitable for outdoor use

Part Numbers

MH30 MHPYR

Accessories

Cylinder Adjuster Tool940091Blatchford large limb bag936267Blatchford small limb bag936268

Adapters



Mercury

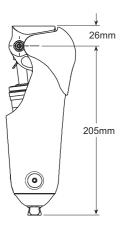




MH30 shown

Build Height

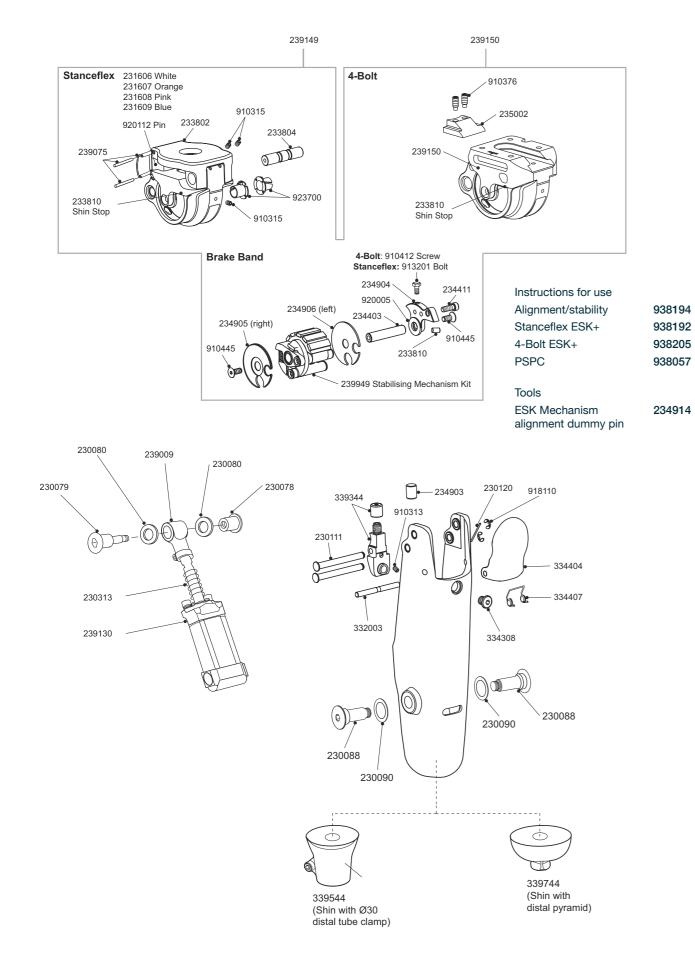




MHPYR



ESK⁺ Schematics



Build part numbers are for assembly guidance only and may not be for sale separately.

PSPC knee with weight activated stance control for moderately active users.

Features

- · Weight activated adjustable stance control
- Pneumatic swing phase control
- Stanceflex option improves comfort
- 140° of knee flexion
- 4-Bolt option reduces build height

Specifications

Max. User Weight:	125kg
Activity Level:	2, 3, (4*)
Component Weight:	1.13kg Stanceflex 1.15kg 4-Bolt
Build Height:	See diagram
Control Unit:	Pneumatic
* Maximum user weight 100kg	

Suitable for outdoor use

Part Numbers

4-Bolt options	ESK4BP30
	ESK4BPPYR
Stanceflex Options	ESKSFP30
	ESKSFPPYR

Stanceflex Rubber Hardness

25°	35°	45°	70°
231608	231606	231607	231609
Soft		Fitted as standard	Hard

Careful selection of Stanceflex rubber is essential as it influences the action of the unit (see fitting information).

Accessories

Blatchford large limb bag	936267
Blatchford small limb bag	936268

Adapters

EP-MSR

Stanceflex options 寠





釜 189128 239092 239089





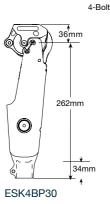
ESK4BP30 shown

Stanceflex

[t--0

45mm







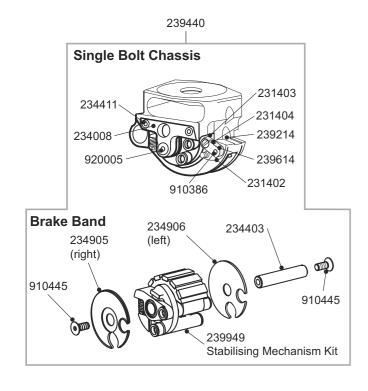
ESK4BPPYR

Fitting Kit for PSPC

Fitting Kit for PSPC 019758 Includes: Nut Bolt Thrust washer, 2 off Lower pivot, 2 off Thrust washer, 2 off Assistor spring Trunnion



ESK⁺ MKL Schematics

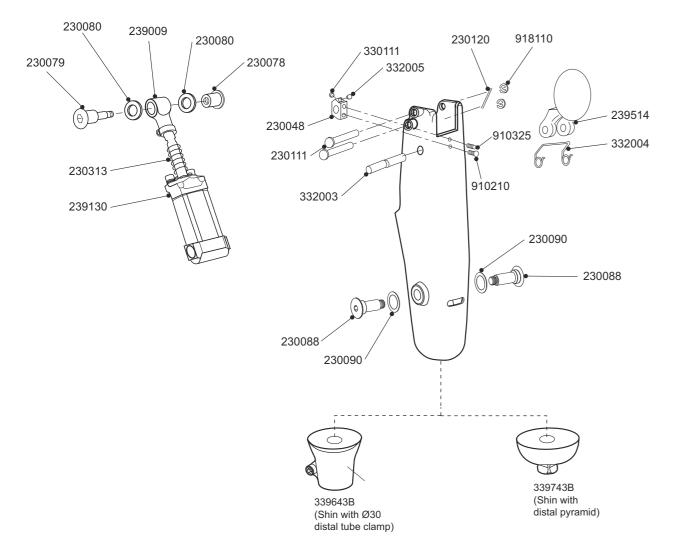




Instructions for use	
MKL thigh Release kit	938231
Knee	938230 & 938194
PSPC	938057

234914

Tools ESK Mechanism alignment dummy pin



PSPC knee with weight activated stance control and manual knee lock for moderately active users.

Features

- · Weight activated stance control with lock option
- Pneumatic swing control
- Manual user-operated lock
- 115° knee flexion
- Universal thigh release lock operation
- Proximal full alignment

Specifications

Max. User Weight:	125kg
Activity Level:	(1), 2, (3), (4*)
Component Weight:	1.2kg
Build Height:	See diagram
Control Unit:	Pneumatic/lock
* Maximum user weight 100kg	

Suitable for outdoor use

Part Numbers

ESKSBMKLP30 ESKSBMKLPPYR

Accessories

Thigh Release Kit Blatchford large limb bag Blatchford small limb bag ESK Spares Kit

239640 (included) 936267 936268 ESK SKit

Adapters





Build part numbers are for assembly guidance only and may not be for sale separately.

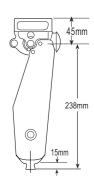
ESK⁺ MKL

ES







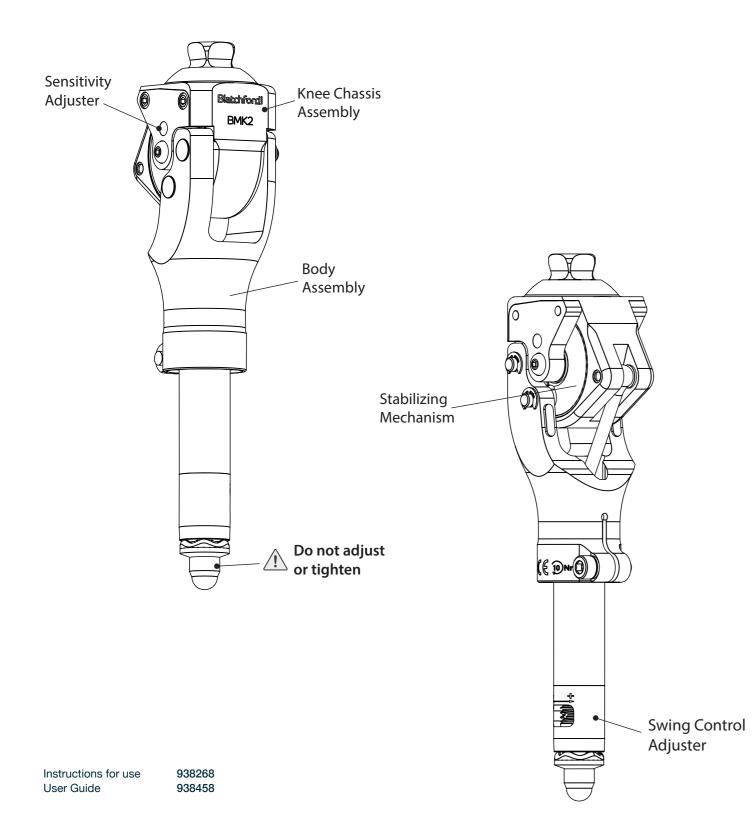


ESKSBMKLP30

ESKSBMKLPPYR



BMK2 Schematics



Compact, lightweight stabilised knee designed for low activity amputees.

Features

- Weight activated stance control providing smooth activation and release
- Brake mechanism with adjustable stance phase stability and progressive locking provides high stability and confidence during stance
- Stance Flexion provides additional shock absorption and cushioning improving comfort
- Adjustable spring-assisted swing control allows adjustment of heel rise/extension bias ensuring the limb is in the right place at the right time. Optimising ground clearance whilst reducing the risk of tripping
 - 6 levels of stance phase stability control are adjusted via a 3mm allen key
 - Extension bias adjuster enables more sensitive adjustments for better customization
- Lightweight (580g) requires less energy to maintain mobility
- Compact (60mm protrusion when knee flexed) •
- Quick and easy to align incorporating a proximal rotating pyramid
- 130° knee flexion angle
- Field serviceable (refer to IFU)

Specifications

Max. User Weight: Activity Level: Component Weight: **Build Height:**

125kg 1&2 580g (1lb 5ozs) 127mm

Suitable for outdoor use

Part Number

BMK2

Accessories

Extension Stop Kit Stabilizing Mechanism Kit Extension Buffer Blatchford large limb bag Blatchford small limb bag

Proximal Attachment

Rotating Male Pyramid

Distal Attachment

30mm Diameter Tube Clamp

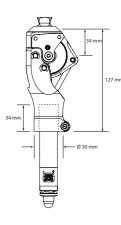
Recommended Foot

AvalonK2 or Navigator

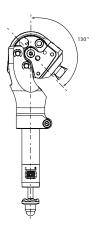
- + AK30M1 Tube clamp adaptor pyramid female 30mm
- + 903220/500 Aluminium pylon 30mm/500mm

BMK2



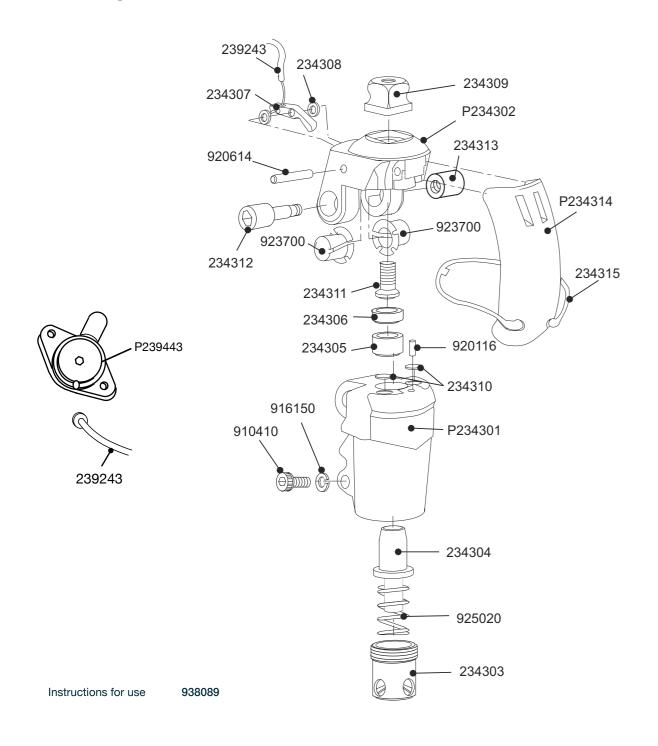








Compact SAKL Schematics



Compact and lightweight knee, ideal for low activity users.

Features

- Slim, low profile knee
- 140° knee flexion
- Locks automatically on extension
- Thigh release

Specifications

Max. User Weight:	125kg
Activity Level:	1-2
Component Weight:	325g
Build Height:	See diagram
Control Unit:	SAKL



Part Number P239143

1 200140

Accessories

Thigh Release Kit (release lever only) Thigh Release Cable SAKL & MK Cable Kit P239443 239243 SAKLCKit

Adapters

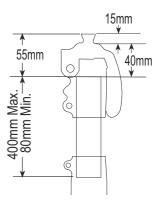
P409049



Compact SAKL

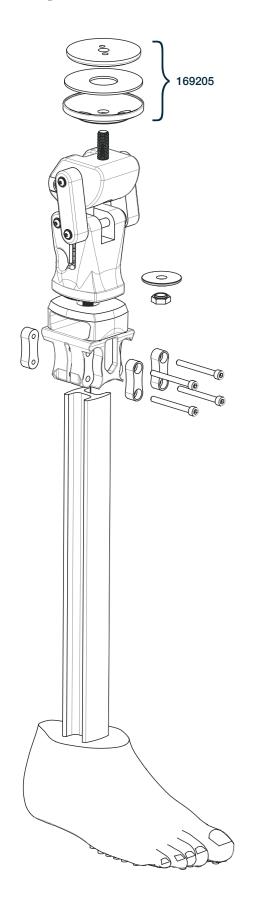


Side view shown





Aqualimb^{TF} Schematics



Instructions for use Alignment Kit Blatchford large limb bag Blatchford small limb bag 938321 169205 936267 936268 A waterproof prosthesis designed for use in the shower and wet environments.

Features

- Machined polycentric linkage designed knee
 to improve security
- Manual lock option to increase stability
- Rapid assembly
- Anti-slip tread pattern on sole

Specifications

100kg
1-2
22cm-27cm
2.0kg
400-585mm
5mm



Order Example

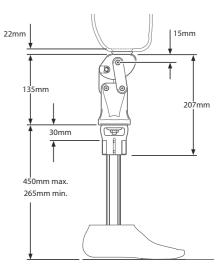
Product Code	Size	Side		
AQTF	25	L		
Foot example: AqualimbTF, size 25 left.				

30


TF Knees











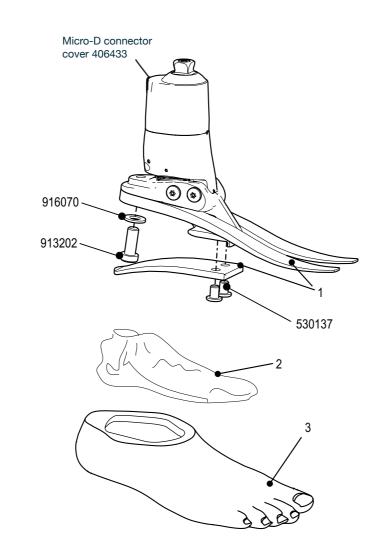


Elan Schematics

1 Spring Kits:			
Foot Size	Foot Size	Foot Size	Foot Size
22-24	25-26	27-28	29-30
Set 1 - 539801S	Set 1 - 539810S	Set 1 - 539819S	Set 1 - 539828S
Set 2 - 539802S	Set 2 - 539811S	Set 2 - 539820S	Set 2 - 539829S
Set 3 - 539803S	Set 3 - 539812S	Set 3 - 539821S	Set 3 - 539830S
Set 4 - 539804S	Set 4 - 539813S	Set 4 - 539822S	Set 4 - 539831S
Set 5 - 539805S	Set 5 - 539814S	Set 5 - 539823S	Set 5 - 539832S
Set 6 - 539806S	Set 6 - 539815S	Set 6 - 539824S	Set 6 - 539833S
Set 7 - 539807S	Set 7 - 539816S	Set 7 - 539825S	Set 7 - 539834S
Set 8 - 539808S	Set 8 - 539817S	Set 8 - 539826S	Set 8 - 539835S
2 Glide Sock:			
Size 22-26	531011		
Size 27-30	532811		
3 Foot Shells:*			
Foot size Left/Rig	ht Narrow	Wide	
22L	539038S	-	
22R	539039S	-	
23L	539040S	-	
23R	539041S	-	
24L	539042S	-	
24R	539043S	-	
25L	539044SN	539044SW	
25R	539045SN	539045SW	
26L	539046SN	539046SW	
26R 27L	539047SN 539048SN	539047SW 539048SW	
27L 27R	5390485N	5390485W	
28L	539050SN	539050SW	
28R	539051SN	539051SW	
29L	-	539052S	
29R	-	539053S	
30L	-	539054S	
30R	-	539055S	
*For dark tone add	suffix D		

*For dark tone add suffix D

Bluetooth [®] dongle Clinician's manual	409093 938317S
Elan battery charger kit Includes:	409087E
Battery charger	950215
Battery charger adapter (UK)	950103
Battery charger adapter (USA)	950104
Battery charger adapter (EURO)	950105
Charger adapter cable	409091
Elan comms kit Includes:	406431E
External USB Bluetooth® adapter	950129
Comms cable (USB to TTL)	950928
Comms cable adapter	409078
Interface cable (micro D to comms cable adapter) Elan software USB fob	409084 406413E



Microprocessor-controlled hydraulic ankle/ foot for terrain response and speed control.

Features

- Microprocessor controlled self-aligning plantar flexion and dorsiflexion
- Standing support mode increases resistance when stationary to help improve balance, stability, reduce effort and encourage a more natural posture
- Variable response to speed changes
- Increased plantar flexion resistance allows for more energy storage and return when walking quickly or up slopes
- Ankle remains dorsiflexed during swing phase to increase toe clearance and reduce risk of trips and falls
- Batteries contained within ankle
- Increased dorsiflexion resistance provides a • brake when walking down slopes for improved safety and stability
- Sandal Toe Foot Shell
- Foot Shell and Glide Sock included.

Specifications

Max. User Weight:	125kg*
Activity Level:	(2), 3, (4**)
Size Range:	22cm-30cm
Component Weight:	920g [†]
Build Height:	170mm sizes 22-26
	175mm sizes 27-30
Heel Height:	10mm


Suitable for outdoor use

Order Example

Product Code	Size	Side	Width*	Spring Set	Sandal Toe
ELAN	25	L	Ν	3	S

*Narrow (N) and Wide (W) available for sizes 25-28 only. $^{\Box}$ For dark tone add suffix D. Example: foot size 25, left, narrow, spring rating 3, sandal toe.

Activity Level 2 and 4** users who would benefit from this foot will require softer or stiffer springs as appropriate for the individual. Refer to Instructions for Use for further information. Spring set recommendations are for trans-tibial users. For trans-femoral we suggest selecting a spring set one level lower.



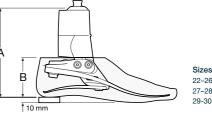
**Maximum user weight 100 kg and always use one higher spring rate category than shown in Spring selection table. [†]Component weight shown is for a size 26cm without foot shell

Build part numbers are for assembly guidance only and may not be for sale separately.





Build Height



izes	Α	в
2-26	170 mm	65 mm
7–28	175 mm	70 mm
9-30	17511111	75 mm

Accessories

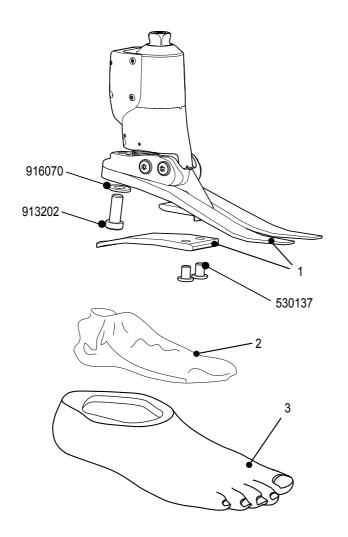
Alignment Wedge Spare Battery Charger Kit Programming Tablet



Elan^{ic} Schematics

1 Spring Kits: Foot Size 22-24 Set 1 - 539801S Set 2 - 539802S Set 3 - 539803S Set 4 - 539804S Set 5 - 539805S Set 6 - 539806S Set 7 - 539807S Set 8 - 539808S	Foot Size 25-26 Set 1 - 539810S Set 2 - 539811S Set 3 - 539812S Set 4 - 539813S Set 5 - 539814S Set 6 - 539815S Set 7 - 539816S Set 8 - 539817S	Foot Size 27-28 Set 1 - 539819S Set 2 - 539820S Set 3 - 539821S Set 4 - 539822S Set 5 - 539823S Set 6 - 539824S Set 7 - 539825S Set 8 - 539826S	Foot Size 29-30 Set 1 - 539828S Set 2 - 539829S Set 3 - 539830S Set 4 - 539831S Set 5 - 539832S Set 6 - 539833S Set 7 - 539834S Set 8 - 539835S
2 Glide Sock:			
Size 22-26 Size 27-30	531011 532811		
3 Foot Shells:* Foot size Left/Rig 22L 22R 23L 23R 24L 24R 25L 25R 26L 25R 26L 26R 27L 27R 28L 28R 29L 29R 30L 30R *For dark tone add s	539038S 539040S 539040S 539041S 539042S 539042S 539044SN 539045SN 539046SN 539046SN 539047SN 539048SN 539049SN 539050SN 539051SN - -	Wide - - - - - 539044SW 539045SW 539045SW 539046SW 539046SW 539046SW 539048SW 539048SW 539054SW 539051SW 539052S 539055S	

50186 50129
09087IC





Waterproof microprocessor controlled hydraulic ankle/foot for terrain response and speed control.

Features

- Integrated Bluetooth[®]
- Clinician Programming App •
- Microprocessor controlled plantar flexion and dorsiflexion
- Standing support mode increases resistance when stationary to help improve balance, stability, reduce effort and encourage a more natural posture
- Variable response to speed changes
- Increased plantar flexion resistance allows for more energy storage and return when walking quickly or up slopes
- Ankle dorsiflexion during the swing phase increases • toe clearance and reduces the risk of trips and falls
- · Increased dorsiflexion resistance provides a brake when walking down slopes for improved safety and stability
- Waterproof IP67 •
- Induction charging
- Sandal Toe Foot Shell

Foot Shell and Glide Sock included.

Specifications

Max. User Weight:	125kg*
Activity Level:	(2), 3, (4**)
Size Range:	22cm-30cm
Component Weight:	1kg [†]
Build Height:	172mm sizes 22-26 177mm sizes 27-30
Heel Height:	10mm
Waterproof:	Rated to IP67

Suitable for submersion

Order Example

Product Code	Size	Side	Width*	Spring Set	Sandal Toe
ELANIC	25	L	Ν	3	S

*Narrow (N) and Wide (W) available for sizes 25-28 only. $^{\square}$ For dark tone add suffix D.

Example: foot size 25, left, narrow, spring rating 3, sandal toe.

Activity Level 2 and 4 ^{**} users who would benefit from this foot will require softer or stiffer springs as appropriate for the individual. Refer to Instructions for Use for further information.	Activity
Spring set recommendations are for trans-tibial users. For trans-femoral we suggest selecting a spring set one level lower.	3

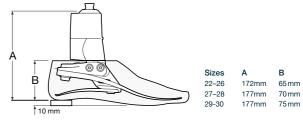


**Maximum user weight 100 kg and always use one higher spring rate category than shown in Spring selection table. [†]Component weight shown is for a size 26cm without foot shell





Build Height



Accessories


Alignment Wedge

Inductive Battery Charger Kit Programming Tablet



B

75 mm



Echelon^{VAC} Schematics

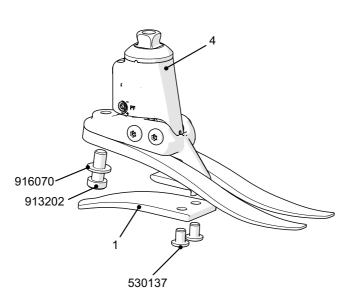
1 Spring Kits: Foot Size 22-24 Set 1 - 539801S Set 2 - 539802S Set 3 - 539803S Set 4 - 539804S Set 5 - 539805S Set 6 - 539806S Set 7 - 539807S Set 8 - 539808S	Foot Size 25-26 Set 1 - 539810S Set 2 - 539811S Set 3 - 539812S Set 4 - 539813S Set 5 - 539814S Set 6 - 539815S Set 7 - 539816S Set 8 - 539817S	Foot Size 27-28 Set 1 - 539819S Set 2 - 539820S Set 3 - 539821S Set 4 - 539822S Set 5 - 539823S Set 6 - 539824S Set 7 - 539825S Set 8 - 539826S	Set 2 - 539829S Set 3 - 539830S Set 4 - 539831S Set 5 - 539832S Set 6 - 539833S Set 7 - 539834S
2 Glide Sock:			
Size 22-26	531011		
Size 27-30	532811		
3 Foot Shells:* Foot size Left/Rig 22L 23R 23L 24L 24R 25L 25R 26L 26R 27L 28L 28R 28R 28R 28R 29L 29R 30L 30R	ht Narrow 539038S 539039S 539040S 539041S 539042S 539042S 539043S 539045SN 539045SN 539046SN 539046SN 539047SN 539045SN 539050SN 539051SN - - -	Wide - - - - - 539044SW 539045SW 539045SW 539046SW 539047SW 539047SW 539047SW 539047SW 539050SW 539051S 539052S 539054S 539055S	

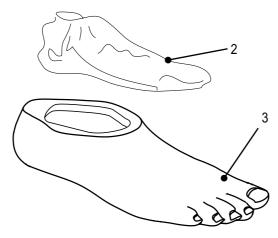
*For dark tone add suffix D

4 Carrier Assembly

Size	
Small: 22–24	409263VAC
Medium: 25–26	409363VAC
Large: 27–30	409463VAC

938367S Instructions for use





Hydraulic ankle technology paired with an elevated vacuum system for a secure and comfortable socket connection.

Features

- Biomimetic Hydraulic Technology with integrated elevated vacuum
- · Walking motion generates a natural vacuum
- No power required, quiet gentle operation
- Lightweight, compact design
- Low build height
- E-carbon springs for efficient energy return
- Split toe design for ground compliance on uneven terrain
- Sandal Toe Foot Shell
- Foot Shell and Glide Sock included.

Specifications

Max. User Weight:
Activity Level:
Size Range:
Component Weight:
Maximum Vacuum:
Build Height:

125kg (2), 3, (4*) 22-30cm 700g[†] 17" Hg 121mm sizes 22-24 126mm sizes 25-26 131mm sizes 27-30 10mm

Heel Height:

Suitable for outdoor use

Order Example

Product Code	Size	Side	Width*	Spring Set	Sandal Toe
EVAC	25	L	N	3	S

*Narrow (N) and Wide (W) available for sizes 25-28 only. $^{\square}$ For dark tone add suffix D. Example: foot size 25, left, narrow, spring rating 3, sandal toe.

Accessories

Valves recommended for use with EchelonVAC can be found on page 124.

Alignment Wedge	940093	
DF/PF Adjuster Key	940236	
Socket Connection Kit	409663	
Check Valve Service Kit	409863	

Activity Level 2 and 4* users who would benefit from this foot will require softer or stiffer springs as appropriate for the individual. Refer to Instructions for Use for further information. Spring set recommendations are for trans-tibial users. For

Use 44-5 100-1 3

trans-femoral we suggest selecting a spring set one level lower.

*Maximum user weight 100 kg and always use one higher spring rate category than shown in Spring selection table. [†]Component weight shown is for a size 26cm without foot shell.

Build part numbers are for assembly guidance only and may not be for sale separately.

Echelon^{VAC}



Build Height



10 mm

Size	Α	Size	в
22–24	121 mm	22-26	65 mm
25–26	126 mm	27–28	70 mm
27–30	131 mm	29–30	75 mm

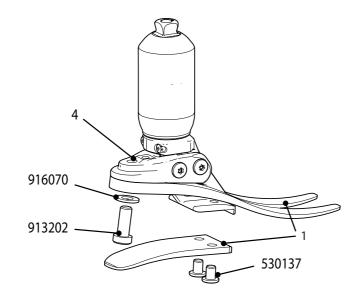
								4	\square
er V	Veight							3	2)
52 115	53-59 116-130	60-68 131-150				101-116 221-255		0	
	2	3	4	5	6	7	8	Spring set	

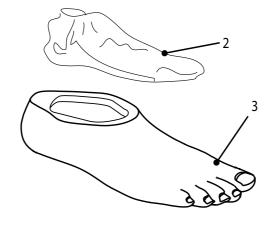
Echelon^{VT} Schematics

1 Spring Kits: Foot Size 22-24 Set 1 - 539801S Set 2 - 539802S Set 3 - 539803S Set 4 - 539804S Set 5 - 539805S Set 6 - 539806S Set 7 - 539807S Set 8 - 539808S	Foot Size 25-26 Set 1 - 539810S Set 2 - 539811S Set 3 - 539812S Set 4 - 539813S Set 5 - 539814S Set 6 - 539815S Set 7 - 539816S Set 8 - 539817S		Foot Size 27-28 Set 1 - 539819S Set 2 - 539820S Set 3 - 539821S Set 4 - 539822S Set 5 - 539823S Set 6 - 539824S Set 7 - 539825S Set 8 - 539826S	Foot Size 29-30 Set 1 - 539828S Set 2 - 539829S Set 3 - 539830S Set 4 - 539831S Set 5 - 539832S Set 6 - 539833S Set 7 - 539834S Set 8 - 539835S
2 Glide Sock:				
Size 22-26 Size 27-30		1011 2811		
3 Foot Shells:*		News	\A/:-I-	
Foot size Left/Rig	nt	Narrow	Wide	
22L 22R		539038S 539039S	-	
22h 23L		5390395 539040S	-	
23R		539041S	-	
24L		539042S	-	
24R		539043S	-	
25L		539044SN	539044SW	
25R		539045SN	539045SW	
26L		539046SN	539046SW	
26R		539047SN	539047SW	
27L 27R		539048SN 539049SN	539048SW 539049SW	
28L		539050SN	539050SW	
28R		539051SN	539051SW	
29L		-	539052S	
29R		-	539053S	
30L		-	539054S	
30R		-	539055S	
*For dark tone add s	uffix	D		

4 Carrier assembly

Size	Rate			
	1	2	3	4
Small: 22, 23 & 24	539062	539063	539064	539065
Medium: 25 & 26	539066	539067	539068	539069
Large: 27 to 30	539070	539071	539072	539073
Instructions for use		938315S		





Biomimetic hydraulic ankle/foot with shock absorber, rotation and split toe for terrain conformance.

Features

- Hydraulic control of dorsiflexion and plantar flexion
- · Dorsi-flexed toe for swing phase
- Rotation and vertical shock absorption
- Tripod action for conformance and vertical compliance
- Smooth hydraulic and spring action
- Slimline foot design
- Responsive e-carbon foot springs
- Sandal Toe Foot Shell

Foot Shell and Glide Sock included.

Specifications

Max. Amputee weight:	1
Activity Level:	(
Size Range:	2
Component Weight:	8
Build Height:	1
	1

125kg (2), 3, (4*) 22cm-30cm 855g[†] 168mm sizes 22-24 173mm sizes 25-26 178mm sizes 27-30 10mm

Heel Height:

Suitable for outdoor use

Order Example

Product Code	Size	Side			Axial Spring	Sandal Toe
ECVT	25	L	N	5	3	S

*Narrow (N) and Wide (W) available for sizes 25-28 only. $^{\square}$

For dark tone add suffix D.

Example: foot size 25, left, narrow, spring rating 5, axial spring 3, sandal toe

Accessories

Foot Shell Cover

Alignment Wedge



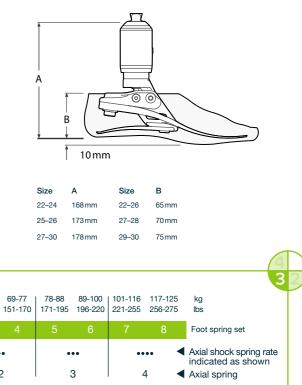
Activity Level 2 and 4* users who would benefit from this foot will require softer or stiffer springs as appropriate for the individual. Spring set recommendations are for trans-tibial users. For trans-femoral we suggest selecting a spring set one level lower.



*Maximum user weight 100 kg and always use one higher spring rate category than shown in Spring selection table. *Component weight shown is for a size 26cm without foot shell.

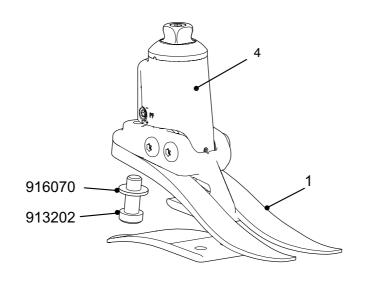
Echelon^{VT}



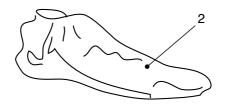


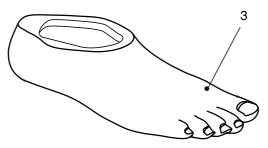
Echelon

1 Spring Kits Foot Size 22-24 Set 1 - 539801S Set 2 - 539802S Set 3 - 539803S Set 4 - 539804S Set 5 - 539805S Set 6 - 539805S Set 7 - 539807S Set 8 - 539808S	Foot size 25-26 Set 1 - 539810S Set 2 - 539811S Set 3 - 539812S Set 4 - 539813S Set 5 - 539814S Set 6 - 539815S Set 7 - 539816S Set 8 - 539817S	Foot size 27-28 Set 1 - 539819S Set 2 - 539820S Set 3 - 539821S Set 4 - 539822S Set 5 - 539823S Set 6 - 539824S Set 7 - 539825S Set 8 - 539826S	Foot size 29-30 Set 1 - 539828S Set 2 - 539829S Set 3 - 539830S Set 4 - 539831S Set 5 - 539832S Set 6 - 539833S Set 7 - 539834S Set 8 - 539835S
2 Glide Sock:			
Size 22-26	531011		
Size 27-30	532811		
3 Foot Shells:* Foot size Left/Rig 22L 22R 23L 23R 24L 24R 25L 25R 26L 25R 26L 26R 27L 27R 28L 28R 29L 29R 30L 30R *For dark tone add s	539038S 539039S 539040S 539041S 539042S 539042S 539044SN 539045SN 539045SN 539046SN 539046SN 539049SN 539049SN 539050SN 539051SN - -	Wide - - - - - - - - - - - - -	
4 Carrier Asseml Small 22-24 Medium 25-26	bly:	409263 409363	









Biomimetic hydraulic ankle control and split toe for stability on uneven or sloping terrain.

Features

- Independent hydraulic control of plantar and dorsiflexion
- · Biomimetic design simulates natural ankle motion
- Toe up for swing through clearance
- Natural toe position for sitting
- e-carbon heel and toe springs
- Elegant and compact for cosmetic finish •
- Sandal Toe Foot Shell
- Foot Shell and Glide Sock included.

Specifications

125kg (2), 3, (4*) 22cm-30cm 688g [†] 115mm sizes 22-24 120mm sizes 25-26 125mm sizes 27-30
10mm

Suitable for submersion

Order Example

Product Code	Size	Side	Width*	Spring Set	Sandal Toe
EC	25	L	N	3	S

*Narrow (N) and Wide (W) available for sizes 25-28 only.[□] For dark tone add suffix D. Example: foot size 25, left, narrow, spring rating 3, sandal toe.

Accessories

Alignment Wedge



Activity Level 2 and 4* users who would benefit from this foot will require softer or stiffer springs as appropriate for the individual. Refer to Instructions for Use for further information. Spring set recommendations are for trans-tibial users. For trans-femoral we suggest selecting a spring set one level lower.

User Weight

ξ

Act

3

409463

938280S

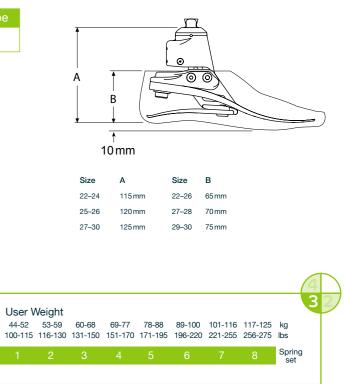
Large 27-30

Instructions for use

*Maximum user weight 100kg and always use one higher spring rate category than shown in the Spring Set Selection table. [†]Component weight shown is for a size 26cm without foot shell.

Echelon






Echelon^{ER} Schematics

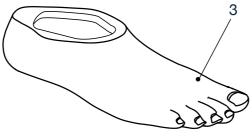
1 Spring Kits: Foot Size 22-24 Set 1 - 539801S Set 2 - 539802S Set 3 - 539803S Set 4 - 539804S Set 5 - 539805S Set 6 - 539806S Set 7 - 539807S Set 8 - 539808S	Foot Size 25-26 Set 1 - 539810S Set 2 - 539811S Set 3 - 539812S Set 4 - 539813S Set 5 - 539814S Set 6 - 539815S Set 7 - 539816S Set 8 - 539817S	Foot Size 27-28 Set 1 - 539819S Set 2 - 539820S Set 3 - 539821S Set 4 - 539822S Set 5 - 539823S Set 6 - 539824S Set 7 - 539825S Set 8 - 539826S	Foot Size 29-30 Set 1 - 539828S Set 2 - 539829S Set 3 - 539830S Set 4 - 539831S Set 5 - 539832S Set 6 - 539833S Set 7 - 539834S Set 8 - 539835S
2 Glide Sock:			
Size 22-26	531011		
Size 27-30	532811		
3 Foot Shells:*	002011		
Foot size Left/Rig	ght Narrow	Wide	
22L	539038S	-	
22R	539039S	-	
23L	539040S	-	
23R	539041S	-	
24L	539042S	-	
24R	539043S	-	
25L 25R	539044SN 539045SN	539044SW 539045SW	
26L	539046SN	539046SW	
26R	539047SN	539047SW	
27L	539048SN	539048SW	
27R	539049SN	539049SW	
28L	539050SN	539050SW	
28R	539051SN	539051SW	
29L 29R	-	539052S 539053S	
30L	-	539054S	
30R	-	539055S	
*For dark tone add s	suffix D		
4 Carrier Assem	bly		
Small 22-24		409263ER	
Medium 25-26		409363ER	

409463ER

938449

<u>A</u>
4
©
e
916070
913202
530137 — J





Biomimetic hydraulic ankle with an extended range of ankle movement for increased stability on uneven and sloping terrain.

Features

- Unique and proven Echelon Technology
- Increased range of movement 25° compared to Echelon's 9°
- · Improved flexibility of footwear choice and the option of barefoot walking
- More natural and comfortable sitting position
- Robust and waterproof design
- Easier and more stable standing and sitting •
- Specially designed pyramid interface to allow • water to escape from within the tube
- Sandal Toe Foot Shell
- Foot Shell and Glide Sock included.

Specifications

Max. User Weight:	125kg*
Activity Level:	(2), 3, (4**)
Size Range:	22cm-30cm
Component Weight:	770g [†]
Build Height:	142mm sizes 22-24
	147mm sizes 25-26
	152mm sizes 27-30
Heel Height:	10mm

Suitable for submersion

Order Example

Product Code	Size	Side	Width*	Spring Set	Sandal Toe
ECER	25	L	Ν	3	S

*Narrow (N) and Wide (W) available for sizes 25-28 only. $^{\Box}$ For dark tone add suffix D. Example: foot size 25, left, narrow, spring rating 3, sandal toe.

Activity Level 2 and 4 ^{**} users who would benefit from this foot will require softer or stiffer springs as appropriate for the individual. Refer to Instructions for Use for further information.
Spring set recommendations are for trans-tibial users. For trans-femoral we suggest selecting a spring set one level lower.

[†]Component weight shown is for a size 26cm without foot shell



3

Build part numbers are for assembly guidance only and may not be for sale separately.

Large 27-30

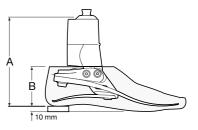
EchelonER Instructions for Use



Echelon^{ER}



Build Height




Size	А	Size	в
22–24	142 mm	22–26	65 mm
25–26	147 mm	27–28	70 mm
27–30	152 mm	29–30	75 mm

Accessories

Instructions for Use User Guide Alignment Wedge DF/PF Adjuster Key

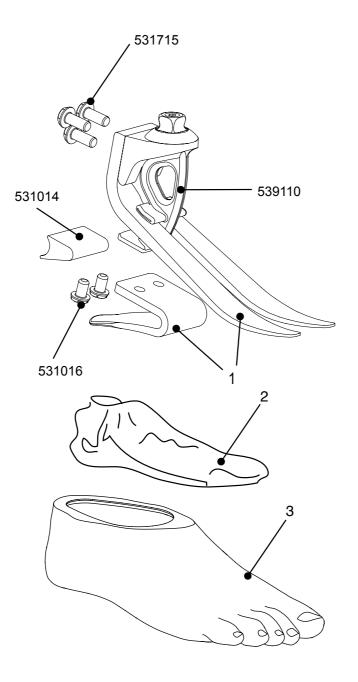




Elite² Schematics

1 Spring Kits Foot Size 22-24 Set 1 - 539701S Set 2 - 539702S Set 3 - 539703S Set 4 - 539704S Set 5 - 539705S Set 6 - 539706S Set 7 - 539707S Set 8 - 539708S Set 9	Foot Size 25-26 Set 1 - 539710S Set 2 - 539711S Set 3 - 539712S Set 4 - 539713S Set 5 - 539714S Set 6 - 539714S Set 7 - 539716S Set 8 - 539717S Set 9 - 539718S	Foot Size 27-28 Set 1 - 539719S Set 2 - 539720S Set 3 - 539721S Set 4 - 539722S Set 5 - 539723S Set 6 - 539724S Set 7 - 539725S Set 8 - 539726S Set 9 - 539727S	Foot Size 29-30 Set 1 - Special Set 2 - Order only Set 3 - 539730S Set 4 - 539731S Set 5 - 539732S Set 6 - 539733S Set 7 - 539734S Set 8 - 539736S Set 9 - 539736S
2 Glide Sock Size 22-26 Size 27-30	531011 532811		
3 Foot Shells:* Foot size Left/Rig 22L 22R 23L 23R 24L 24R 25L 25R 26L 26R 27L 27R 28L 28R 29L 29R 30L 30R *For dark tone add s	539038S 539040S 539040S 539041S 539042S 539042S 539044SN 539045SN 539046SN 539046SN 539047SN 539048SN 539049SN 539050SN 539051SN - -	Wide - - - - - 539044SW 539045SW 539045SW 539046SW 539048SW 539048SW 539048SW 539049SW 539050SW 539051SW 539052S 539054S 539055S	

Instructions for use 938223S



Lightweight activity foot for efficient energy return.

Features

- Enhanced e-carbon foot springs
- Ground compliance from Tripod System[™]
- Split toe
- Lightweight design
- · Variable spring stiffness heel wedge
- Low build height and easy to finish
- Sandal Toe Foot shell
- Foot Shell and Glide Sock included.

Specifications

Max. User Weight:	166kg
Activity Level:	(2), 3, 4
Size Range:	22cm-30cm
Component Weight:	420g [†]
Build Height:	130mm
Heel Height:	10mm



Order Example

Product Code	Size	Side	Width*	Spring Set	Sandal Toe
EL	25	L	Ν	5	S

*Narrow (N) and Wide (W) available for sizes 25-28 only. $^{\square}$ For dark tone add suffix D. Foot example: Elite2, size 25, left, narrow, spring rating 5, sandal toe.

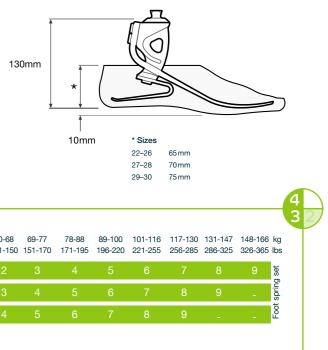
Low Mod	Daily walking and occasional sports such as golf and hiking Aggressive walking, frequent or daily	Impact	tivit	User V 44-52 100-115	Veight 53-59 116-130	60- 131-
Widd	sports such as jogging	Low	3	1	1	2
High Daily activities such as distance running, climbing, lifting and carrying		Moc	4	1	2	3
	heavy objects for vocational purposes	High	n 4	2	3	4
trans-	g set recommendations are for tibial users. For trans-femoral use we est selecting a spring set one level lower.					

.0W 3		1	2
/lod 4	1	2	3
ligh 4	2	3	4

46







Elite^{VT} Schematics

1 Spring Kits			
Foot Size	Foot Size	Foot Size	Foot Size
22-24	25-26	27-28	29-30
Set 1 - 539701S	Set 1 - 539710S	Set 1 - 539719S	Set 1 - Special
Set 2 - 539702S	Set 2 - 539711S	Set 2 - 539720S	Set 2 - Order only
Set 3 - 539703S	Set 3 - 539712S	Set 3 - 539721S	Set 3 - 539730S
Set 4 - 539704S	Set 4 - 539713S	Set 4 - 539722S	Set 4 - 539731S
Set 5 - 539705S	Set 5 - 539714S	Set 5 - 539723S	Set 5 - 539732S
Set 6 - 539706S	Set 6 - 539715S	Set 6 - 539724S	Set 6 - 539733S
Set 7 - 539707S	Set 7 - 539716S	Set 7 - 539725S	Set 7 - 539734S
Set 8 - 539708S	Set 8 - 539717S	Set 8 - 539726S	Set 8 - 539735S
Set 9	Set 9 - 539718S	Set 9 - 539727S	Set 9 - 539736S

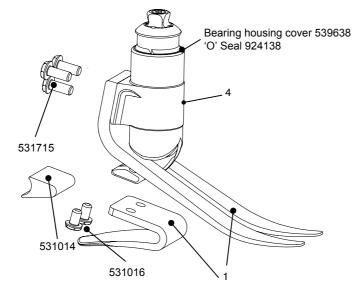
2 Glide Sock Size 22-26 531011 Size 27-30 532811

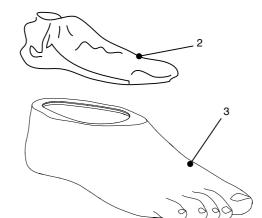
3 Foot Shells:*

Foot size Left/RightN	Wide	
22L	539038S	-
22R	539039S	-
23L	539040S	-
23R	539041S	-
24L	539042S	-
24R	539043S	-
25L	539044SN	539044SW
25R	539045SN	539045SW
26L	539046SN	539046SW
26R	539047SN	539047SW
27L	539048SN	539048SW
27R	539049SN	539049SW
28L	539050SN	539050SW
28R	539051SN	539051SW
29L	-	539052S
29R	-	539053S
30L	-	539054S
30R	-	539055S
*For dark tone add suffix		

4 Carrier assembly	Axial Shock Springs (not shown)
Rate 1 - 539138	Rate 1 - 539058
Rate 2 - 539238	Rate 2 - 539059
Rate 3 - 539338	Rate 3 - 539060
Rate 4 - 539438	Rate 4 - 539061

938289S Instructions for use





Active foot with integral shock absorption, rotation and flexibility.

Features

- Precision titanium spring for vertical compression and axial rotation
- Progressive response to axial loading
- Controlled and efficient energy return •
- Independent e-carbon foot springs
- · Variable spring stiffness heel wedge
- Compact, low maintenance and cosmetic ٠
- Sandal Toe Foot shell

Foot Shell and Glide Sock included.

Specifications

Max. User Weight:	10
Activity Level:	3-
Max. Rotation:	+/
Size Range:	22
Component Weight:	7
Build Height:	17
Heel Height:	1(

66kg -4 -/-15deg 2cm-30cm ′50g† 170mm 10mm

Suitable for outdoor use

Order Example

Product Code	Size	Side	Width*	Spring Set	Shock Spring	
EVT	25	L	Ν	7	3	S

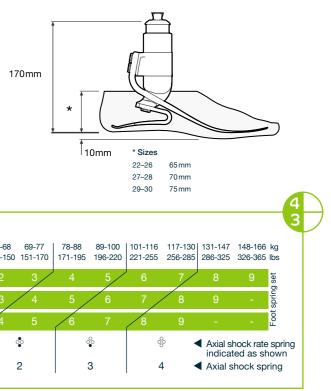
*Narrow (N) and Wide (W) available for sizes 25-28 only.[□] For dark tone add suffix D. Foot example: EliteVT, size 25, left, narrow, spring set 7, shock spring 3, sandal toe.

Low	Daily walking and occasional sports such as golf and hiking Aggressive walking, frequent or daily	Impact	tivit	User V 44-52 100-115	Veight 53-59 116-130	60-6 131-1
	sports such as jogging	Low	3	1	1	2
High	Daily activities such as distance running, climbing, lifting and carrying	Mod	4	1	2	3
	heavy objects for vocational purposes	High	4	2	3	4
Spring set recommendations are for trans-tibial users. For trans-femoral use we				•	•	
suggest selecting a spring set one level lower.					1	

Build part numbers are for assembly guidance only and may not be for sale separately.







Epirus Schematics

1 Spring Kits			
Foot Size	Foot Size	Foot Size	Foot Size
22-24	25-26	27-28	29-30
Set 1 - 539801S	Set 1 - 539810S	Set 1 - 539819S	Set 1 - 539828S
Set 2 - 539802S	Set 2 -539811S	Set 2 -539820S	Set 2 -539829S
Set 3 - 539803S	Set 3 - 539812S	Set 3 - 539821S	Set 3 - 539830S
Set 4 - 539804S	Set 4 - 539813S	Set 4 - 539822S	Set 4 - 539831S
Set 5 - 539805S	Set 5 - 539814S	Set 5 - 539823S	Set 5 - 539832S
Set 6 - 539806S	Set 6 - 539815S	Set 6 - 539824S	Set 6 - 539833S
Set 7 - 539807S	Set 7 - 539816S	Set 7 - 539825S	Set 7 - 539834S
Set 8 - 539808S	Set 8 - 539817S	Set 8 - 539826S	Set 8 - 539835S

531011

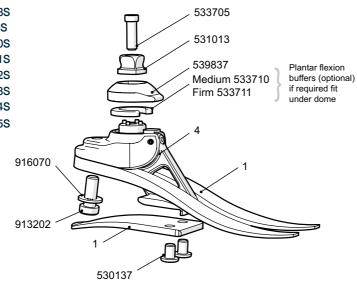
532811

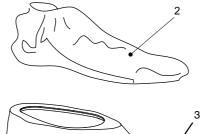
2 Glide Sock Sizes 22 to 26 Sizes 27 to 30

3 Foot Shells:*		
Foot size Left/Right	Narrow	Wide
22L	539038S	-
22R	539039S	-
23L	539040S	-
23R	539041S	-
24L	539042S	-
24R	539043S	-
25L	539044SN	539044SW
25R	539045SN	539045SW
26L	539046SN	539046SW
26R	539047SN	539047SW
27L	539048SN	539048SW
27R	539049SN	539049SW
28L	539050SN	539050SW
28R	539051SN	539051SW
29L	-	539052S
29R	-	539053S
30L	-	539054S
30R	-	539055S
*Ear dark topo add auffix D		

*For dark tone add suffix D

4 Carrier Assembly	
Small 22-24	539437
Medium 25-26	539537
Large 27-30	539637
Instructions for use	938276S





Low profile foot with ankle joint and split toe.

Features

- · Multi-axial ankle motion with tripod stability
- Independent e-carbon foot springs
- Choice of PF stiffness •
- Ground compliance and energy efficient response •
- Sandal Toe Foot Shell

Foot Shell and Glide Sock included.

Specifications

Max. User Weight:	125kg
Activity Level:	(2), 3, (4*)
Size Range:	22cm-30cm
Component Weight:	400g [†]
Build Height:	85mm
Heel Height:	10mm



Order Example

Product Code	Size	Side	Width*	Spring Set	Sandal Toe
EP	25	L	Ν	3	S

*Narrow (N) and Wide (W) available for sizes 25-28 only.[□] For dark tone add suffix D. Example: foot size 25, left, narrow, spring rating 3, sandal toe.

Activity Level 2 and 4* users who would benefit from this foot will require softer or stiffer springs as appropriate for the individual. Refer to Instructions for Use for further information. Spring set recommendations are for trans-tibial users. For trans-femoral we suggest selecting a spring set one level lower.

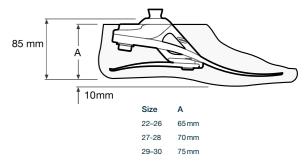



Activitv

3









Esprit Schematics

1 Spring Kits Foot Size 22-24	Foot Size 25-26	Foot Size 27-28	Foot Size 29-30
Set 1 - 539801S	Set 1 - 539810S	Set 1 - 539819S	Set 1 - 539828S
Set 2 - 539802S	Set 2 -539811S	Set 2 -539820S	Set 2 -539829S
Set 3 - 539803S	Set 3 - 539812S	Set 3 - 539821S	Set 3 - 539830S
Set 4 - 539804S	Set 4 - 539813S	Set 4 - 539822S	Set 4 - 539831S
Set 5 - 539805S	Set 5 - 539814S	Set 5 - 539823S	Set 5 - 539832S
Set 6 - 539806S	Set 6 - 539815S	Set 6 - 539824S	Set 6 - 539833S
Set 7 - 539807S	Set 7 - 539816S	Set 7 - 539825S	Set 7 - 539834S
Set 8 - 539808S	Set 8 - 539817S	Set 8 - 539826S	Set 8 - 539835S
2 Glide Sock			

531011

532811

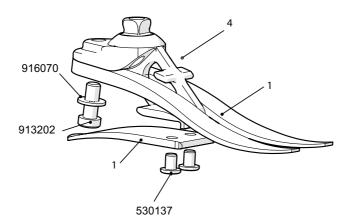
Sizes 22 to 26 Sizes 27 to 30

3 Foot Shells:*		
Foot size Left/Right	Narrow	Wide
22L	539038S	-
22R	539039S	-
23L	539040S	-
23R	539041S	-
24L	539042S	-
24R	539043S	-
25L	539044SN	539044SW
25R	539045SN	539045SW
26L	539046SN	539046SW
26R	539047SN	539047SW
27L	539048SN	539048SW
27R	539049SN	539049SW
28L	539050SN	539050SW
28R	539051SN	539051SW
29L	-	539052S
29R	-	539053S
30L	-	539054S
30R	-	539055S

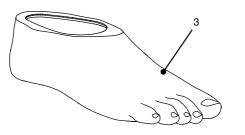
*For dark tone add suffix D

4 Carrier Assembly	
Small 22-24	539201
Medium 25-26	539210
Large 27-30	539219

938264S Instructions for use







Low profile foot with split toe springs for energy response.

Features

- · Low profile foot with e-carbon springs
- Lightweight and easy to finish
- Tripod design with split toe
- Ideal for longer residual limbs or where • additional components are required
- Sandal Toe Foot Shell

Foot Shell and Glide Sock included.

Specifications

Max. User Weight:	125
Activity Level:	(2),
Size Range:	220
Component Weight:	317
Build Height:	65r
	70r
	75r

25kg 3, (4*) cm-30cm 7a† imm size 22-24 mm size 25-26 imm size 27-30 10mm

Heel Height:

Suitable for submersion

Order Example

Product Code	Size	Side	Width*	Spring Set	Sandal Toe
ESP	25	L	N	3	S

*Narrow (N) and Wide (W) available for sizes 25-28 only. $^\square$ For dark tone add suffix D. Example: foot size 25, left, narrow, spring rating 3, sandal toe.

Activity Level 2 and 4* users who would benefit from this foot will require softer or stiffer springs as appropriate for the individual. Refer to Instructions for Use for further information. Spring set recommendations are for trans-tibial users. For trans-femoral we suggest selecting a spring set one level lower.



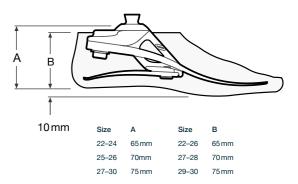
Activity

3

[†]Component weight shown is for a size 26cm without foot shell. *Maximum user weight 100kg and always use one higher spring rate category than shown in the Spring Set Selection table.

Esprit







Elite Blade Schematics

1 Spring Kits			
Foot Size	Foot Size	Foot Size	Foot Size
22-24	25-26	27-28	29-30
Set 1 - 539901S	Set 1 - 539610S	Set 1 - 539619S	Set 1 - Special
Set 2 - 539902S	Set 2 - 539611S	Set 2 - 539620S	Set 2 - Order only
Set 3 - 539903S	Set 3 - 539612S	Set 3 - 539621S	Set 3 - 539630S
Set 4 - 539904S	Set 4 - 539613S	Set 4 - 539622S	Set 4 - 539631S
Set 5 - 539905S	Set 5 - 539614S	Set 5 - 539623S	Set 5 - 539632S
Set 6 - 539906S	Set 6 - 539615S	Set 6 - 539624S	Set 6 - 539633S
Set 7 - 539907S	Set 7 - 539616S	Set 7 - 539625S	Set 7 - 539634S
Set 8	Set 8 - 539617S	Set 8 - 539626S	Set 8 - 539635S
Set 9	Set 9 - 539618S	Set 9 - 539627S	Set 9 - 539636S
2 Glide Sock			
Size 22-26	531011		
Size 27-30	532811		
3 Foot Shells:*			
Foot size Left/Righ		Wide	
22L	539038S	-	
22R 23L	539039S 539040S	-	
23L 23R	5390403 539041S	-	53
24L	539042S	-	
24R	539043S	-	
25L	539044SN	539044SW	
25R	539045SN	539045SW	
26L	539046SN	539046SW	
26R	539047SN		
27L 27R	539048SN 539049SN	539048SW 539049SW	
28L	539050SN	539050SW	
28R	539051SN	539051SW	
29L	-	539052S	
29R	-	539053S	
30L	-	539054S	
30R	-	539055S	
*For dark tone add su	uffix D		

Fitting Clamp:

Elite Blade Cutting Jig 941255

Use also as cutting and drilling guide. Available separately.

Instructions For Use 938295S



Kit: 539601

531715

531014

531016

Co

234717

924161 ('O' ring)

234720

530141

Kit: 539602

æ

910474 x 4

Female

531715 x 2

539101

Flexible and lightweight blade for high energy return.

Features

- · e-carbon foot with independent springs
- Lightweight with dynamic forward progression
- Spring range from low to high impact
- Variable spring stiffness heel wedge
- Male or female sliding & rotating housings
- Sandal Toe Foot shell
- Foot Shell and Glide Sock included.

Specifications

Max. User Weight:	166kg
Activity Level:	3-4
Size Range:	22cm-3
Component Weight:	500g ⁺
Build Height:	200mm
	(min - r

3-4 22cm-30cm 500g[†] 200mm - 365mm (min - max) 10mm

Heel Height:

Suitable for submersion

Order Example

Product Code	Size	Side	Width*	Spring Set	Sandal Toe	+ Top Housing
EB	25	L	N	5	S	539601: Blade top housi TT male - sliding & rotati 539602: Blade top housi TT female - sliding & rota

*Narrow (N) and Wide (W) available for sizes 25-28 only. $\hfill\square$ For dark tone add suffix D. Foot examples: Elite Blade, size 25 left, narrow, spring rating 5, sandal toe.

Accessories



running, climbing, lifting and carrying heavy objects for vocational purposes High 4 Spring set recommendations are for

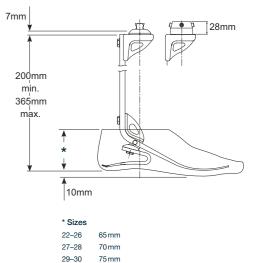
trans-tibial users. For trans-femoral use we suggest selecting a spring set one level lower.

[†]Component weight shown is for a size 26cm without foot shell.



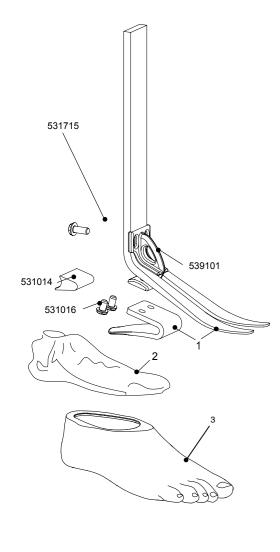
Build Height

sing ating sing otating



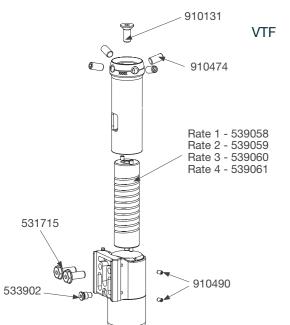
-68 -150	69-77 151-170	78-88 171-195		101-116 221-255				
2	3	4	5	6	7	8	9	g set
3	4	5	6	7	8	9	-	Foot spring set
1	5	6	7	8	9	-	-	Foot

Elite Blade^{VT} Schematics



1 Spring Kits			
Foot Size	Foot Size	Foot Size	Foot Size
22-24	25-26	27-28	29-30
Set 1 - 539901S	Set 1 - 539610S	Set 1 - 539619S	Set 1 - Special
Set 2 - 539902S	Set 2 - 539611S	Set 2 - 539620S	Set 2 - Order only
Set 3 - 539903S	Set 3 - 539612S	Set 3 - 539621S	Set 3 - 539630S
Set 4 - 539904S	Set 4 - 539613S	Set 4 - 539622S	Set 4 - 539631S
Set 5 - 539905S	Set 5 - 539614S	Set 5 - 539623S	Set 5 - 539632S
Set 6 - 539906S	Set 6 - 539615S	Set 6 - 539624S	Set 6 - 539633S
Set 7 - 539907S	Set 7 - 539616S	Set 7 - 539625S	Set 7 - 539634S
Set 8	Set 8 - 539617S	Set 8 - 539626S	Set 8 - 539635S
Set 9	Set 9 - 539618S	Set 9 - 539627S	Set 9 - 539636S
2 Glide Sock			
Size 22-26	531011		
Size 27-30	532811		
3 Foot Shells:*			
Foot size Left/Right	nt Narrow	Wide	
22L	539038S	-	
22R	539039S	-	
23L	539040S	-	
23R	539041S	-	
24L	539042S	-	
24R	539043S	-	
25L 25R	539044SN 539045SN		
2011	009040SN	009040000	

Fitting clamp - **941255** fitting clamp for alignment and set-up. Use also as cutting and drilling guide. Available separately



VT (male): VTM1, VTM2, VTM3, VTM4. 533705 VTM P VT (female): VTF1, VTF2, VTF3, VTF4. VT cutting jig - 941256 B Instructions for Use: Elite Blade 938295S 938312 VTM VTF 938319 Cutting Jig 938314 Rate 1 - 539058 Rate 2 - 539059 Rate 3 - 539060 Rate 4 - 539061 531715 -06-

 30L
 539054S

 30R
 539055S

539046SN

539047SN

539048SN

539049SN

539050SN

539051SN

539046SW

539047SW

539048SW

539049SW

539050SW

539051SW

539052S

539053S

26L

26R

27L

27R

28L

28R

29L

29R

Build part numbers are for assembly guidance only and may not be for sale separately.

Flexible blade with shock absorption and rotation device.

Features

- Powerful and dynamic forward progression
- Precision machined spring for vertical compression and axial rotation
- Controlled and efficient energy return
- Independent e-carbon foot springs
- Variable spring stiffness heel wedge
- Slimline design is easy to finish
- Sandal Toe Foot shell

Foot Shell and Glide Sock included.

Specifications

Max. User Weight:
Activity Level:
Max. Rotation
Size Range:
Component Weight:
Build Height VTM:
Build Height VTF:
Heel Height:
•

166kg 3-4 +/-15deg 22cm-30cm 1030g[†] 215mm - 380mm (min - max) 233mm - 398mm (min - max) 10mm

Suitable for outdoor use

Order Example



Please note this product will be supplied as two items.

*Narrow (N) and Wide (W) available for sizes 25-28 only.

For dark tone add suffix D. Foot example: Elite BladeVT, size 25, left, narrow, spring rating 5, sandal toe.

Accessories

Foot Shell Cover

910490



:	Daily walking and occasional sports such as golf and hiking	mpact	tivit	User V 44-52 100-115	Veight 53-59 116-130	60 131
	Aggressive walking, frequent or daily sports such as jogging	Low	3	1	1	
0	Daily activities such as distance running, climbing, lifting and carrying	Mod	4	1	2	
	heavy objects for vocational purposes	High	4	2	3	
1 0	set recommendations are for trans- sers. For trans-femoral use we suggest			្	ç	0
selectir	ng a spring set one level lower.			1	:	2

[†]Component weight shown is for a size 26cm without foot shell

Elite Blade^{VT}



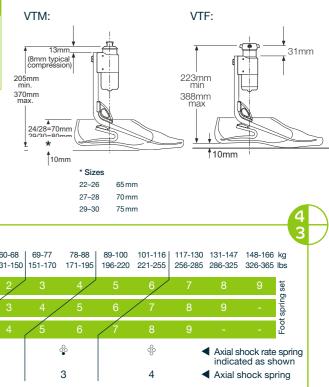
Tools







Blade 941255

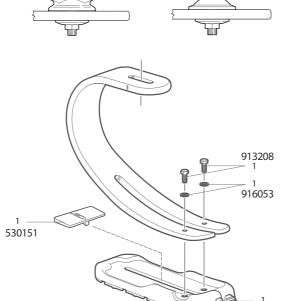


Blade^{XT} Schematics

1 BXT Heel Sprin Include the overr Spring Category 1, 2 3, 4, 5 6, 7 8, 9	noulded cover, fas	steners and heel wedge. Part No. 539083SS 539083MS 539083FS 539083EFS
Proximal Adapte Male Female	r	189427 189527
Instructions for u	se	938345

Build part numbers are for assembly guidance only and may not be for sale separately.





Male: 189427

Sports blade with powerful twin toe spring and traction heel for postural support and grip.

Features

- Ideal for cross training, running, bat and ball sports
- Controlled acceleration and deceleration
- Ease of alignment incl. A/P slide
- Variable spring stiffness heel wedge
- Heel stiffness adjustment

Specifications

Max. User Weight:	166kg
Activity Level:	4
Spring range:	1-9
Component Weight:	850g cat. 6
Build Height:	250mm (fem
	/

4 1-9 850g cat. 6 250mm (female pyramid) 230mm (male pyramid)



Suitable for submersion

Order Example


Product Code	Spring Set	Sole	Adapter Type			
BXTAG	3	S	F			
East example: PladeVT spring rating 3 sport sole						

Foot example: BladeXT, spring rating 3, sport sole female adapter

Product Code	Spring Set	Sole	Adapter Type
BXTAG	4	S	М

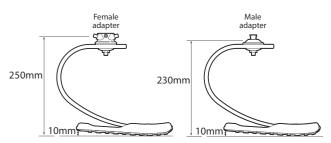
Foot example: BladeXT, spring rating 4, sport sole, male adapter

Jogger	Occasional to frequent recreational running	User		
Runner	Runner Frequent distance running and endurance training			
	t: For higher impact users, icceed the weight limit for I springs.	Jogger Runner		



Bladext





Javelin Schematics

1 Spring Kits: Foot Size	Foot Size	Foot Size	Foot Size
22-24	25-26	27-28	29-30
Set 1 - 539301S	Set 1 - 539510S	Set 1 - 539519S	Special
Set 2 - 539302S	Set 2 - 539511S	Set 2 - 539520S	Order Only
Set 3 - 539303S	Set 3 - 539512S	Set 3 - 539521S	Set 3 - 539530S
Set 4 - 539304S	Set 4 - 539513S	Set 4 - 539522S	Set 4 - 539531S
Set 5 - 539305S	Set 5 - 539514S	Set 5 - 539523S	Set 5 - 539532S
Set 6 - 539306S	Set 6 - 539515S	Set 6 - 539524S	Set 6 - 539533S
Set 7 - 539307S	Set 7 - 539516S	Set 7 - 539525S	Set 7 - 539534S
Set 8 - 539308S	Set 8 - 539517S	Set 8 - 539526S	Set 8 - 539535S
Set 9	Set 9 - 539518S	Set 9 - 539527S	Set 9 - 539536S
0010		0010 0000270	
2 Glide Sock			
Sizes 22 to 26	531011		
Sizes 27 to 30	532811		
3 Foot Shells:*			
3 Foot Shells:* Foot size Left/Rig	ght Narrow	Wide	
	ght Narrow 539038S	Wide -	
Foot size Left/Rig		Wide - -	
Foot size Left/Rig	539038S	-	
Foot size Left/Rig 22L 22R	539038S 539039S	-	
Foot size Left/Rig 22L 22R 23L	539038S 539039S 539040S	-	
Foot size Left/Rig 22L 22R 23L 23R 24L 24R	539038S 539039S 539040S 539041S 539042S 539042S 539043S	-	
Foot size Left/Rig 22L 22R 23L 23R 24L 24R 25L	539038S 539039S 539040S 539041S 539042S 539042S 539043S 539044SN	- - - - - 539044SW	
Foot size Left/Rig 22L 22R 23L 23R 24L 24R 25L 25R	539038S 539039S 539040S 539041S 539042S 539042S 539043S 539044SN 539045SN	- - - - 539044SW 539045SW	
Foot size Left/Rig 22L 22R 23L 23R 24L 24R 25L 25R 26L	539038S 539039S 539040S 539041S 539042S 539042S 539043S 539044SN 539045SN 539046SN	- - - 539044SW 539045SW 539046SW	
Foot size Left/Rig 22L 22R 23L 23R 24L 24R 25L 25R 26L 26R	539038S 539039S 539040S 539041S 539042S 539042S 539043S 539044SN 539045SN 539046SN 539047SN	- - - 539044SW 539045SW 539046SW 539046SW	
Foot size Left/Rig 22L 22R 23L 23R 24L 24R 25L 25R 26L 26R 27L	539038S 539039S 539040S 539041S 539042S 539042S 539043S 539044SN 539045SN 539046SN 539047SN 539048SN	- - - 539044SW 539045SW 539046SW 539046SW 539047SW 539048SW	
Foot size Left/Rig 22L 22R 23L 23R 24L 24R 25L 25R 26L 26R 27L 27R	539038S 539039S 539040S 539041S 539042S 539042S 539043S 539044SN 539045SN 539046SN 539047SN 539048SN 539049SN	- - - 539044SW 539045SW 539045SW 539046SW 539047SW 539048SW 539048SW	
Foot size Left/Rig 22L 22R 23L 23R 24L 24R 25L 25R 26L 26R 27L 27R 28L	539038S 539039S 539040S 539041S 539042S 539042S 539044SN 539045SN 539045SN 539046SN 539047SN 539048SN 539049SN 539049SN	- - - - 539044SW 539045SW 539045SW 539046SW 539047SW 539048SW 539049SW 539050SW	
Foot size Left/Rig 22L 22R 23L 23R 24L 24R 25L 25R 26L 26R 27L 27R 28L 28R	539038S 539039S 539040S 539041S 539042S 539042S 539044SN 539045SN 539045SN 539046SN 539047SN 539048SN 539049SN 539050SN 539051SN	- - - - 539044SW 539045SW 539045SW 539046SW 539047SW 539048SW 539049SW 539050SW 539051SW	
Foot size Left/Rig 22L 22R 23L 23R 24L 24R 25L 25R 26L 26R 27L 27R 28L 28R 29L	539038S 539039S 539040S 539041S 539042S 539042S 539044SN 539045SN 539045SN 539046SN 539047SN 539048SN 539049SN 539049SN	- - - - 539044SW 539045SW 539045SW 539046SW 539047SW 539048SW 539049SW 539050SW 539051SW 539052S	
Foot size Left/Rig 22L 22R 23L 23R 24L 24R 25L 25R 26L 26R 27L 27R 28L 28R 29L 29R	539038S 539040S 539040S 539041S 539042S 539042S 539044SN 539045SN 539046SN 539046SN 539047SN 539048SN 539049SN 539050SN 539051SN	- - - - - - - - - - - - - - - - - - -	
Foot size Left/Rig 22L 22R 23L 23R 24L 24R 25L 25R 26L 26R 27L 27R 28L 28R 29L	539038S 539040S 539040S 539041S 539042S 539042S 539044SN 539045SN 539046SN 539046SN 539047SN 539048SN 539049SN 539050SN 539051SN	- - - - 539044SW 539045SW 539045SW 539046SW 539047SW 539048SW 539049SW 539050SW 539051SW 539052S	

*For dark tone add suffix D

Fitting clamp - 941255 fitting clamp for alignment and set-up. Use also as cutting and drilling guide. Available separately.

Tools:

Cutting/Drill & Jig Standard Instructions For Use

941255 938306S

Male

Female

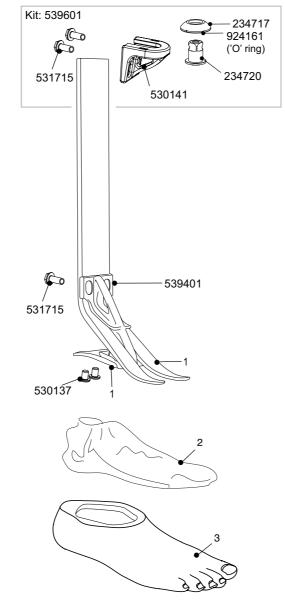
Kit: 539602

531715 x 2

910474 x 4

910038

530141



Lightweight blade, ideal for moderate impact sports and activities.

Features

- Small sizes available
- · e-carbon foot with independent springs
- Dynamic pylon enhances shock absorption •
- Easy to finish cosmetically •
- Sandal Toe Foot Shell

Foot Shell and Glide Sock included.

Specifications

Max. User Weight:	166kg
Activity Level:	(2), 3, (4*)
Size Range:	22cm-30cm
Component Weight:	444g [†]
Build Height:	200mm - 365mm (min - max)
Heel Height:	10mm

Suitable for submersion

Order Example

Product Code	Size	Side	Width*	Spring Set	Sandal Toe	+ Top Housing
JAV	25	L	N	3	S	539601: Blade top housi TT male - sliding & rotati 539602: Blade top housi TT female - sliding & rota

*Narrow (N) and Wide (W) available for sizes 25-28 only. $^{\Box}$ For dark tone add suffix D.

Example: foot size 25, left, narrow, spring rating 3, sandal toe, adapter.

Accessories Foot Shell Cover 539087 Top housing male

Top housing female



Activity Level 2 users who would benefit from this foot will require softer springs as appropriate for the individual. Refer to Instructions for Use for further information. Spring set recommendations are for trans-tibial users. For trans-femoral we suggest selecting a spring set one level lower.

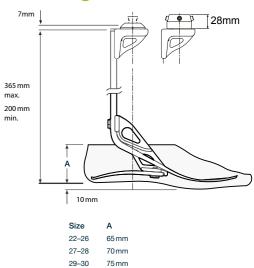


*Maximum user weight 100 kg and always use one higher spring rate category than shown in Spring selection table [†]Component weight shown is for a size 26cm without foot shell.

Build part numbers are for assembly guidance only and may not be for sale separately.

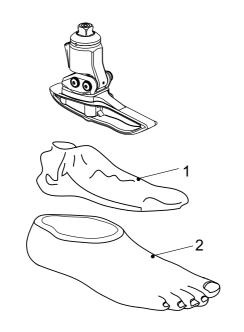






Avalon^{K2} Schematics

1. Glide	405815			
2. Foot S	Shell*			
Left	Part Number	Right	Part Number	
22L	539020	22R	539021	
23L	539022	23R	539023	
24L	539024	24R	539025	
25L	539026	25R	539027	
26L	539028	26R	539029	
27L	539030	27R	539031	
28L	539032	28R	539033	
29L	539034	29R	539035	
30L	539036	539037		
*For dark	tone add suffix D			
Hex Key	2.5mm AF		940234	
Instructi	ons for use		938327	





Hydraulic ankle/foot with ergonomic keel for better posture, stability and joint position.

Features

- Ergonomic keel for ease of rollover
- Increased range of motion to enable greater sit-stand transfer safety
- Increased shock absorption, reduction in interface pressures
- Increased toe clearance in swing phase
- Plantar flexion compliance when descending steps
- Sandal toe

Foot Shell and Glide Sock included.

Specifications

Max. User Weight:	150kg
Activity Level:	2
Size Range:	22-30cm
Component Weight:	520g [†]
Build Height:	115mm
Heel Height:	10mm
Range of Ankle Motion:	6° plantar to 6° dorsiflexion



Order Example

Product Code	Size	Side			
AV	25	L			
For dark tone add suffix D.					

Foot example: AvalonK2 size 25 left.

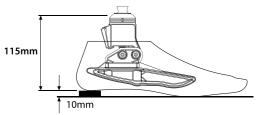
Accessories

Alignment Wedge









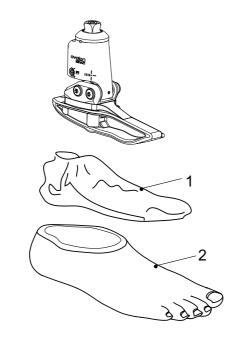


AvalonK2^{VAC} Schematics

1. Glide Sc	ock, Sizes 24-30		405815	
2. Foot Sh	ell*			
Left	Part Number	Right	Part Number	
24L	539024	24R	539025	
25L	539026	25R	539027	
26L	539028	26R	539029	
27L	539030	27R	539031	
28L	539032	28R	539033	
29L	539035	29R	539035	
30L	30L 539036 30R			
*For dark ton	e add suffix D			
DF/PF Adj	uster Key	940236		

938432

DF/PF Adjuster Key Instructions for use



Hydraulic ankle/foot with the added functionality of elevated vacuum. The ergonomic keel provides better posture, stability and joint position.

Features

- Biomimetic Hydraulic Technology with integrated elevated vacuum
- Walking motion generates a natural vacuum
- No power required, quiet gentle operation
- Ergonomic keel for ease of rollover
- Increased shock absorption, reduction in interface pressures
- Increased toe clearance in swing phase
- Plantar flexion compliance when descending steps
- Sandal toe
- Foot Shell and Glide Sock included.

Specifications

Max. User Weight:	150kg
Activity Level:	2
Size Range:	24-30cm
Component Weight:	583g [†]
Build Height:	122mm
Heel Height:	10mm
Range of Ankle Motion:	6° plantar to 3° dorsiflexion



uitable for outdoor use

Order Example

Product CodeSizeSideAVAC24LFor dark tone add suffix D.

Foot example: Avalonk2VAC size 24L.

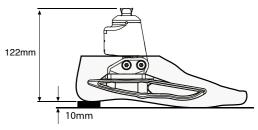
Accessories

Alignment Wedge Socket Connection Kit 940093 409663



AvalonK2^{VAC}

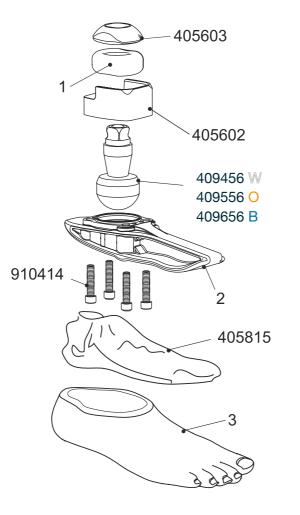






Navigator Schematics

1 Snubber 60° (white) 70° (orange 80° (blue)			405605 405606 405607			
2 Keel						
Small			405619			
Medium			405719			
Large			405819			
Extra Large	9		405919			
3 Foot She) *					
Left	Part Number	Right	Part Number			
22L	539020	22R	539021			
23L	539022	23R	539023			
24L	539024	24R	539025			
25L	539026	25R	539027			
26L	539028	26R	539029			
27L	539030	27R	539031			
28L	539032	28R	539033			
29L	539034	29R	539035			
30L	539036	30R	539037			
*For dark ton						
Cone tool (for assembly) 940083						
Instruction	s for use		938247			



Multi-axial foot with flexible keel for comfort and stability.

Features

- Multi-axial flexible keel
- Short keel optimized for K2 gait and transfer
- Integrated ankle joint
- Choice of ankle stiffness
- Sandal toe

Foot Shell and Glide Sock included.

Specifications

Max. User Weight:	125kg
Activity Level:	1-3
Size Range:	22cm-30cm
Component Weight:	350g [†]
Build Height:	95mm
Heel Height:	10mm



Order Example

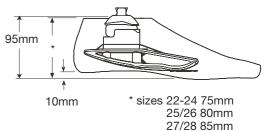
Product Code	Size	Side	Ball	Snubber
NAV	25	L	W	0

For dark tone add suffix D. Foot example: Navigator, size 25 left, ball rating white, snubber rating orange.

Ball and Snubber	>, User 14-5 100-1
W=white, soft	100-1 Y
O=orange, medium	1 WV
B=blue, hard	2 W
	2 000

Navigator

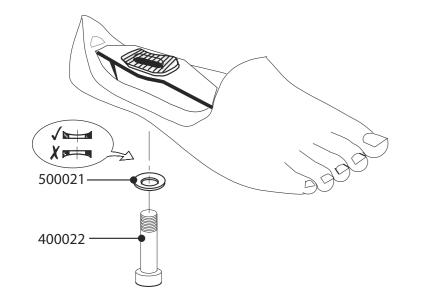




27/28	85mm
29/30	90mm

								\bigcap	1
I <mark>ser W</mark> 44-52 00-115	53-59	60-68 131-150	69-77 151-170	78-88 171-195	89-100 196-220	101-125 221-275	kg Ibs		2
WW	WW	WW	WO	00	OB	BB	and		
WW	WW	WO	00	OB	BB	BB	Ball and snubber		

Multiflex Standard Schematics



Features

- Multi-axial function
- Low profile
- Sandal toe

Specifications

Max. User Weight:
Activity Level:
Size Range:
Component Weight:
Build Height:
Heel Height:

125kg 1-2 22cm-30cm 375g[†] 40mm 20 ± 15mm





Part Numbers

Size	Left	Right
22cm	519119	519120
23cm	519121	519122
24cm	519123	519124
25cm	519125	519126
26cm	519127	519128
27cm	519129	519130
28cm	519131	519132
29cm	519133	519134
30cm	519135	519136

519129	519130
519131	519132
519133	519134
519135	519136

Ankle Part Number and Description

379342 Multiflex ankle W 30mm

379343 Multiflex ankle O 30mm

379344 Multiflex ankle B 30mm

Snubber Part Number Max and Description Acti

409007 - snubber ₩ 60° 409008 - snubber O 70° 125 409009 - snubber B 80°

409353 Pyramid Multiflex W 409354 Pyramid Multiflex O 409355 Pyramid Multiflex B

409007 - snubber ₩ 60° 409008 - snubber O 70° 125 409009 - snubber B 80°

Light duty snubber kits are available: 409002 Light duty snubber W 60° 409003 Light duty snubber 070° 409004 Light duty snubber B 80°

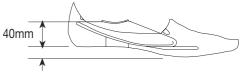
Ankle	and sn	ubber s	election	ı	
				Ankle	S
60ka	8 0kg		125kg	Snubber	

Multiflex ankle and snubber selection.

Multiflex Standard



Build Height

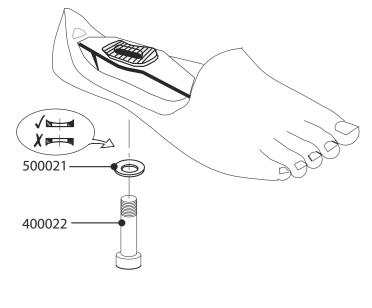


20mm ± 15mm (3x5mm)

x. User Weight/ tivity Level		Build Height	Material	Weight
5kg / 1-2	Į.	60mm	Aluminium	201g
5kg / 1-2	ġ.	58mm	Aluminium & Stainless Steel	199g



Multiflex Slim Schematics



Instructions for use

938016

Cosmesis options refer to page 118.

The Multiflex foot and ankle in a slimmer width. Additional heel height capacity allows for a higher heel.

Features

- Multi-axial function
- Low profile
- Sandal toe

Specifications

Max. User Weight: Activity Level: Size Range: Component Weight: **Build Height:** Heel Height:

125kg 1-2 22cm-25cm 375g[†] 40mm 25 ± 15mm



Suitable for outdoor use

Part Numbers

Size	Left	Right
22cm	519141	519142
23cm	519143	519144
24cm	519145	519146
25cm	519147	519148

Ankle Part Number and Description	Snubber Part Number and Description	Max. User Weight/ Activity Level	Build Height	Material	Weight	
379342 Multiflex ankle W 30mm 379343 Multiflex ankle O 30mm 379344 Multiflex ankle B 30mm	409007 - snubber ₩ 60° 409008 - snubber O 70° 409009 - snubber B 80°	125kg / 1-2	60mm	Aluminium	201g	
409353 Pyramid Multiflex W 409354 Pyramid Multiflex O 409355 Pyramid Multiflex B	409007 - snubber ₩ 60° 409008 - snubber O 70° 409009 - snubber B 80°	125kg / 1-2	58mm	Aluminium & Stainless Steel	199g	
Light duty snubber kits are available: 409002 Light duty snubber W 60°						
409002Light duty snubberW 6409003Light duty snubberO 70						

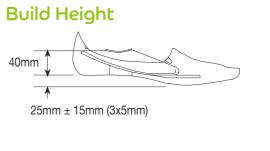
Ankle and snubber selection							
					Ankle		
					Onathlean		
					Snubber		
	60kg	80kg	100kg	125kg			

Multiflex ankle and snubber selection.

409004 Light duty snubber B 80°

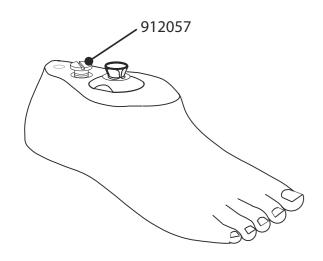
70

Multiflex Slim





SuperSACH Schematics





938086

A cushioned foot with flexible keel and adjustable heel cushion for level 1-2 users.

Features

- Adjustable heel cushion
- Sandal toe
- Integrated pyramid

Specifications

Max. User Weight	t: 125kg
Activity Level:	1-2
Size Range:	22cm-28cm
Component Weig	ht: 449g [†]
Build Height:	70mm size 22-24
	75mm size 25-26
	80mm size 27-28
Heel Height:	19mm



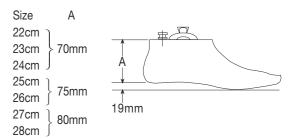
Part Numbers

Size	Left	Right
22cm	P529101	P529102
23cm	P529103	P529104
24cm	P529105	P529106
25cm	P529107	P529108
26cm	P529109	P529110
27cm	P529111	P529112
28cm	P529113	P529114

SuperSACH

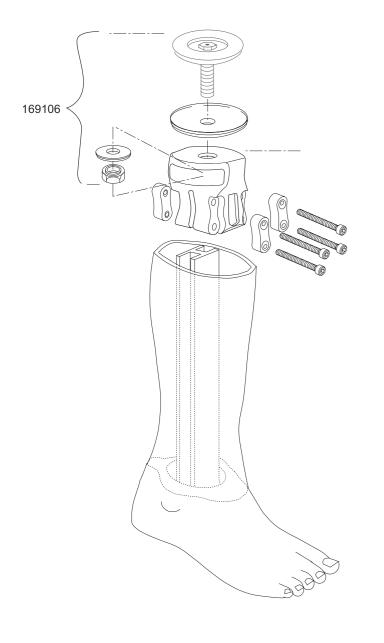


Build Height





Aqualimb^{TT} Schematics



Moulded BK Alignment Kit	169106
Instructions for use	938255

A waterproof prosthesis with integral shin and cosmesis. For use in the shower and wet environments.

Features

- Integral shin and cosmesis
- Rapid assembly
- Full alignment device included
- Anti-slip tread pattern on sole

Specifications

Max. User Weight:	100kg
Activity Level:	1-2
Size Range:	22cm-27
Component Weight:	1.39kg ⁺
Build Height:	280 to 41
Heel Height:	5mm





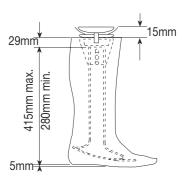
Part Numbers

Size	Left	Right
22cm	629705L	629706L
23cm	629707L	629708L
24cm	629709L	629710L
25cm	629711L	629712L
26cm	629713L	629714L
27cm	629715L	629716L

Aqualimb^{TT}

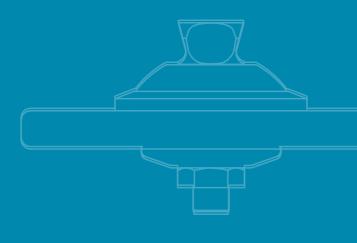


Build Height









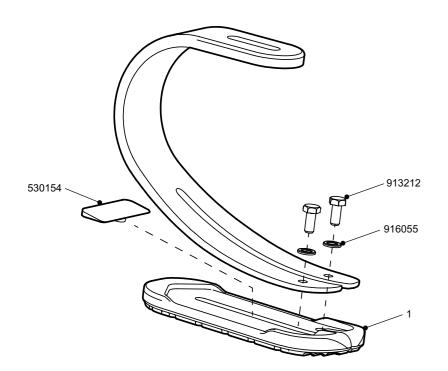
Junior



Mini Blade^{XT} Schematics

Male Mini Pyramid 189627





1 MBXT Heel Spring Kits-include the overmoulded cover, screws, washers and heel wedge.

Spring Category Heel Type		Part No.	
1	Soft Sports	539084SS	6
2	Medium Sports	539084M	S
3	Firm Sports	539084FS	6
4	Extra Firm	539084 E	FS
Adapters		Part No.	
Male Mini Pyramid	(supplied with foot)	189627	
Female Mini Pyram	189526	Ĩ,	
Female Mini Pyram	189727		
MBXT Adapter Kit kit for minimum bu	189826		
Instructions For Us	se	938371	

ľ

A versatile paediatric blade suitable for a range of activities.

Features

- Twin toe and heel springs
- Split toe design
- Traction sole
- · Heel stiffness wedge
- Waterproof
- Field replaceable heel spring kit
- Male mini pyramid with 30mm shift and rotation

Specifications

User Weight:	20-60kg
Amputation Level:	All
Activity Level:	3-4
Spring Range:	1-3
Component Weight:	450g (including male mini pyramid)
Build Height:	168mm
Colour Options:	Dazzling Pink (P) or Electric Blue (B)



Order Example

Product Code	Colour	Spring Set			
MBXTA	в	3	SM		
Foot example: Mini BladeXT, Colour Blue, Spring Set 3.					

Product Code	Colour	Spring Set	
MBXTA	Р	1	SM

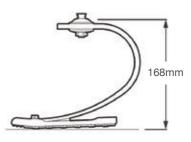
Foot example: Mini BladeXT, Colour Pink, Spring Set 1.

Build part numbers are for assembly guidance only and may not be for sale separately.

Mini Blade^{XT}

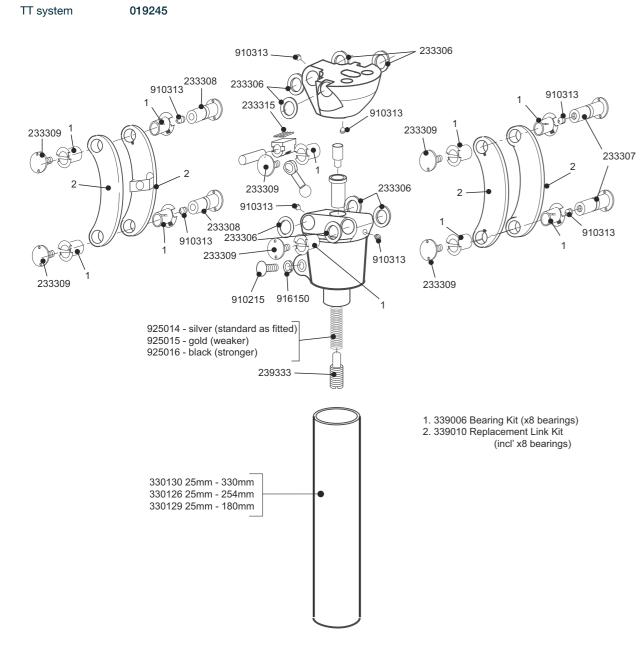


Build Height





Child's 4-Bar Knee Schematics



Instructions for use	
Knee	938017
Knee with tube	938103

A durable and lightweight polycentric knee designed for active children.

Features

- · Polycentric knee for stance stability
- Adjustable extension assist spring
- Wide range of alignment
- Low build height

Specifications

Max. User Weight:	60kg
Activity Level:	1-4
Component Weight:	335g
Build Height:	105mm



Part Number

Child's 4-bar Knee with 330mm tube 019245 Child's 4-bar Knee without tube 239133

Adapters

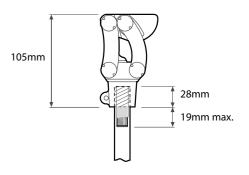


Build part numbers are for assembly guidance only and may not be for sale separately.

Child's 4-Bar Knee



Fitting Length

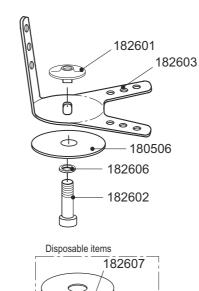




Junior

Number	Description	Part Number	Build height	Weight	Max. User Weight. /Activity Level
1	Child's socket attachment plate for lamination	189126	10mm	125g	60kg/1-4
2	Child's TF alignment kit- Blatchford full alignment	189226	16mm	64g	60kg/1-4
3	M30 Child's Adapter for 4 Bar Knee	e 189726	12mm	55g	60kg/1-4
4	M30 4 Prong Laminate Adapter	189626	10mm	100g	60kg/1-4
5	Female Mini Pyramid Pylon	409099	TT-50mm to 80mm TF-60mm to 80mm	96g	60kg/1-4
6	Female Mini Pyramid 25mm Tube Clamp Adapter	189526	12mm	75g	60kg/1-4
7	Female Mini Pyramid 30mm Tube Clamp Adapter	189727	12mm	75g	60kg/1-4
8	25mm Carbon Fibre Pylon	330129	180mm	56g	60kg/1-4
9	25mm Carbon Fibre Pylon	330126	253mm	81g	60kg/1-4
10	25mm Carbon Fibre Pylon	330130	330mm	109g	60kg/1-4

1. TF alignment kit





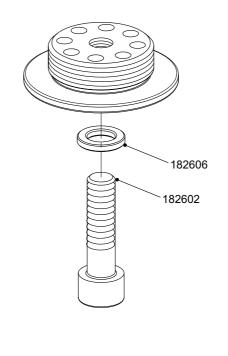


Instructions for use

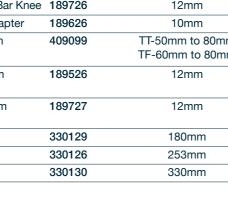
938112

189126

3. M30 Child's Adapter 189726



Instructions for use 938396





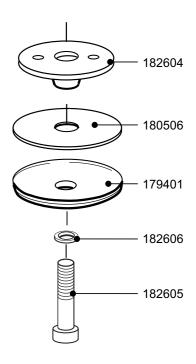






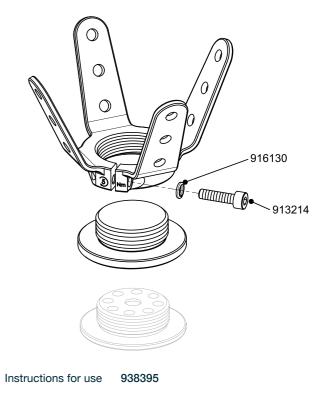
Junior Schematics

2. Alignment kit 189226



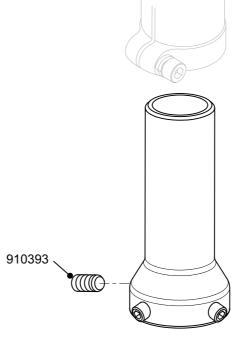
Instructions for use 938109

4. M30 4 Prong Laminate Adapter 189626



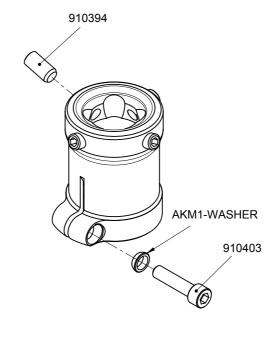


5. Female Mini Pyramid Pylon 25mm 409099



Instructions for use 938394

7. Female Mini Pyramid 30mm Tube Clamp Adapter 189727

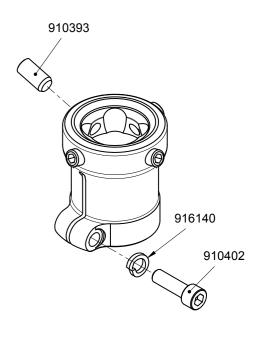


Instructions for use 938373

Build part numbers are for assembly guidance only and may not be for sale separately.

Junior Schematics

6. Female Mini Pyramid 25mm Tube Clamp Adapter 189526



Instructions for use 938373



Adapters



A	Nu
vdab	
ters	
S	

Number	Description	Part Number	Build height	Material	Weight	Max. User wt. /Activity Level
1	TT lamination anchor	P189410S	17mm (35mm)	St. Steel	85g	125kg / 1-3 100kg / 1-4
2	TT lamination anchor	P189410	17mm (35mm)	Aluminium	75g	125kg / 1-3 100kg / 1-4
3	Pyramid male 4-bolt	P189310	8mm (15mm)	St. Steel	68g	150kg / 1-3 145kg / 1-4
4	Pyramid male - sliding/rotating	EP-MSR	14mm (27mm)	Titanium	140g	150kg / 1-3
5	Pyramid female - sliding /rotating	EP-FSR	33mm (33mm)	Titanium	150g	150kg / 1-3
6	Pyramid male 4-bolt - sliding & rotating	169407	15mm	Aluminium/ Titanium	125g	150kg / 1-3 145kg / 1-4
7	Pyramid male - sliding & rotating Non-rotating male pyramid adapte	239017 er 239089	7mm (22mm) 7mm (22mm)	Alum/Titanium Alum/Titanium	50g 50g	166kg / 4 166kg / 4
8	Pyramid male - Blatchford dome	P189610	23mm	Aluminium/ St. Steel	155g	125kg / 1-3 100kg / 1-4
9	- Blatchford dome	P409049 (large)	45mm	Aluminium/ St. Steel	209g	150kg / 1-3 145kg / 1-4
		P409050 (small)	45mm			
10	Pyramid male - Blatchford knee chassis	189127	5mm (25mm)	Aluminium/ St. Steel	103g	125kg / 1-3 100kg / 1-4
11	Pyramid female short - Blatchford knee chassis	409041	10mm (25mm)	Aluminium/ Titanium	110g	125kg / 1-3 100kg / 1-4
12	Full alignment kit TT 1 - Blatchford dome	89906 (standard)	20mm	Aluminium/ Titanium	122g	125kg / 1-3 100kg / 1-4
13	Full alignment kit TF 1 - Blatchford dome	89806 (standard)	20mm	Aluminium	183g	125kg / 1-3 100kg / 1-4
		189805 189807	10mm 30mm	Aluminium Aluminium	61g 93g	
14	Min. Build Height Kit - 4-bolt ESK+, Mercury and KX07	239032	20mm	Aluminium	170g	125kg / 1-3 100kg / 1-4
15	M36 Adapter	239092	14mm	Alum/St. Steel		125kg / 1-3 100kg / 1-4
16	Pyramid female - sliding & rotating	189128	28mm	Alum/Titanium	114g	166kg / 4









X









Adapters











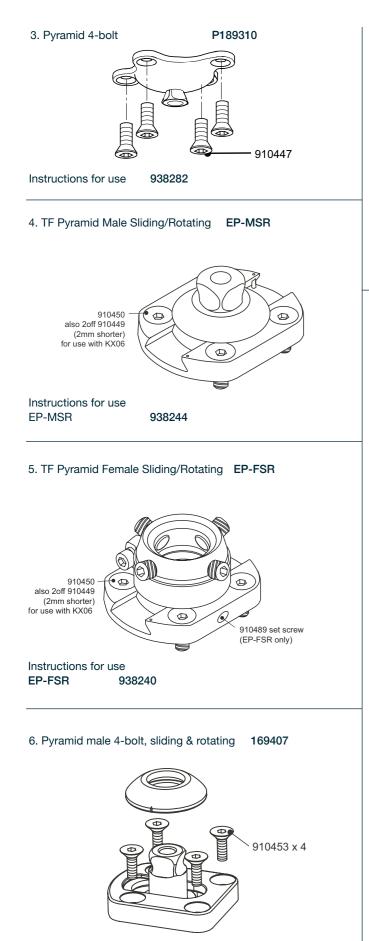




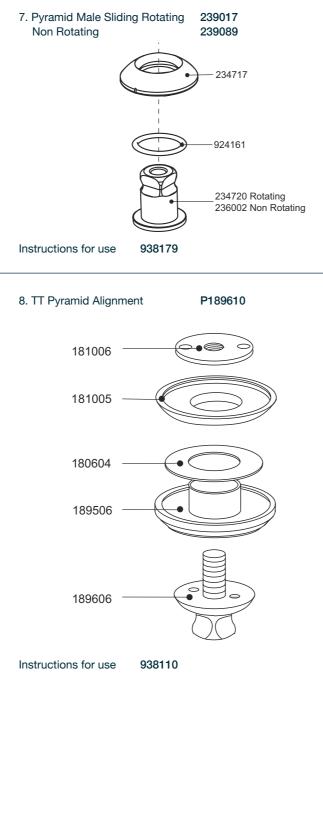


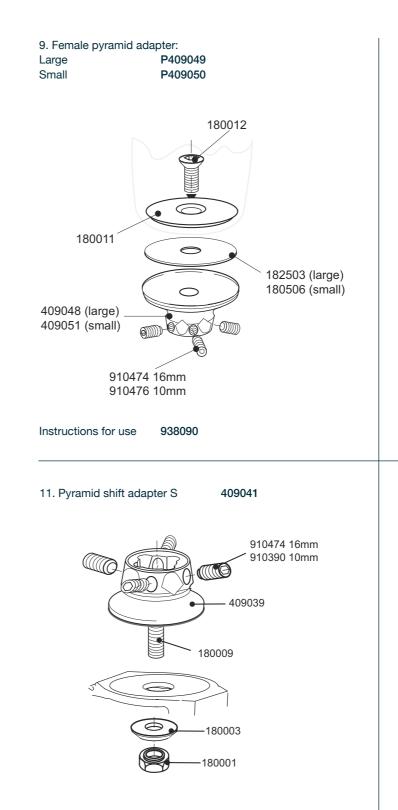
Adapters

Adapters Schematics



Instructions for use 938310



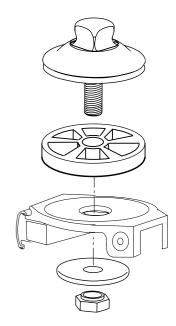


938050 Instructions for use

Build part numbers are for assembly guidance only and may not be for sale separately.

Adapters Schematics

10. Full align. pyramid Standard 189127

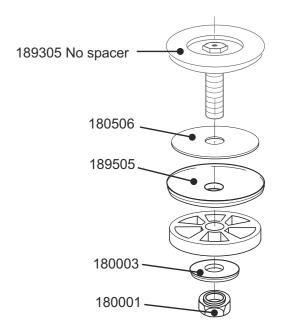


Instructions for use

12. TT alignment kit Standard

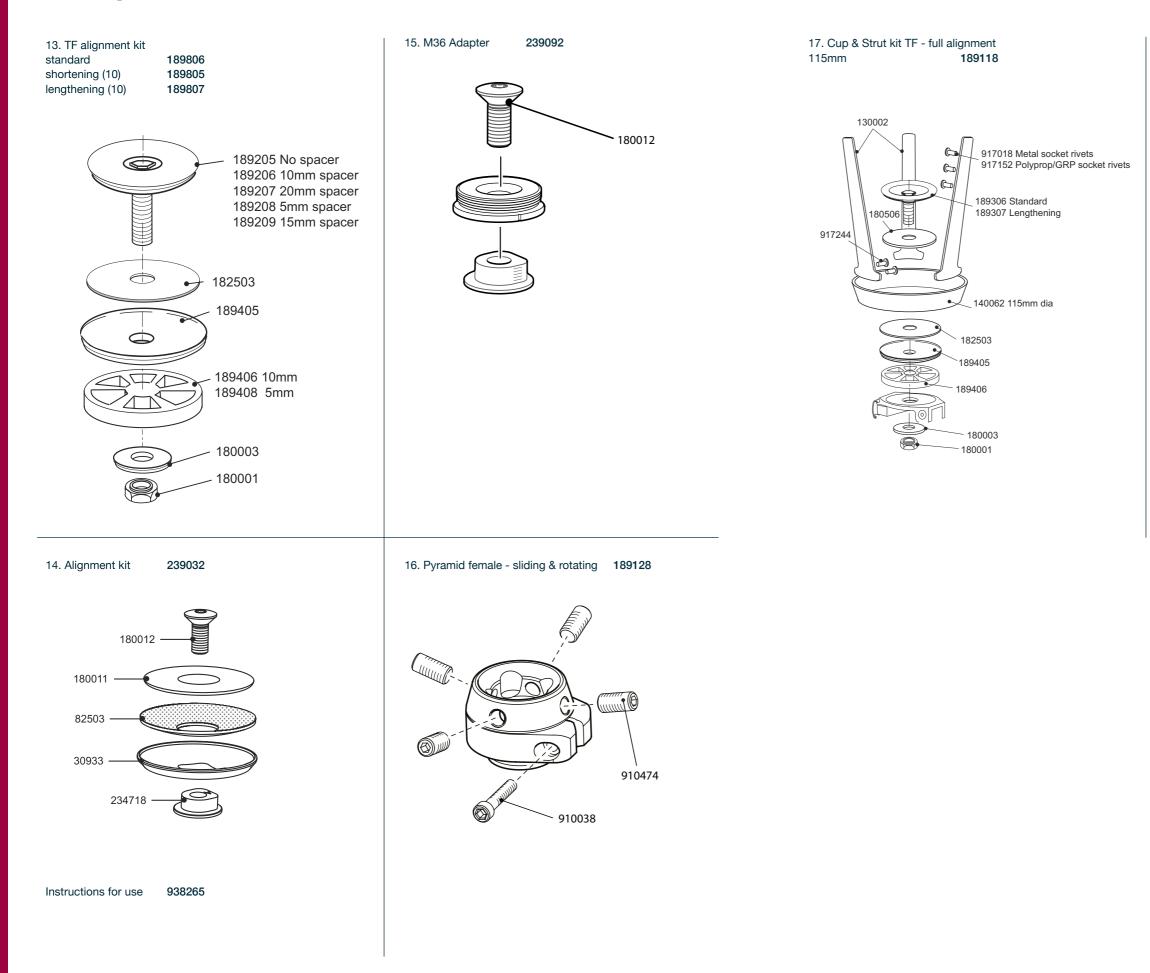
189906

938164



Build part numbers are for assembly guidance only and may not be for sale separately.

Adapters Schematics



Adapters

Adapters Schematics

Build part numbers are for assembly guidance only and may not be for sale separately.

Number	Description	Part Number	Build height	Material	Weight	Max. User wt. /Activity Level
1	Tube clamp adapter pyramid female 30mm	AK30M1	15mm (51mm)	Titanium	92g	150kg / 1-3 145kg / 1-4
2	Blade top housing TT male - sliding & rotating	539601	7mm	Aluminium/ Titanium	165g	166kg / 1-3 130kg / 1-4
3	Blade top housing TT female - sliding & rotating	539602	28mm	Aluminium/ Titanium	240g	166kg / 1-3 130kg / 1-4
4	Pylon adapter pyramid female - 200mm long	739052	15mm (51mm + tube)	Aluminium	213g	125kg / 1-3 100kg / 1-4
	- 400mm long	739053	15mm (51mm + tube)	Aluminium	362g	125kg / 1-3 100kg / 1-4
	- 500mm long	739054	15mm (51mm + tube)	Aluminium	420g	125kg / 1-3 100kg / 1-4
5	High strength tube adapter single 30mm	239030	15mm (51mm + tube)	Titanium/ Carbon Fibre	272g	150kg / 1-3 145kg / 1-4
	High strength tube adapter double 30mm	239029	40mm + tube (250 max)	Titanium/ Carbon Fibre	364g	150kg / 1-3 145kg / 1-4
6	Pylon adapter pyramid female 30mm- low profile	409053	60mm min, 90mm max	Aluminium	97g	125kg / 1-3 100kg / 1-4
7	Pylon 30mm	330120	250mm max	Carbon Fibre	100g	100kg / 1-3
	Pylon 30mm	330132	508mm max	Carbon Fibre	206g	100kg / 1-4 100kg / 1-4
	High strength pylon 30mm	330146	250mm max	Carbon Fibre	180g	150kg / 1-3 145kg / 1-4
	Pylon 30mm/400mm	903220/400	400mm max	Aluminium	285g	125kg / 1-3 100kg / 1-4
8	Pylon adapter 30mm - full alignment	019231	95mm (280mm)	Aluminium/ Carbon Fibre	348g	100kg / 1-3
9	Pylon adapter full alignment female 30mm- low profile	339240	43mm (95mm)	Aluminium	185g	125kg / 1-3 100kg / 1-4
10	Top housing TT 30mm - full alignment	339008	25mm (59mm)	Aluminium	142g	100kg / 1-3
11	Multiflex Ankle/Seattle Lightfoot connector	409012	4.5mm	St. Steel	102g	125kg / 1-3 100kg/ 1-4

















Tubes and Adapters

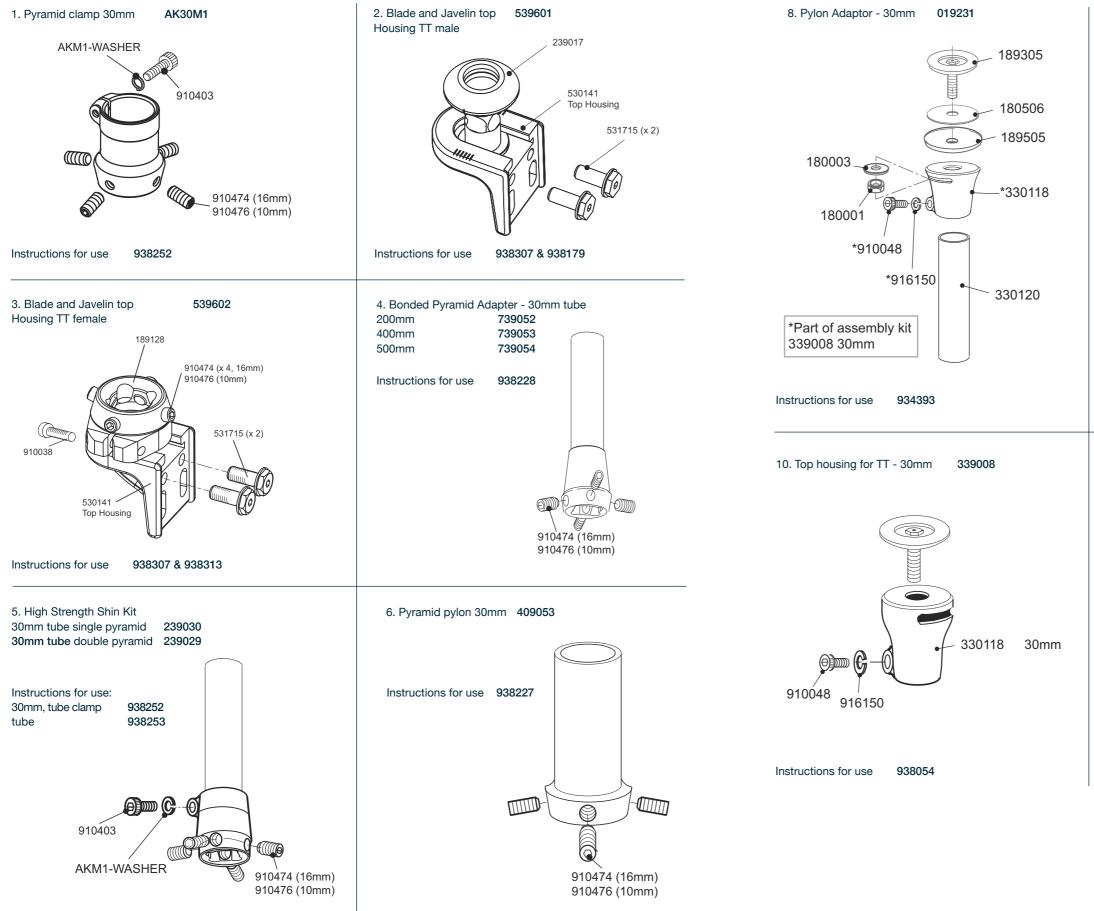








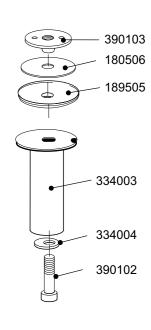
Adapters Schematics



Adapters

Adapters Schematics

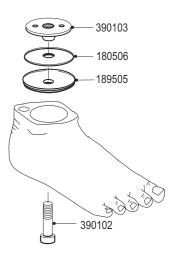
9. Long stump adapter 30mm dia 339240



Instructions for use

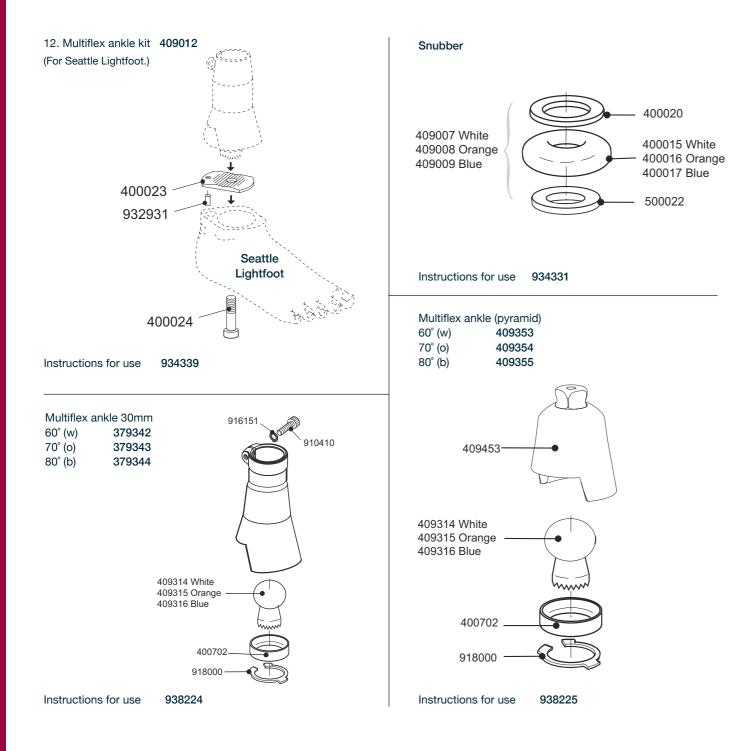
938069

11. Ankle disartic. kit **399101** (For Seattle Lightfoot.)

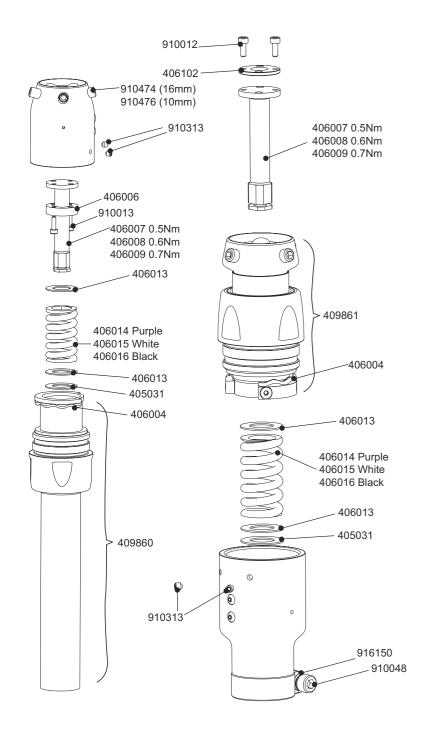


Instructions for use 934349

Multiflex Ankle Schematics



TTPro Schematics



938416 Instructions for use

TT Pro Kits

Spring Kit Purple	TTP S-P Kit
Spring Kit White	TTP S-W Kit
Spring Kit Black	TTP S-B Kit
Torsion Kit 0.5NM	TTP 0.5 TKit
Torsion Kit 0.6Nm	TTP 0.6 TKit
Torsion Kit 0.7Nm	TTP 0.7 TKit

Ancillary component designed to cushion shock and shear forces caused by vertical and rotational movement. Ideal for sports and activities such as golf, tennis and hiking.

Specifications

Max. User Weight/Impact Level:	100kg/ 1-4
	125kg/ 1-3
Component Weight:	From 317g
Build Height:	135mm - 260mm (pyr)
	145mm (clamp)
System diameter:	30mm



Order Example

Pyramid Product Code		Rod	Spring Set		
TTPRO	PYR	3	В		
eg.TTPRO-PYR3B					

Clamp Product Code		Rod	Spring Set
TTPRO	30	3	В
eq.TTPRO-30-3B			





Adapters





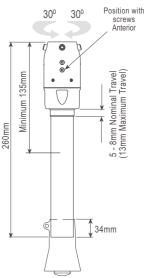
Clamp

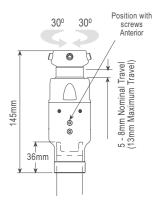
TTPRO30

TTPro

Pyramid TTPROPYR

Build Height





								4	1
⊃r V	Veight							3	2
52	53-59	60-68	69-77 151-170	78-88	89-100		117-125 256-275	0	
5	2P	2P	2W	2W	3B	3B	3B	105	
	21	21	200	200	50	50	50	Rod	
C	2W	3W	3W	3B	3B	3B	3B	and Spring Set	
V	ЗW	3B	3B	3B	3B	-	-	Sel	



Liners

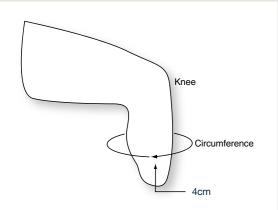




Guide to Measurements

Liners

How to size, measurements taken 4cm from the distal end, depending on liner brand as shown.



Blatchford Liners for Trans-Tibial Amputees

Blatchford offer two liner technologies:

- Silcare Breathe: Liners that are designed to keep skin dry, cool and healthy. This range of liners are designed with perforations to specifically overcome issues with sweat; helping to maintain a dry, comfortable and secure connection.
- Silcare: Liners designed to reduce shear forces within the socket resulting in greater comfort at the skin/liner interface.

Both ranges are available in:

- Two silicone Durometer levels described as Walk or Active
- Cushion or Locking options

Silcare Breathe Liner Range

Product Range	Technology Description	Description
Silcare Breathe ACTIVE	The patented technology of Silcare Breathe works by letting the air and perspiration that are often trapped between the liner and skin escape through specially designed laser drilled perforations. The air and moisture are then expelled from the socket	Blatchford's original liner range using a firmer silicone. Designed to give a firmer interface between the residual limb and the liner, which is suited to more active users .
Silcare Breathe WALK	as the wearer walks. Resulting in drier skin and a healthier environment for the residual limb. This helps to increase comfort and control and reduce the damaging effects of relative motion on damp tissues that is often encountered with standard prosthetic liners.	Utilises a softer silicone designed to provide optimal comfort and control for low to moderately active wearers who have more sensitive and fragile residual limbs.

Silcare Breathe Active

(previously Silcare Breathe)

Blatchford's original liner range using a firmer silicone. Suitable for more active users i.e. those who have an activity level of 3 or 4

Features

- Firmer silicone for firmer connection between residual limb and liner
- Improvements in residual limb health and wound healing, compared to non-perforated liners
- Improved heat dissipation compared to other temperature regulation solutions
- Removes sweat from skin-liner interface.
- Reduces the need to remove prosthesis throughout the day to dry residual limb, compared to non-perforated liners
- Easy to don
- · Seamless bi-directional stretch to improve comfort and contouring. Shear forces on the knee are reduced as it flexes
- ٠ Tendresse[™] finish provides a lower coefficient of friction than standard silicone, reducing shear stresses on skin
- 6 month warranty

Cushion System - use in conjunction with a one way valve and airtight suspension sleeve helps to generate a better vacuum and more secure fit.

Locking System

- Uni-directional stretch distally resists pistoning whilst bi-directional stretch proximally allows for comfortable knee flexion.
- Locking system and unique one way valve create an airtight seal between the skin and the inner surface of the liner. No separate suspension sleeve is required making knee flexion easier, creating a cooler environment for skin and a more comfortable limb and socket connection.

Part Numbers	Product Name	Туре	User	Туре	Shape	Size
Name Breakdown	Silcare Breathe	Active OR Walk	Transtibial	Cushion /Locking	Parallel	Size
Part No	SB	A or W	тт	C or L	Р	22-40

Sizing Chart

Measure the circumference of the residual limb 4 cm up from its distal end. If the circumference of the residual limb matches one of the sizes in the table, choose the next size down. If the circumference of the residual limb is between one of the sizes in the table, choose the smaller size.

Silcare Breathe is changing its name to Silcare Breath Active. Please note the change to part numbers.

Cushion Range

		•	
Size	Current Part Number	Changing to	New Part Number
22cm	SBTTCP22L	→	SBATTCP22
23.5cm	SBTTCP23L	→	SBATTCP23
25cm	SBTTCP25L	→	SBATTCP25
26.5cm	SBTTCP26L	→	SBATTCP26
28cm	SBTTCP28L	→	SBATTCP28
30cm	SBTTCP30L	→	SBATTCP30
32cm	SBTTCP32L	→	SBATTCP32
34cm	SBTTCP34L	→	SBATTCP34
36cm	SBTTCP36L	→	SBATTCP36
40cm	SBTTCP40L	→	SBATTCP40
	22cm 23.5cm 25cm 26.5cm 28cm 30cm 32cm 34cm 36cm	Number22cmSBTTCP22L23.5cmSBTTCP23L25cmSBTTCP25L26.5cmSBTTCP26L28cmSBTTCP28L30cmSBTTCP30L32cmSBTTCP32L34cmSBTTCP34L36cmSBTTCP36L	Numberto22cmSBTTCP22L>23.5cmSBTTCP23L>25cmSBTTCP25L>26.5cmSBTTCP26L>28cmSBTTCP28L>30cmSBTTCP30L>32cmSBTTCP32L>34cmSBTTCP34L>36cmSBTTCP36L>





Silcare Breathe Active Liner -Cushion

Silcare **Breathe** Active Liner -

Locking

Locking Range

Size	Current Part Number	Changing to	New Part Number
22cm	SBTTLP22L	→	SBATTLP22
23.5cm	SBTTLP23L	→	SBATTLP23
25cm	SBTTLP25L	→	SBATTLP25
26.5cm	SBTTLP26L	→	SBATTLP26
28cm	SBTTLP28L	→	SBATTLP28
30cm	SBTTLP30L	→	SBATTLP30
32cm	SBTTLP32L	→	SBATTLP32
34cm	SBTTLP34L	→	SBATTLP34
36cm	SBTTLP36L	→	SBATTLP36
40cm	SBTTLP40L	→	SBATTLP40

NEW Silcare Breathe Walk

Silcare Breathe Walk has been made using a softer silicone to improve cushioning especially at the distal end. This range of liners are designed to be more flexible, softer and provide increased comfort. The softer silicone also improves the stretch of the liner. The increased longitudinal stretch makes knee-flexion easier whilst increased circumferential stretch allows the liner to conform more easily and comfortably to the thigh. Available in both Locking and Cushion versions, the Silcare Breathe Walk range benefits the low to moderate wearers and those with more sensitive or fragile residual limb tissue.

Features - Cushion and Locking

- Softer silicone for improved cushioning of the residual limb
- Improvements in residual limb health and wound healing, compared to non-perforated liners
- Improved heat dissipation
- Removes sweat from skin-liner interface.
- Reduces the need to remove prosthesis throughout the day to dry residual limb, compared to non-perforated liners
- Easy to don
- Bi-directional stretch improves comfort and contouring and reduces shear force at the knee during flexion
- Tendresse™ finish provides a lower coefficient of friction than standard silicone, reducing shear stresses on skin

Locking version only:

- Technical knitted outer cover has integrated distal matrix with uni-directional stretch to resist pistoning
- Seamless knitting technology allows a smoother transition between the bi-directional and uni-directional stretch zones
- Flexi-umbrella inverts easily to facilitate optimal donning

Sizing Chart

Measure the circumference of the residual limb 4 cm up from its distal end. If the circumference of the residual limb matches one of the sizes in the table, choose the next size down. If the circumference of the residual limb is between one of the sizes in the table, choose the smaller size.

New Product Range: Silcare Breathe Walk

Cushion Range		Lock	Locking Range	
Size	Part Number	Size	Part Number	
22cm	SBWTTCP22	22cm	SBWTTLP22	
23.5cm	SBWTTCP23	23.5cm	SBWTTLP23	
25cm	SBWTTCP25	25cm	SBWTTLP25	
26.5cm	SBWTTCP26	26.5cm	SBWTTLP26	
28cm	SBWTTCP28	28cm	SBWTTLP28	
30cm	SBWTTCP30	30cm	SBWTTLP30	
32cm	SBWTTCP32	32cm	SBWTTLP32	
34cm	SBWTTCP34	34cm	SBWTTLP34	
36cm	SBWTTCP36	36cm	SBWTTLP36	
40cm	SBWTTCP40	40cm	SBWTTLP40	

Kits for Silcare Breathe

Valve Kits

- 559015 Silcare Breathe Locking Valve Kit Liner Sizes - 22, 23, 25
- 559016 Silcare Breathe Locking Valve Kit Liner Sizes - 26, 28
- 559017 Silcare Breathe Locking Valve Kit Liner Sizes - 30, 32, 34
- 559018 Silcare Breathe Locking Valve Kit Liner Sizes - 36, 40

Casting Dummy Kit

559019 Silcare Breathe Casting Dummy Kit for Locking - all sizes

Silcare Breathe Walk


Liner -Cushion Liner -

Locking





Cosmesis



Ankle





Ankle cosmesis for Multiflex low profile feet.

Part Numbers

	Left	Right	Size
Low Profile Feet			
Multiflex Foot/	561068	561069	22/23/24
Slim Multiflex	561070	561071	25/26
	561072	561073	27/28
	561074	561075	29/30
Super SACH Foot	P561081	P561081	All Sizes

Universal TT Fairing



Universal trans-tibial shape cosmesis foam fairing with ankle clearance.

Part Numbers

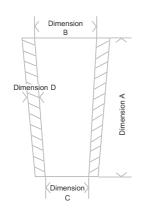
Fairing Unshaped for 30mm tube

560047

Plastazote cone for trans-tibial cosmesis.

Part Numbers - 1

Dimensions				
Α	В	С	D	Number
470	135	85	27	561014
470	155	85	27	561015
470	175	85	27	561012
Universal unshaped, 30/35mm				561077



Part Number - 2

30mm TT 2 step PE foam block

Part Number - 3

30mm TT 2 step PU foam

Demountable



Trans-femoral foam for demountable knees.

Part Numbers

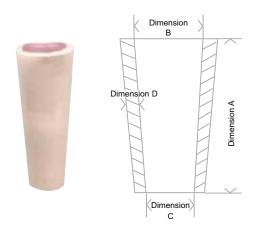
Fairings for Blatchford Knees Fairing Shaped Small Left (Compatible with ESK+, Smart IP, and Mercury Knee)	561095
Fairing Shaped Small Right (Compatible with ESK+, Smart IP, and Mercury Knee)	561096
Fairing Shaped Large Left (Compatible with ESK+, Smart IP, and Mercury Knee)	561097
Fairing Shaped Large Right (Compatible with ESK+, Smart IP, and Mercury Knee)	561098
Universal Fairings	
Internal 55mm bore extends 200mm below knee centre	560031
Internal 55mm bore extends 50mm below knee centre (Compatible with Compact SAKL)	560032
Fairing Universal Unshaped (Compatible with ESK+, Mercury and KX07)	561094
Fairing Universal Unshaped Long (Suitable for through hip or tall patients)	561020

560040

560043

110

TF Thigh



Plastazote thigh fairing for upper part of discontinuous cosmesis.

Part Numbers

Dimen	sions			
Α	В	С	D	Number
450	175	115	27	561001
450	200	140	27	561004
450	190	140	12	561051
450	150	100	12	561052

Durafoam

....

Durafoam fairing with low resistance knee flexion section to optimise gait changes

Foam fairing with low resistance knee flexion region.

Part Number

Durafoam knee fairing for use with	561093
Orion3 and Linx	
Detatchable cosmetic cover	561101BLACK

Stockings



Part Numbers

Unseamed toe, brown nylon, 30 denier x 1.25m Supplied individually 909212

Mercury Discontinuous



Description	Dimension Distal	Proximal	Wall Dimension	Parts
Shin Fairing (1)	85 mm	135 mm	27mm	561014
Shin Fairing (1)	85 mm	155 mm	27mm	561015
Shin Fairing (1)	85 mm	175 mm	27mm	561012
Thigh Fairing (2)	115 mm	175 mm	27mm	561001
Thigh Fairing (2)	140 mm	200 mm	27mm	561004
Thigh Fairing (2)	140 mm	190 mm	12mm	561051
Thigh Fairing (2)	100 mm	150 mm	12mm	561052
Shin Sleeve (3)				580048
Knee ball small (4)				572501
Knee ball medium (5)	1			572502
Support sleeve (6)				572504

Pyramid version not shown

Distal Attachment and Cylinders	Discon Small *100mm no Cylinder	Discon Medium *110mm no Cylinder	
30mm Distally	239037	239038	
Pyramid Distally	239040	239041	
Supplied with knee ball and support sleeve. Shin only - 239752. Knee details on page 23.			

Part Numbers

112

Cosmesis

Valves and Accessories



Socket Connection Kit* 409663

*For EchelonVAC and AvalonK2VAC products only

Lyn Valve BK2 929052

Threaded Housing 929053

Vac Barb 90° swivel 929055

One-way check valve 929054

In-line filter 929051



Check Valve Service Kit 409863 *For EchelonVAC and AvalonK2VAC products only

Vacuum tubing 1m length

Lyn Valve® RV Kit - Auto Expulsion

Lyn Valve® RV Manual Expulsion - Kit

Aria Hybrid Valve 929062

905464

PA0002

PA0300



Valve Block Assembly^{*} 409763 *For EchelonVAC and AvalonK2VAC products only.













Lyn Valve[®] RV Slide PA0400

Aria Valve Plus CA200-AVPM 929074





- A robust socket lock for silicone and gel liners
- Ratchet operation provides audible feedback for amputee
- Can be laminated or thermoformed into position

Part number:

109108Socket Lock109308M10 Lock Rod Assembly1094081/4" UNC Lock Rod AssemblyBSLKitBlatchford Socket Lock Kit

Blatchford Socket Valves

Part number:

Trans-femoral Suction Socket Valve Kit: 099132 standard 19mm dia. orifice 099134 large 24mm dia. orifice

Trans-femoral, Flexible Socket Valve Kit: 099135 large 24mm dia. orifice

Warranty Listing

Integrated Limb System	
Linx	36 months*
Knees	
Orion3	36 months*
SmartIP – all variants, brake band 12 months only	24 months
KX07	36 months
Mercury - all variants	36 months
ESK+ - all variants, brake band 12 months only	24 months
BMK2	24 months
Compact SAKL	24 months
Aqualimb TF	24 months
Child's 4-bar Knee	24 months
Feet	
Elan	36 months*
ElanIC	36 months*
BladeXT (excluding paintwork and sole cover)	24 months
Mini BladeXT (excluding paintwork and sole cover)	24 months
Elite BladeVT	36 months
Elite Blade	36 months
EliteVT	36 months
Elite2	36 months
EchelonVT	36 months
Echelon	36 months
EchelonER	36 months
EchelonVAC	36 months
Javelin	36 months
Epirus	36 months
Esprit	36 months
Navigator	24 months
AvalonK2	24 months
AvalonK2VAC	24 months
Multiflex - all variants	24 months
Super SACH	24 months

Controls	
SmartIP	24 months
PSPC	24 months
Blatchford Hydraulic Cylinders - all variants	24 months
Service Exchange Products	
Blatchford units - all variants	12 months
SmartIP	18 months
Ankles, Adapters and Shins	
Multiflex Ankles	24 months
Ankle Snubbers	3 months
All Adapters & Tubes	24 months
Shins	24 months
TT Pro – all variants	24 months
Liners and Sleeves	
Silcare Breathe Liners	6 months
Silcare Liners	6 months
Blatchford Comfort Liners	6 months
Suspension Sleeves	1 month
Foot Shells and Cosmesis	·
Foot Shell	12 months
Cosmetic Items (Fairings, Coverings, Kneeballs etc)	1 month
Glide Sock	3 months
Cosmetic Cover (Orion3/Linx)	6 months

Blatchford Group warrants its products for a period of time against defects in Blatchford material and workmanship ("Manufacturing Defect"). The warranty period applies from the date of the first shipment of the Product to you (the "Original Shipment Date"), unless otherwise specified.

In the event that a Manufacturing Defect is discovered during the warranty period, Blatchford will, at its discretion, repair or replace the affected part or device. If repair is not possible, Blatchford will replace it with another of equivalent function. If this is not possible, Blatchford will refund the purchase price associated with the Manufacturing Defect. Depending on the circumstances and at the discretion of Blatchford, this might be a refund of a specific part of, or the whole device. The warranty of the repaired or replaced part is limited to the remaining warranty period from the Original Shipment Date.

To the extent permitted by local law, the warranty coverage is limited to an amount equivalent to the cost of the original failed part (or where applicable, device) and excludes all associated or related costs. For the sake of clarity, the phrase "all associated or related costs" includes but is not limited to associated parts, assembly and disassembly costs, transport costs, travel and handling costs and any form of compensation.

The warranty does not cover issues arising from misuse, accidental damage, neglect, wear and tear, unapproved component modifications, incorrect assembly and unless otherwise specified, immersion in water.

Specific limitation of use as detailed in the documentation supplied with the product (Instructions for Use) must be complied with. This warranty does not cover products that are modified to meet the needs of the customer where such modifications may adversely affect the lifespan of the item.

Blatchford makes no other express warranty or condition, whether written or oral. To the extent allowed by local law, any implied warranty or condition of merchantability, satisfactory quality, or fitness for a particular purpose is hereby disclaimed. Some countries/regions, states, or provinces do not allow limitations on the duration of an implied warranty, so the above disclaimer may not apply to you. This warranty gives you specific legal rights, and you may also have other rights that vary from country/region to country/region, state to state, or province to province.

To the extent allowed by local law, the remedies in this warranty statement are your sole and exclusive remedies. except as indicated above, in no event will Blatchford or its suppliers be liable for direct, special, incidental, consequential, or other damage, whether based in contract, tort, or otherwise. Some countries/ regions, states, and provinces do not allow the exclusion of certain damages, in which case to the extent prohibited, the above limitations and exclusions may not apply to you.

If the product comes with a Warranty Registration Form then this must be completed and returned to the company for the warranty to be effective.

Where requested by Blatchford, a Warranty Claim Form must be fully completed and supplied with the affected part to qualify for warranty.

To make a claim under product warranty, please contact our Customer Services department.

Please be aware our Warranty Statement is subject to change - in all cases our current Warranty Statement is published on our website.

See Blatchford website for current full warranty statement.

Warranty periods commence from the original date of shipment unless otherwise stated. Note: Any warranty on repaired or replaced items is governed by the original date as the remaining warranty period from the original purchase must be maintained. *Extended warranty is available on request; contact your service provider.

Global Warranty Statement

The Bluetooth[®] word mark and logos are registered trademarks owned by Bluetooth SIG, Inc. and any use of such marks by Blatchford is under license. Other trademarks and trade names are those of their respective owners.



An annual visual inspection is recommended. Check for visual defects that may affect proper function. Maintenance must be carried out by competent personnel. Before carrying out any new activities of daily living, please check with your clinician whether specific training is required.

800 548 3534 | info@blatchfordus.com Blatchford Inc., 1031 Byers Road, Miamisburg, Ohio 45342, USA.

@blatchfordus | blatchfordmobility.com

Blatchford