

Lower Limb Prosthetic Products Steeper Group



Lower Limb Prosthetic Products



Contents

1	Steeper Lower Limb Prosthetics	6
2	Prosthetic Feet College Park PROTEOR Trulife Lindhe Xtend	8 10 52 70 84
3	Prosthetic Knees PROTEOR Össur® Streifeneder Trulife College Park	86 88 94 114 118 120
4	Silicone Liners Össur® Uniprox®	126 128 160
5	Gel Liners College Park Streifeneder Silipos®	172 174 176 182
6	Sleeves Steeper Streifeneder College Park Össur®	184 186 188 190 192
7	Cosmesis Skinergy Plus LIMB-art Streifeneder High Definition Custom Silicone	194 196 198 202 208
8	Socks Pro Armour™ Össur® Streifeneder Trulife Uniprox®	210 212 214 222 224 230
9	Structural Components Aluminium Titanium Lindhe Xtend Click Medical®	234 236 238 282 288
10	Paediatric Prosthetic Solutions College Park Trulife	302 304 312

























Lower Limb Prosthetic Solutions

Our founder, Hugh Steeper, was a pioneer in the field of prosthetics; paving the way for innovations that would change the lives of Great War veterans. Today, the Steeper name continues to create positive turning points for patients and clinicians in need of ever more inventive prosthetic solutions.

Partnerships with world-class manufacturers

To provide complete coverage across our prosthetic product portfolio and to offer clinical independence to clinicians and patients, we partner with a hand-picked selection of world-renowned manufacturers to bring the world's best lower limb prostheses to the UK.

Before we introduce them to the UK market, each product in our portfolio is evaluated by the Steeper Clinical Support Group with clinicians and patients. To read the evaluations for these products please visit our website.

Catalogue guide

Using this catalogue, you will notice some differences in ordering methods and mobility classes due to the breadth of our suppliers. These are outlined on each product page, however, if you have any questions, please contact our friendly Customer Services team.

Tel: +44 (0) 870 240 4133 Email: customerservices@steepergroup.com



Waterproof Products

The blue water symbol indicates that a product or component is waterproof, has water resistant fasteners and is suitable for occasional submersion in water. Please observe any product-specific caveats. Always rinse immediately with fresh water and dry following exposure to salt water or chlorinated water.



Water Resistant Products

The orange water symbol indicates that a product or component is water resistant with water resistant fasteners, making them suitable for use when there is the possibility of occasional contact with water. These are not always suitable for full submersion. Please observe any product-specific caveats. Always rinse immediately with fresh water and dry following exposure to salt water or chlorinated water.













Sidekicks®

Sidekicks are the first prosthetic feet designed specifically for use with foreshortened prostheses. Stride Control™ adjustment and replaceable bumpers allow dorsiflexion and plantarflexion in real-world environments, offering the ultimate in balance and stability for those with bilateral transfemoral amputation.

Sidekicks mimic anatomical ankle motion, allowing movement to occur naturally whilst reducing socket interface forces and eliminating unwanted torque. They're also gait-matched and approved for use in wet conditions.

CES CPI F12: Use this code to read the Sidekicks clinical evaluation summary on the Steeper website.

Waterproof*



*Waterproof note: Following exposure to chlorinated water, rinse immediately with fresh water and dry.

Features and Benefits

- Moulded tread is adhered to the foot with a molecular bond to maximise longevity
- Additional customisation possible through the use of Stride Control™ and replaceable bumpers
- Supported anatomical ankle motion and flexible platform for uneven ground compliance
- Waterproof*





Mimics anatomical ankle rotation

www.steepergroup.com

Ordering Information

Trial Period - This foot has a 30 day trial period.

Impact Level Descriptions

Low: Daily activities include mostly level ground walking, moving around the home and the community.



	Firmness Category			
	Weight (kg)	0-54	55-100	100-125
	Size (cm)		One Size	
3 -	Low Impact	1	2	3

Feet - College Park - Sidekicks

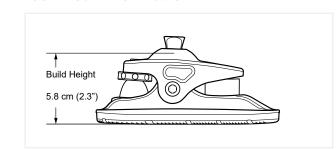
Spare Parts Ordering Information

Bumpers & Bushings	Description	Bumper Colour
NV-FBS-A	Front Bumper, Soft, Size A	S
NV-FBM-A	Front Bumper, Medium, Size A	M
NV-FBF-A	Front Bumper, Firm, Size A	(F)
NV-RBS-B	Rear Bumper, Soft, Size B	S
NV-RBM-B	Rear Bumper, Medium, Size B	M
NF-RBF-B	Rear Bumper, Firm, Size B	(F)
NV-RBX-B	Rear Bumper, Extra Firm, Size B	③
NV-ABS-2530	Ankle Bushing, Soft, 25-30cm	S
NV-ABM-2530	Ankle Bushing, Medium, 25-30cm	M
NV-ABF-2530	Ankle Bushing, Firm, 25-30cm	(

Gait Match			
Firmness Category	Front Bumper	Ankle Bushings	Rear Bumper
1	S	S	S
2	M	M	М
3	((F
S Soft M N	1edium ╒ Fi	rm E Extra	Firm
Sidekicks Foo	ot Plate		100
NSK-FP			
Axial Pin, Lon	g, 25-30cm		
NCP-AP-L			
Axial Pin Scre	eW .		
NCP-APS			

Product Specification

Mounting	Sizes	Weight Limit	Build Height
Endo (IP)	One Size	125kg	5.8cm
Weight	of Unit	Impact	Warranty
42.	2g	LMH	2 years



Breeze™ provides K2 users a cost-effective, yet highly-functional foot with a variety of features utilising College Park's high-end technology. The water-friendly system includes an optional water drainage port, corrosion-resistant materials and special modifications to clear water from the entire prosthetic system.

CES CP F 11: Use this code to read the Breeze™ clinical evaluation summary on the Steeper website.

Waterproof*



*Waterproof note: Following exposure to chlorinated water, rinse immediately with fresh water and dry.

Features and Benefits

- Low profile
- Intelliweave® composite for optimised movement
- Enviroshell foot shell design aids efficient toe roll-over
- Removable foot shell with anti-microbial properties, sandal toe as standard
- Water friendly with optional drainage port
- Integrated pyramid





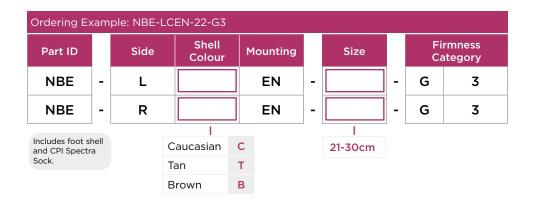
Optional water-drainage port

Ordering Information

Trial Period - This foot has a 30 day trial period.

Impact Level Descriptions

Low: Daily activities include mostly level ground walking, moving around the home and the community.



Spare Parts Ordering Information



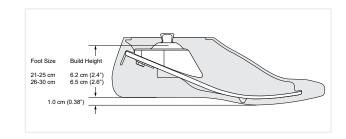


26-30 (6 pack)

Product Specification

Sizes	Mounting	Weight Limit	Build Height	Weight	Impact Level	Warranty	Foot Shell
21-25cm		100kg	6.2cm	523g		2 years	C T B
	Endo (IP)	(IP) Size 25cm including foot shell		мы	Foot shell - 3	Caucasian, Standard Tan or Brown width	

Technical Information



NBE-SSK-2630

Feet - College Park - Trés

The Trés foot is a cost-effective, maintenancefree option for patients with low to moderate activity levels.

By incorporating a full-length toe lever and soft components to provide inversion/eversion, this dynamic response foot helps restore function at an affordable price.

The integral sandal toe foot shell is anatomically designed for an attractive, natural appearance and is reinforced with Impact Dispersion Technology™ (IDT).

CES CP F01: Use this code to read the Trés clinical evaluation summary on the Steeper website.

Features and Benefits

- Lightweight
- Natural appearance
- Integrated foot shell without sock





Cosmetics



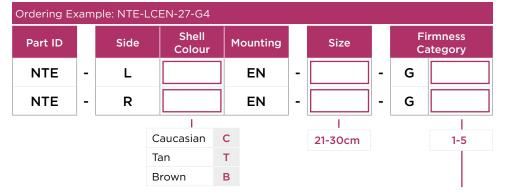
Ordering Information

Trial Period - This foot has a 30 day trial period.

Impact Level Descriptions

Low: Daily activities include mostly level ground walking, moving around the home and the community.

Moderate: Daily activities include up to unlimited walking, climbing stairs and occasional moderate lifting (this does not include running).



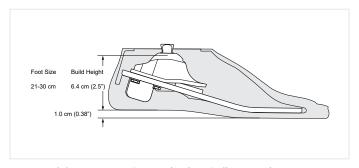
Firmness Category										
Weight (kg)	0-54	55-63	64-72	73-81	82-91	92-100	101-113	114-125	126-136	137-150
Size (cm) 21-24										
Low Impact	1	1	2	2	3	3	4	4	4	-
Moderate Impact	1	2	2	3	3	3	4	4	4	-
Size (cm)	Size (cm) 25-30									
Low Impact	1	1	2	2	3	3	4	4	4	5
Moderate Impact	1	2	2	3	3	3	4	4	5	5

Shelltread Ordering Information

Shelltread	Size (cm)	
NCS-T ■ N-▲	21-30	un
= "L" or "R" for Left	or Right	
= Foot size in cm (21		
		Neutral

Product Specification

Mounting	Sizes	Weight Limit	Build Height	
Freds (ID)	21-24cm	136kg	C 4 ave	
Endo (IP)	25-30cm	150kg	6.4cm	
Weight of Unit	Impact Level	Warranty	Foot Shell	
403g Size 24cm inc. foot shell		2	CTB	
500g Size 26cm inc. foot shell	LMH	2 years	Caucasian, Standard Tan or Brown width	



Note: Trés* Feet are gait matched at College Park Industries before shipping, and cannot be modified.

Celsus®

This light-weight and compliant foot has been designed for users with low to moderate levels of impact.

This foot has a low profile, similar to the Trés and Tribute feet. It also has built-in springs for a smooth roll over and added security for users, especially on uneven surfaces. Its action is softer than the Tribute and Trés, making it ideal for those patients who need a foot that protects them from excessive socket interface forces whilst also improving stability.

This durable yet lightweight foot is packaged within a low maintenance design, complete with a removable foot shell.

CES CPI F09: Use this code to read the Celsus clinical evaluation summary on the Steeper website.

Features and Benefits

- Integrated spring system and Intelliweave® technology provides excellent multiaxial movement with a natural centre of rotation; providing ground compliance and increased stability
- Low profile
- Removable foot shell with sandal toe
- Custom gait matching with pre-installed heel wedge and fulcrum pad to allow precise levels of resistance for maximum comfort



Cosmetics

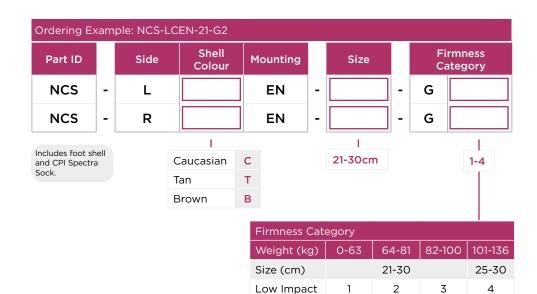


Ordering Information

Trial Period - This foot has a 30 day trial period.

Impact Level Descriptions

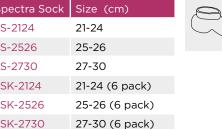
Low: Daily activities include mostly level ground walking, moving around the home and the community.



Spare Parts Ordering Information



CPI Spectra Sock	Size (cm)
NV-SS-2124	21-24
NV-SS-2526	25-26
NV-SS-2730	27-30
NV-SSK-2124	21-24 (6 pack)
NV-SSK-2526	25-26 (6 pack)
NV-SSK-2730	27-30 (6 pack)
NV-SS-2124 NV-SS-2526 NV-SS-2730 NV-SSK-2124 NV-SSK-2526	21-24 25-26 27-30 21-24 (6 pack) 25-26 (6 pack)



Feet - College Park - Celsus

Product Specification

Neutral

Mouting	Size	Build Height	Weight Limit
	21-24cm	5.7cm	100kg
Endo	25-26cm	6.4cm	17.Cl. ca
	27-30cm	6.6cm	136kg

Weight	Impact Level	Warranty	Foot Shell
526g Size 26cm inc. foot shell	LMH	3 years Foot shell - 6 months	C T B Caucasian, Tan or Brown Standard width



Feet - College Park - Tribute

K3

The Tribute foot offers a cost-effective option that provides stable footing and dependable performance on a variety of terrain, making it ideal for low to moderate impact individuals. Precisely gait matched, the multi-axial design and full-length toe lever provide the user with improved control and stability.

The Tribute provides anatomical plantar flexion, dorsiflexion, transverse rotation, and inversion/ eversion through true multi-axial movement in all three planes, allowing for ease of movement, excellent ground compliance, and comfort.

Stride Control™ allows optional customisation of the plantar flexion/dorsiflexion characteristics with a simple adjustment of the posterior bumper.

CES CPI FO2: Use this code to read the Tribute clinical evaluation summary on the Steeper website.

Features and Benefits

- Tri-axial technology to adapt to uneven terrain
- Full range of motion whilst maintaining ground contact
- Adjustable Stride Control™
- Removable foot shell
- Easy assembly and disassembly with one pin





Cosmetics

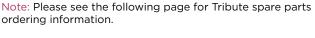




CAP

Removable foot shell with sandal toe





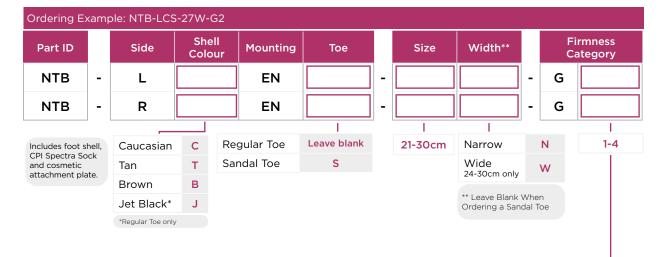
Ordering Information

Trial Period - This foot has a 30 day trial period.

Impact Level Descriptions

Low: Daily activities include mostly level ground walking, moving around the home and the community.

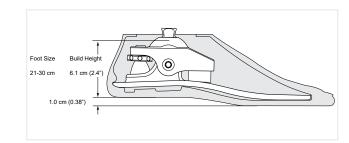
Moderate: Daily activities include up to unlimited walking, climbing stairs and occasional moderate lifting (this does not include running).



Firmness Category							
Weight (kg)	0-45	46-54	55-63	64-72	73-81	82-91	92-100
Size (cm)				21-30			
Low Impact	1	1	2	2	3	3	4
Moderate Impact	1	2	2	2	3	4	4

Product Specification

Mount	Weight Limit	Sizes	Impact Level	Build Height	Weight of Unit	Warranty	Foot Shell
Endo (IP)	100kg	21-30cm	LMH	6.1cm	502g Size 26 inc. foot shell	2 years Foot shell - 3 months	C T B D Narrow or Brown or Jet Black Wide width



Tribute®

Spare Parts Ordering Information

Foot Shell	Size	Toe
NV-S ■ • - ▲ N	21-30	Regular, Narrow
NV-S ■ ● -▲W	24-30	Regular, Wide
NCS-S ■ ● - ▲	21-30	Sandal



= "L" or "R" for Left or Right
= Colour (C = Caucasian, T = Tan, B = Brown, J = Jet Black*)

▲ = Foot size in cm (21-30) *Regular toe only

Shelltread	Size (cm)
NV-T ■ N- ▲ N	21-30 (Narrow)
NV-T ■ N- ▲ W	24-30 (Wide)



= "L" or "R" for Left or Right
= Foot size in cm (21-30) *Regular toe only



Neutr

CAP	Size
NV-C ■ - 2124	21-24
NV-C ■ • -2526	25-26
NIV-C - 2770	27-70



= "L" or "R" for Left or Right
= Colour (C = Caucasian, T = Tan, B = Brown)

CPI Spectra Sock	Size
NV-SS-2124	21-24
NV-SS-2526	25-26
NV-SS-2730	27-30

www.steepergroup.com



Endo Ankle	Description
NTB-ENA-2124	Endo Ankle, 21-24cm
NTB-ENA-2526	Endo Ankle, 25-26cm
NTC-ENA-2730	Endo Ankle, 27-30cm

Gait Match					
Firmness Category	Front Bumper	Ankle Bushings	Rear Bumper	*Extra Front Bumpers	*Extra Rear Bumpers
1	S	M	S	M	M
2	M	M	M	S F	S
3	M	M	(S	M XF
4	(3)	(XIP	M	(

*Foot orders include extra front and rear bumpers (one category firmer, one category softer).

Bumpers & Bushings	Description	Bumper Colour
NV-FBS-	Front Bumper, Soft	S
NV-FBM-	Front Bumper, Medium	M
NV-FBF-	Front Bumper, Firm	(3)
NV-RBS-▲	Rear Bumper, Soft	S
NV-RBM-▲	Rear Bumper, Medium	M
NV-RBF-▲	Rear Bumper, Firm	(
NV-RBX-▲	Rear Bumper, Extra Firm	XF
NTS-ABS	Ankle Bushing, Soft, 21-30cm	S
NTS-ABM	Ankle Bushing, Medium, 21-30cm	M
NTS-ABF	Ankle Bushing, Firm, 21-30cm	(
NV-BK-2130	Bumper Kit	
S Soft M	Medium F Firm Extra Firm	
= Front Bu	umper (FB) 🔺 = Rear Bumper (RI	3)

Pocket Size	Foot Size			
Pocket Size	21-24cm	25-26cm	27-30cm	
(FB)	С	В	Α	
(RB)	D	С	В	

Assemblies	Description
NTB-AK-2124	Assembly Kit, 21-24cm**
NTB-AK-2526	Assembly Kit, 25-26cm**
NTB-AK-2730	Assembly Kit, 27-30cm**
NTB-FH -	Foreheel
NTB-FHS-	Foreheel for sandal toe foot shell

= "L" or "R" for Left or Right ▲ = Foot size in cm (21-30)

- **Assembly Kit Contents:
 1 x NTL-LUB (Tru lube)
- 1 x NV-FBS-(size) Front Bumper, Soft 1 x NV-FBM-(size) Front Bumper, Medium
- 1 x NV-FBF-(size) Front Bumper, Firm
- 1 x NCP-AP-L (Axial Pin, long)
 1 x NV-RBS-(size) Rear Bumper, Soft
- 1 x NV-RBM-(size) Rear Bumper, Medium 1 x NV-RBF-(size) Rear Bumper, Firm
- 1 x NCP-APS (Axial Pin screw)



Trustep®

K2-K3

The intuitive Trustep foot is designed to provide a combination of the vertical motion, rotation and stability associated with the anatomical foot. Throughout the gait cycle, the bumpers compress to bring the toe and heel down at the appropriate times, allowing the foot to maintain ground contact for firm footing.

The unique split-keel design that defines the Trustep provides up to 15mm of independent toe dorsiflexion during normal use. With a full range of options available, Trustep's versatile design allows for complete customisation, resulting in a natural gait pattern and unsurpassed comfort.

CES CPI F03: Use this code to read the Trustep clinical evaluation summary on the Steeper website.


Features and Benefits

- Tri-axial technology to adapt to uneven terrain
- Bumpers compress the toe and heel at appropriate times whilst providing cushioning and impact absorption
- Customisable bumpers for optimal control
- Anatomically designed foot shell with Spectra reinforcement
- Trustep patented Sealing Boot interlocks with the foot shell, keeping debris away from the foot





Cosmetics





Solid toe foot shell

Note: Please see the following page for Trustep spare parts ordering information.

Ordering Information

Trial Period - This foot has a 30 day trial period.

Impact Level Descriptions

Low: Daily activities include mostly level ground walking, moving around the home and the community.

Moderate: Daily activities include up to unlimited walking, climbing stairs and occasional moderate lifting (this does not include running).

High: Daily activities include fast walking, jogging, running, lifting heavy objects and/or recreational sports.



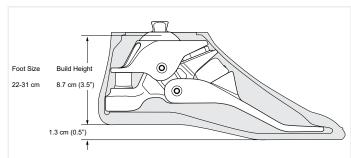
\	Sizes 22-31cm					
Weight (kg)	Low Impact	Mod Impact	High Impact			
0-33	1	1	2			
34-45	2	2	3			
55-63	3	3	4			
64-72	4	4	5			
73-81	4	5	6			
82-91	5	6	6			
92-100	6	6	7			
101-113	6	7	7			
114-125	7	7	8			
126-136	8	8	8			
137-150	8*	9*	9*			
151-160	9*	9*	9*			

^{*} EXO Only

Product Specification

Mount	Weight Limit	Build Height	Sizes
Endo (IP)	136kg	8.7cm	22-31cm
Exo (ALX)	160kg	15.2cm	22-310111
Weight of Unit	Impact Level	Warranty	Foot Shell

Feet - College Park - Trustep



Spare Parts Ordering Information

Size (cm) Shell NTS-XS ■ ● - ▲ ● 22-31 XS* *Exo only, add 1 day for processing.



= "L" or "R" for Left or Right

= Colour (C = Caucasian, T = Tan, B = Brown, J = Jet Black)

 \triangle = Foot size in cm (22-31)

Trustep®

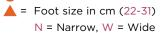
= Width (N = Narrow, W = Wide*) *24-31cm only

Shelltread	Size (cm)
NTS-T ■ ● - ▲ N	21-30
NTS-T ■●- ▲W	24-31



= "L" or "R" for Left or Right

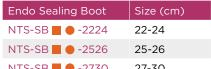
= Colour (N = Neutral, J = Jet Black)

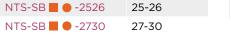


\sim	

Neutral Black

CPI Spectra Sock	Size (CIII)
NTS-SS-2231	22-31
NTS-SSK-2231	22-31 (6 pack)





= Colour (C = Caucasian, T = Tan, B = Brown, J = Jet Black) \triangle = Foot size in cm (25-30)

= "L" or "R" for Left or Right

Endo Ankle	Description
NTS-ENA-2224	Endo Ankle, 22-24cm
NTS-ENA-2531	Endo Ankle, 25-31cm

Exo Ankle	Description
NTS-ALXA-2224	Exo Ankle, 22-24cm
NTS-ALXA-2531	Exo Ankle, 25-31cm

Forefoot	Description
NTS-FF-2224	Forefoot Bone, 22- 24cm
NTS-FF-	Forefoot Bone, indicate size: 25- 30cm
NTS-FF-31	Forefoot Bone, 31cm

= "L" or "R" for Left or Right \triangle = Foot size in cm (25-30)



Foot orders include extra rear bumper (one category softer, recommended for AK)

Bumpers & Bushings	Description	Bumper Colour
NTS-FB-1	Front Bumper 1	•
NTS-FB-2	Front Bumper 2	0
NTS-FB-3	Front Bumper 3	
NTS-FB-4	Front Bumper 4	0
NTS-FB-5	Front Bumper 5	
NTS-FB-6	Front Bumper 6	•
NTS-FB-7	Front Bumper 7	•
NTS-FB-8	Front Bumper 8	•
NTS-FB-9	Front Bumper 9	
NTS-RB-XS	Rear Bumper, XS	•
NTS-RB-S	Rear Bumper, S	
NTS-RB-M	Rear Bumper, M	0
NTS-RB-H	Rear Bumper, H	
NTS-RB-1X	Rear Bumper, 1X	•
NTS-RB-2X	Rear Bumper, 2X	
NTS-RB-3X	Rear Bumper, 3X	•
NTS-MP-M	Midstance Pad, Medium	M
NTS-MP-F	Midstance Pad, Firm	(
NTS-LB	Lower Bushing	•
NTS-ABS	Ankle Bushing, Soft	S
NTS-ABM	Ankle Bushing, Medium	M
NTS-ABF	Ankle Bushing, Firm	(
NTS-ABR	Ankle Bushing, Rigid	•

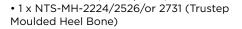


Includes Exo Block, Lamination Gasket and Mounting Bolt.

Moulded Heel Bone	Description
NTS-MH-2224	Moulded Heel Bone, 22-24cm
NTS-MH-2526	Moulded Heel Bone, 25-26cm
NTS-MH-2731	Moulded Heel Bone, 27-31cm
NTS-MHK-2224	Moulded Heel Bone Kit, 22- 24cm**
NTS-MHK-2526	Moulded Heel Bone Kit, 25- 26cm**
NTS-MHK-2731	Moulded Heel Bone Kit, 27-

**Moulded Heel Bone Kit Contents:

• 1 x NTS-MAX-MH (Trustep MAX insert) • 1 x NTS-IS-MH (Trustep Max/Min insert screw)







Hardware	Description
NCP-AP-L	Axial Pin, Long, 22-31cm
NCP-APS	Axial Pin Screw
NTS-MAX-MH	Max Insert, Moulded Heel
NTS-MIN-MH	Min Insert, Moulded Heel
NTS-IS-MH	Max/Min Insert Screw, Moulded Heel
NTS-S10-25	Exo Mounting Bolt, M10 x 25mm
NTS-RBK	Pyramid Tool Retaining Bolt Kit (4pc), M6 x 12mm

Feet - College Park - Trustep

Description

Exo Pyramid Tool Kit, 30mm





★ ♣ K2-K3

The Venture foot has a full-length toe lever for a more dynamic response for active users.


Its two-stage response enables the dorsiflexion bumper to compress providing comfort during walking; this compression is controlled to engage the composite keel which improves the foot's response to high-impact activities. The heel bumper can be fine-tuned to achieve the ideal heel strike compression.

Designed for a demanding lifestyle, whether being used in the gym or the office, the precise engineering of the Venture generates a dynamic performance without sacrificing comfort.

Features and Benefits

- Tri-axial technology easily adapts to any terrain
- Energy storing to reduce fatigue
- Adjustable Stride Control™ using 4mm hex key to customise the user's gait timing, even with the foot shell on
- Smooth transition from high to low activities





Ordering Information

Trial Period - This foot has a 30 day trial period.

Impact Level Descriptions

Low: Daily activities include mostly level ground walking, moving around the home and the community.

Moderate: Daily activities include up to unlimited walking, climbing stairs and occasional moderate lifting (this does not include running).

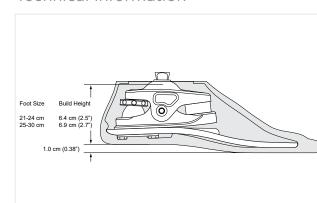
High: Daily activities include fast walking, jogging, running, lifting heavy objects and/or recreational sports.



Firmness Category									
Weight (kg)	0-45	46-54	55-63	64-72	73-81	82-91	92-100	101-113	114-125
Size (cm)					21-24				
Low Impact	1	1	2	3	3	4	4	5	-
Moderate Impact	1	2	3	3	4	4	5	5	-
High Impact	2	3	3	3	4	4	5	5	-
Size (cm)	25-30								
Low Impact	1	1	2	3	3	4	4	5	5
Moderate Impact	1	2	3	3	4	4	5	5	-
High Impact	2	3	3	4	4	4	5	5	-

Product Specification

Mounting	Build Height	Weight Limit	Impact Level
Endo (IP)	6.4-6.9cm	113kg (Sizes 21-24cm)	
Exo (ALX)	12.7-13.2cm	125kg (Sizes 25-30cm)	LMH
Weight of Unit	Sizes (cm)	Warranty	Foot Shell
585g Size 26 inc. foot shell	21-30cm	3 years Foot shell - 6 months	C T B C Caucasian, Tan, Brown or Jet Black



Venture®

Spare Parts Ordering Information

Foot Shell	Size (cm)
NV-S■●-▲N	21-30
NV-S ■ • - ▲ W	24-30



CAP	Size (cm)
NV-C ■ • -2124	21-24
NV-C ■ - 2526	25-26
NV-C ■ • -2730	27-30

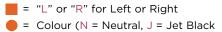


=	"L" or "R" for Left or Right
=	Colour (C = Caucasian, T = Tan, B = Brown, J = Jet Black)

 \triangle = Foot size in cm (21-30) N = Narrow, W = Wide

Shelltread	Size (cm)
NV-T ■ ● - ▲ N	21-30
NV-T ■ ● - ▲ W	24-30



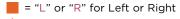


 \triangle = Foot size in cm (21-30) N = Narrow, W = Wide



Part Number	Size (cm)
NV-SS-2124	21-24
NV-SS-2526	25-26
NV-SS-2730	27-30
NV-SSK-2124	21-24 (6 pack)
NV-SSK-2526	25-26 (6 pack)
NV-SSK-2730	27-30 (6 pack)

Foreheel	Description
NV-FHA	Foreheel



 \triangle = Foot size in cm (21-30)

= Firmness (M = Medium, X = Extra Firm)

Bumpers & Bushings	Description	Bumper Colour
NV-FBS-	Front Bumper, Soft	S
NV-FBM-	Front Bumper, Medium	M
NV-FBF-	Front Bumper, Firm	(
NV-FBX-A	Front Bumper, Extra Firm, 27-30cm	₹
NV-RBS- ▲	Rear Bumper, Soft	S
NV-RBM-▲	Rear Bumper, Medium	M
NV-RBF- ▲	Rear Bumper, Firm	(
NV-RBX- ▲	Rear Bumper, Extra Firm	 ★ ★ ★ ★ ★ ★ ★ ★ ★
NTS-ABS	Ankle Bushing, Soft, 21-30cm	S
NTS-ABM	Ankle Bushing, Medium, 21-30cm	M
NTS-ABF	Ankle Bushing, Firm, 21-30cm	(
NV-ABS-2530	Ankle Bushing, Soft, 25-30cm	S
NV-ABM-2530	Ankle Bushing, Medium, 25-30cm	M
NV-ABF-2530	Ankle Bushing, Firm, 25-30cm	(3)
NV-BK-2130	Bumper Kit	

S Soft M Medium F Firm 🗱 Extra Firm	m
-------------------------------------	---

■ = Front Bumper (FB)
▲ = Rear Bumper (RB)

Doolsot Ciza	Foot Size		
Pocket Size	21-24cm	25-26cm	27-30cm
(FB)	С	В	А
(RB)	D	С	В

Exo Ankle	Description	
NV-ALXA-2124	Exo Ankle, 21-24cm	
NV-ALXA-2530	Exo Ankle, 25-30cm	



Endo Ankle	Description	
NV-ENA-2124	Endo Ankle, 21-24cm	
NV-ENA-2530	Endo Ankle, 25-30cm	



Description
Alignable Exo Block Kit, 21-24cm
Alignable Exo Block Kit, 25-26cm
Alignable Exo Block Kit, 27-30cm



Growth Plate Kit	Description
NV-GPK-7	Growth Plate Kit, 7mm
NV-GPK-14	Growth Plate Kit, 14mm
NV-GPK-21	Growth Plate Kit, 21mm
NV-GPK-28	Growth Plate Kit, 28mm

Exo Pyramid Tool Kit	Description	
NTS-EXPK-30	Exo Pyramid Tool Kit, 30mm	



Hardware	Description	
NCP-AP-SH	Axial Pin, Short, 22-24cm	
NCP-AP-L	Axial Pin, Long, 25-30cm	
NCP-APS	Axial Pin Screw	
NTS-S10-25	Exo Mounting Bolt, M10 x 25mm	
NV-B10-35	Exo Mounting Bolt, M10 x 35mm	
NV-B10-45	Exo Mounting Bolt, M10 x 45mm	
NTS-RBK	Pyramid Tool Retaining Bolt Kit (4pc), M6 x 14mm	

Feet - College Park - Venture



Odyssey® K2

The Odyssey K2 enables the user to walk comfortably and negotiate everyday obstacles such as stairs, curbs and uneven surfaces.

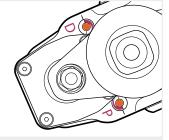
A unique, curved hydraulic cylinder allows independent adjustment of plantar flexion and dorsiflexion via easily accessible dual Stride Control™ dials. The hydraulic ankle, which works in tandem with the Intelliweave® keel, improves the user's posture, knee stability, and comfort, especially when negotiating slopes.

CES CPI F14: Use this code to read the Odyssey K2 clinical evaluation summary on the Steeper website.

Features and Benefits

- Low profile hydraulic foot/ankle combination
- Hydraulic ankle increases ground contact throughout stance, enhancing knee stability while acting to reduce socket interface forces
- Intelliweave® composite foot base provides controlled energy return and a flexible heel
- 12° of smooth hydraulic motion
- Easily accessible, independently adjustable hydraulic valves for tuning in clinic





One pivot angle

Customisable Stride Control®

Cosmetics



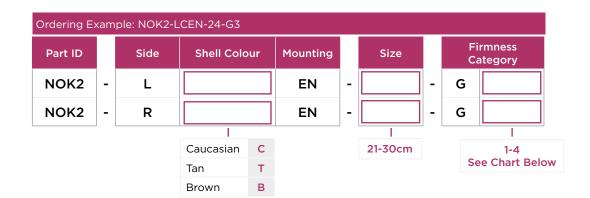
Solid toe foot shell

Ordering Information

Trial Period - This foot has a 30 day trial period.

Impact Level Descriptions

Low: Daily activities include mostly level ground walking, moving around the home and the community.



Firmness Category					
Weight (kg)	0-63	64-81	82-100	101-136	
Size (cm)	21-30 2			25-30	
Low - Moderate Impact	1	2	3	4	

CPI Spectra Sock	Size (cm)
NV-SS-2124	21-24
NV-SS-2526	25-26
NV-SS-2730	27-30
NV-SSK-2124	21-24 (6 pack)
NV-SSK-2526	25-26 (6 pack)
NV-SSK-2730	27-30 (6 pack)

Feet - College Park - Odyssey K2



Spare Parts Ordering Information

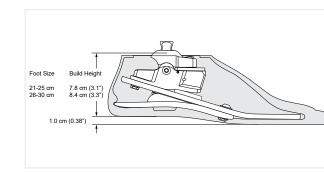
Foot Shell	Size (cm)	
NCS-S ■ ●-▲	21-30	
= "L" or "R" for = Colour (C = 0 = Foot size in 0	Caucasian, T = Tan, I	B = Brown)
Shelltread	Size (cm)	
NCS-T ■ N-▲	21-30	un



Product Specification

Neutral

Mounting	Sizes	Weight L	_imit	Build Height
Endo (ID)	21-24cm	100kg	9	7.8cm
Endo (IP)	25-30cm	136kg	9	8.4cm
Impact Level	Weight of Unit	Warranty		Foot Shell
LMH	744g Size 26 inc. foot shell	2 years Foot shell - 6 months		T B Standard width



Odyssey® K3

K3

The Odyssey K3 utilises the patented curved hydraulic ankle as well as a higher frequency carbon fibre foot base for increased dynamic response. The angular positioning and robust ankle housing are specifically designed to support moderate activity users who change terrain and speed regularly.

The combination of smooth hydraulics and a dynamic foot base increases ground contact, which reduces socket interface pressures and enhances knee stability. The Odyssey K3 performs exceptionally in a wide range of activities, including city walking and multiterrain hiking.

Features and Benefits

- Low-profile, curved hydraulic ankle
- Robust ankle housing combined with a carbon composite keel and angular positioning designed for moderate impact users
- Easily accessible, independently adjustable hydraulic valves for tuning in clinic
- 12° of smooth hydraulic motion (3° dorsiflexion, 9° plantarflexion)



Cosmetics



ot angle Customis Control®

Solid toe foot shell

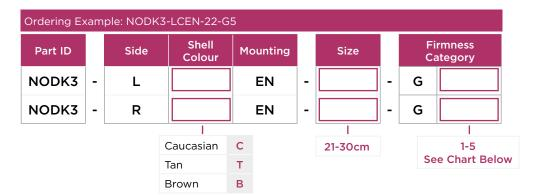
Ordering Information

Trial Period - This foot has a 30 day trial period.

Impact Level Descriptions

Low: Daily activities include mostly level ground walking, moving around the home and the community.

Moderate: Daily activities include up to unlimited walking, climbing stairs and occasional moderate lifting (this does not include running).



Firmness Category				
Weight (kg)	0-63	64-81	82-100	101-125
Size (cm)	21-30			
Low Impact	1	2	3	4
Moderate Impact	2	3	4	5

Spare Parts Ordering Information

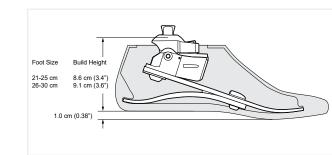
Foot Shell	Size (cm)		
NHZ-S ■ ● - ▲	21-30		
= "L" or "R" for = Colour (C = C	aucasian, T = T	an, <mark>B</mark> = E	Brown)
Shelltread	Size (cm)		
NILIZ T NI A	21.70		The same of the sa

CPI Spectra Sock	Size (cm)
NHZ-SS-2125	21-25cm
NHZ-SS-2630	26-30cm
NHZ-SSK-2125	21-25cm (6 pack)
NHZ-SSK-2630	26-30cm (6 pack)



Product Specification

Mounting	Weight Limit	Sizes	Weight of Unit
Endo (IP)	125kg	21-30cm	750g Size 26 inc. foot shell
Impact Level	Build Height	Warranty	Foot Shell
LMH	8.6-9.1cm	3 years Foot shell - 6 months	C T B Standard Width



Velocity[®]

Delivering a lower profile than the Soleus, the upgraded Velocity features coupled toe springs that work together to provide a similarly progressive and smooth roll-over.

Velocity is a high-performance, low maintenance foot that is simple to align and set up. The additional inserts provided allow fine tuning of the foot function.

CES CPI F10: Use this code to read the Velocity clinical evaluation summary on the Steeper website.

Features and Benefits

- Low-profile Integrated Spring Technology (IST)
- Multi-axial function
- Intelliweave® composite to bring maximum strength and
- Easily adjustable tuning with three different heel wedges and a toe wedge provided





Cosmetics





Solid toe foot shell

Ordering Information

These devices do not have a trial period as standard. If you wish to discuss the Velocity please contact your local product manager for advice prior to placing your order.

Impact Level Descriptions

Low: Daily activities include mostly level ground walking, moving around the home and the community.

Moderate: Daily activities include up to unlimited walking, climbing stairs and occasional moderate lifting (this does not

High: Daily activities include fast walking, jogging, running, lifting heavy objects and/or recreational sports.



Firmness Category					
	Sizes 25-26cm		Sizes 27-30cm		
Weight (kg)	Low - Mod Impact	High Impact	Low - Mod Impact	High Impact	
0-45	1	1	1	1	
46-54	1	2	1	2	
55-63	1	2	1	2	
64-72	2	3	1	2	
73-81	2	3	2	3	
82-91	3	4	2	3	
92-100	4	5	3	4	
101-113	5	6	4	5	
114-125	-	-	5	6	

Spare Parts Ordering Information

Feet - College Park - Velocity

Foot Shell	Size (cm)
NV-S ■ • - ▲ •	25-30

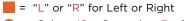


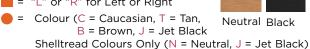
CAP	Size (cm)
NV-C -2526	25-26
NV-C -2730	27-30



Shelltread	Size (cm)
NV-T ■ • - ▲ •	25-30







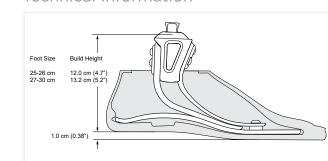


 \triangle = Foot size in cm (25-30)

= N = Narrow, W = Wide

Product Specification

Mounting	Sizes		Weight Limit	Build Height
	25-26cm		113kg	12cm
Endo (IP)	27-30cm		125kg 13.2cm	
Weight of Unit	Impact Level	Warranty	Foot Shell	
631g Size 26 inc. foot shell	МН	3 years Foot shell - 6 months	C T B J Caucasian, Tan, Brown or Jet Black Narrow wide wi	



The Terrain foot was created to achieve anatomical ankle motion and energy return in a low-profile design. College Park use their tri-axial technology expertise in a new way. Versatile and service-free, the Terrain features a carbon fibre base and permanent bumpers inside the ankle housing for a progressive, comfortable response during low to high impact activities.

Waterproof* (fresh water only)



*Waterproof note: Following exposure to chlorinated water, rinse immediately with fresh water and dry.

Features and Benefits

- Tri-axial motion, a unique method achieving full movement on all three planes
- A more nautral feel due to its anatomical ankle position and pivot point
- Supported anatomical ankle motion and flexible platform for uneven ground compliance and a balanced energy return
- Maintenance free
- Waterproof* (fresh water only)





Ordering Information

Trial Period - This foot has a 30 day trial period.

Impact Level Descriptions

Moderate: Daily activities include up to unlimited walking, climbing stairs and occasional moderate lifting (this does not include running).

High: Daily activities include fast walking, jogging, running, lifting heavy objects and/or recreational sports.



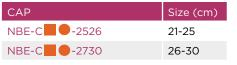
	Weight (kg)	Sizes (cm)	Low/ Mod	High
	0-65		1	2
	65-82		2	3
-	82-100	21-30	3	4
	101-125		4	5
	126-150		5	6
	151-166	26-30	7	7

Spare Parts Ordering Information



Foot Shell	Size (cm)
NHZ-S ■ • - ▲	21-30







NHZ-HWK-2630	26-30
CPI Spectra Sock	Size (cm)
NHZ-SS-2125	21-25
NHZ-SS-2630	26-30

21-25

= "L" or "R" for Left or Right

= Colour (C = Caucasian, T = Tan, B = Brown, J = Jet Black) ▲ = Foot size in cm (21-30)

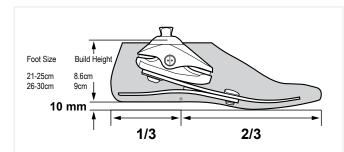
Shelltre	Shelltread			
NHZ-T	N-A		21-30	
	Neutral			

NHZ-SSK-2125	21-25 (6 pack)
NHZ-SSK-2630	25-26 (6 pack)

NHZ-HWK-2125

Product Specification

Mounting	Sizes	Weight Limit		Build Height
F (ID)	21-30cm	21-25cm	149 kg	8.6 cm
Endo (IP)		26-30cm	166 kg	9 cm
Weight of Unit	Impact Level	Warranty	Foot Shell	
815 g Size 26 inc.	МН	3 years foot shell - 6 months	C T B Caucasian, Ta Brown or Jet B	



2

3

Orbit®

The Orbit foot was designed to provide smooth rotation and rollover. College Park's unique, built-in torsion feature offers a total rotation range of 40° within an incredibly low profile. The Orbit incorporates College Park's composite expertise in a carbon fibre design to provide efficient energy return, which can improve comfort during sports, including golf or tennis.

Waterproof* (fresh water only)



*Waterproof note: Following exposure to chlorinated water, rinse immediately with fresh water and dry.

Features and Benefits

- Adjustable torsion with integrated adapter giving a total rotation range of +/- 20°
- Effective energy return
- Low profile design
- Strong carbon fibre base provides a dynamic response during low to high impact activities
- Waterproof* (fresh water only)





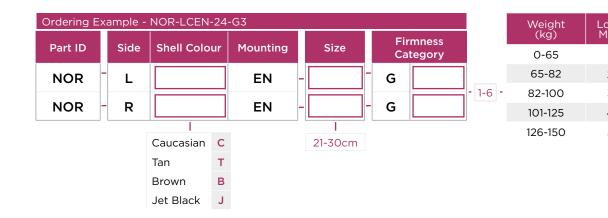
Ordering Information

Trial Period - This foot has a 30 day trial period.

Impact Level Descriptions

Moderate: Daily activities include up to unlimited walking, climbing stairs and occasional moderate lifting (this does not include running).

High: Daily activities include fast walking, jogging, running, lifting heavy objects and/or recreational sports.



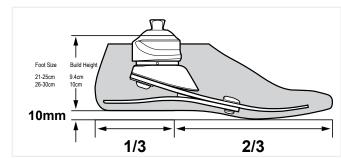
Spare Parts Ordering Information





Product Specification

Mounting	Sizes	Build Height		Weight Limit	
Endo (IP)	21-30cm	21-25cm 26-30cm	9.4 cm	150	
Weight of Unit	Impact Level	Warranty		Foot Shell	
895g Size 26 inc. foot shell	МН	3 years foot shell - months	- Cauc	T B J asian, Tan, or Jet Black	Standard Width



1

2

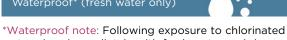
3

Designed for superior comfort and rotation for all types of activities. The Voyager allows users to experience a more natural feel with its vertical shock absorption, built-in torsion adapter and responsive springs. Constructed with carbon fibre and College Park's Intelliweave® composites, the Voyager provides a comfortable and natural walking style.

Waterproof* (fresh water only)



water, rinse immediately with fresh water and dry.







Features and Benefits

High level of energy return

Waterproof* (fresh water only)

• Up to 150kg patient weight limit**

• Integrated torsion adapter gives +/- 20° of rotation

reducing impact and socket pressures

Vertical shock absorption allows for 10mm of movement,

Integrated torsion adapter Vertical shock unit for +/- 20° rotation





Ordering Information

Trial Period - This foot has a 30 day trial period.

Impact Level Descriptions

Moderate: Daily activities include up to unlimited walking, climbing stairs and occasional moderate lifting (this does not include running).

High: Daily activities include fast walking, jogging, running, lifting heavy objects and/or recreational sports.



Spare Parts Ordering Information





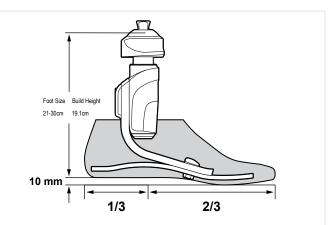
Wedge Kit	Size (cm)
NVY-HWK-2125	21-25
NVY-HWK-2630	26-30



CPI Spectra Sock	Size (cm)
NHZ-SS-2125	21-25
NHZ-SS-2630	26-30
NHZ-SSK-2125	21-25 (6 pack)
NHZ-SSK-2630	25-26 (6 pack)

Product Specification





40

Feet - College Park - Soleus

Soleus®

The Soleus foot integrates multiple composite springs through a tough, flexible plantar ligament. This unique design works consistently across a variety of activity levels. Multiple springs work together to maximise range of motion and balance shock absorption with very efficient energy return and superior compliance.

CES CPI F06: Use this code to read the Soleus clinical evaluation summary on the Steeper website.

Waterproof*



*Waterproof note: Following exposure to chlorinated water, rinse immediately with fresh water and dry.

Features and Benefits

- Efficient energy return
- Waterproof design
- Integrated Spring Technology (IST)
- Polycentric ankle motion
- Vertical shock absorption
- Multi-axial compliance



Alternate housing options available: Gold, Silver, Perfect Pink, Midnight Black.

Cosmetics





CAP

Solid toe foot shell

Note: Please see the following page for Soleus spare parts ordering information.

Ordering Information

Trial Period - This foot has a 30 day trial period.

Impact Level Descriptions

Moderate: Daily activities include up to unlimited walking, climbing stairs and occasional moderate lifting (this does not

High: Daily activities include fast walking, jogging, running, lifting heavy objects and/or recreational sports.

Note: Please see the following page for Soleus spare parts ordering information.



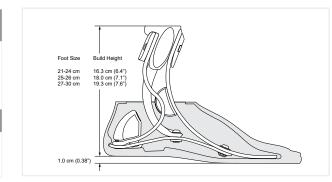
Firmness Category						
Weight	ght Sizes 21-24cm		Sizes 25-26cm		Sizes 27-30cm	
(kg)	Moderate Impact	High Impact	Moderate Impact	High Impact	Moderate Impact	High Impact
0-45	11	12	12	12	11	12
46-54	12	33	12	32	11	12
55-63	33	34	32	33	12	32
64-72	34	54	33	54	32	33
73-81	54	55	54	55	33	34
82-91	55	55	55	75	34	54
92-100	55	-	75	76	54	55
101-113	-	-	76	76	55	55
114-125	-	-	-	-	55	55

Product Specification

Sizes	Weight Limit	Build Height	Weight of Unit
21-24cm	100kg	16.3cm	667æ
25-26cm	113kg	18cm	667g Size 26 inc.
27-30cm	125kg	19.3cm	foot shell
Impact Level	Warranty	Foot Shell	
МЦ	3 years	CTB	D

Brown or Jet Black Wide width

months



Soleus®

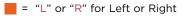
Spare Parts Ordering Information

Foot Shell	Size (cm)
NV-S■●-▲N	21-30
NV-S ■ ● - ▲ W	24-30



- = "L" or "R" for Left or Right = Colour (C = Caucasian, T = Tan,
- B = Brown, J = Jet Black) ▲= Foot size in cm (21-30) N = Narrow, W = Wide

Shelltread	Size (cm)
NV-T■●-▲N	21-30
NV-T ■ ● - ▲ W	24-30



- = Colour (N = Neutral, J = Jet Black)
- \triangle = Foot size in cm (21-30) N = Narrow, W = Wide







1 N4HPA-T

2 N4HPAR-T

4 NTI-400B



Weight Limit

136kg

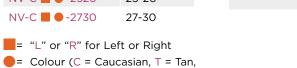
136kg

166kg

CAP	Size (cm)
NV-C ■ 0 -2124	21-24
NV-C ■ ● -2526	25-26
NV-C ■ - 2730	27-30








CPI Spectra Sock	Size (cm)
NSO-SS-2126	21-26
NSO-SS-2730	27-30
NSO-SSK-2126	21-26 (6 pack)
NSO-SSK-2730	27-30 (6 pack)

B = Brown, J = Jet Black)





Description

4-Hole Male Pyramid Adapter, Standard, Titanium

4-Hole Male Pyramid Adapter, Rotatable, Titanium

Titanium 4 Hole Pyramid

3 NTI-460TRM 4-Hole Clamping Base With 166kg Pyramid



The Accent IP allows users to adjust the heel height up to 5cm with a simple push of a button, giving them complete control over their footwear choices in a low-maintenance package.

A cosmetically appealing foot, the Accent IP is provided with a contoured, soft ankle fairing that locks into the shell and prevents cosmetic buckling when the foot is adjusted at various heights.

This version includes an integrated pyramid for a quick and easy connection to standard 30mm pylon pyramid systems. The Accent's balance of dynamic response and compliance make it a great choice for a vast array of low to moderate intensity activities.

CES CPI F04: Use this code to read the Accent IP clinical evaluation summary on the Steeper website.

Features and Benefits

- User adjustable heel height with up to 5cm range and 13 increments of adjustment
- Easy to operate height adjustment button located in the ankle, available in a choice of 2 locations - medial or
- Ankle fairing provides superior cosmetic finishing
- Suitable for a range of shoe styles







Heel height adjustment button Available on Medial or Lateral Side

Cosmetics

The Accent IP's bonded sandal toe foot shell is reinforced with Impact Dispersion Technology™. The Ankle Fairing interlocks with the foot shell and conforms to both Endo and dynamic pylons. The foot shell and ankle fairing are anatomically designed for use with a skin to produce a natural finish.





Sandal toe

Ankle fairing

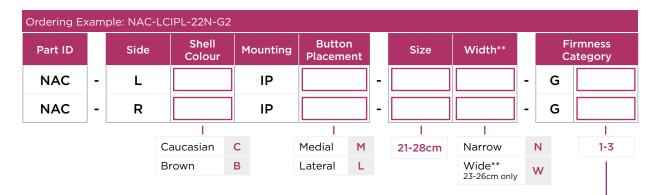
Ordering Information

Trial Period - This foot has a 30 day trial period.

Impact Level Descriptions

Low: Daily activities include mostly level ground walking, moving around the home and the community.

Moderate: Daily activities include up to unlimited walking, climbing stairs and occasional moderate lifting (this does not include running).



Firmness Category						
Weight (kg)	0-54	55-63	64-72	73-81	82-100	101-113
Size (cm)			21-28			25-28
Low Impact	1	1	2	2	3	3
Moderate Impact	1	2	2	3	3	3

Spare Parts Ordering Information

Shelltread	Size (cm)	
NAC-T ■ N- ▲N	21-28	
NAC-T ■ N- ▲ W	23-26	whi
= "L" or "R" for I		
= Foot size in cr	n	Neutral



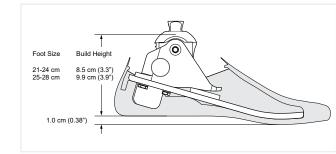
	7 tilitie i dilili			
Left		Right	Description	
	NAC-FLC-2124	NAC-FRC-2124	Caucasian, 21-24cm	
	NAC-FLC-2526	NAC-FRC-2526	Caucasian, 25-26cm	
	NAC-FLC-2728	NAC-FRC-2728	Caucasian, 27-28cm	
	NAC-FLB-2124	NAC-FRB-2124	Brown, 21-24cm	
	NAC-FLB-2526	NAC-FRB-2526	Brown, 25-26cm	
	NAC-FLB-2728	NAC-FRB-2728	Brown, 27-28cm	

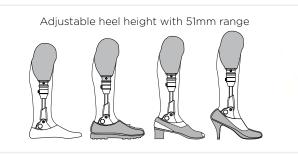
Product Specification

N = Narrow (21-28),

W = Wide (23-26)

Mounting	Sizes	Weight Limit	Weight of Unit	Build Height	Impact Level	Warranty	Foot Shell
Endo (ID)	21-24cm	100kg	608g	8.5-		2	C B
Endo (IP)	25-28cm	113kg	Size 26 inc. foot shell	9.9cm	LMH	2 years	Caucasian Narrow or or Brown Wide width





This foot, like the Accent IP, allows users to adjust the heel height up to 5cm with a simple push of a button, giving them complete control over their footwear choices in a lowmaintenance package.

A cosmetically appealing foot, the Accent DP is provided with a contoured, soft ankle fairing that locks into the shell and prevents cosmetic buckling when the foot is adjusted at various heights.

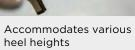
This version uses an integrated dynamic pylon to provide a dynamic response, making it a great choice for a vast array of low to moderate intensity activities.

CES CPI F05: Use this code to read the Accent DP clinical evaluation summary on the Steeper website.

Features and Benefits

- Integrated dynamic pylon
- User adjustable heel height up to 5cm range
- Easy to operate height adjustment button
- Ankle fairing provides superior cosmetic finishing
- Suitable for a range of shoe styles







Heel height adjustment button Available on Medial or Lateral Side

Cosmetics





Ankle fairing

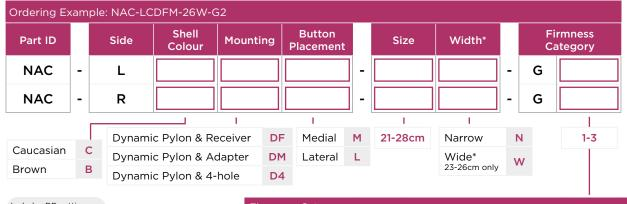
Ordering Information

Trial Period - This foot has a 30 day trial period.

Impact Level Descriptions

Low: Daily activities include mostly level ground walking, moving around the home and the community.

Moderate: Daily activities include up to unlimited walking, climbing stairs and occasional moderate lifting (this does not include running).

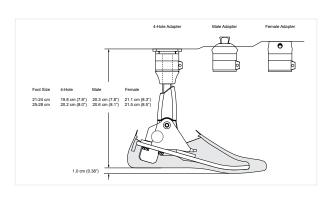


Includes DP cutting
tool, ankle fairing and
dynamic pylon adapter
attachment option
selected.

Firmness Category						
Weight (kg)	0-54	55-63	64-72	73-81	82-100	101-113
Size (cm)			21-28			25-28
Low Impact	1	1	2	2	3	3
Moderate Impact	1	2	2	3	3	3

Product Specification

Mounting	Sizes	Weight Limit	Weight of Unit
Dynamic	21-24cm	100kg	681g Size 24 inc. foot shell
Pylon (DP)	25-28cm	113kg	761g Size 26 inc. foot shell
Build Height	Impact Level	Warranty	Foot Shell
19.8- 21.5cm	IM	2 years	C B Narrow or Brown Wide width



Jynamic F	ylon Adapter		
Maximum	Clearance		
	4-Hole	Male	Female
25-28 cm	40.3 cm	40.7 cm	41.5 cm
21-24 cm	39.8 cm	40.3 cm	41.1 cm
Dynamic F	^{39.8 cm} Pylon Adapter Clearance	40.3 cm	41.1 cm
Dynamic F	Pylon Adapter	40.3 cm Male	41.1 cm
Dynamic F	Pylon Adapter Clearance		

See Next Page for More Spare Parts Information

Sandal toe

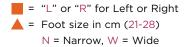
Accent® DP

Spare Parts Ordering Information

Mounting Adapters	Description
NDP-SA-2124	DP Sleeve Adapter, 21-24cm
NDP-SA-2530	DP Sleeve Adapter, 25-30cm
NDP-ESAS-2124	DP Extension Adapter, Short, 6mm, 21-24cm
NDP-ESAS-2530	DP Extension Adapter, Short, 6mm, 25-30cm
NDP-ESAL-2124	DP Extension Adapter, Long, 25mm, 21-24cm
NDP-ESAL-2530	DP Extension Adapter, Long, 25mm, 25-30cm
NDP-FPA-2124	DP Female Pylon Adapter, 21-24cm
NDP-FPA-2530	DP Female Pylon Adapter, 25-30cm
NDP-MPA-2124	DP Male Pylon Adapter, 21-24cm
NDP-MPA-2530	DP Male Pylon Adapter, 25-30cm
NDP-4HPA-2124	DP 4-Hole Pylon Adapter, 21-24cm
NDP-4HPA-2530	DP 4-Hole Pylon Adapter, 25-30cm

Shelltread	Size (cm)
NAC-T ■ N- ▲N	21-28
NAC-T ■ N- ▲ W	23-26








Ankle Fairing	Description
NAC-F ■ C-2124	Caucasian, 21-24cm
NAC-F ■ C-2526	Caucasian, 25-26cm
NAC-F C -2728	Caucasian, 27-28cm
NAC-F ■ B-2124	Brown, 21-24cm
NAC-F ■ B-2526	Brown, 25-26cm
NAC-F ■ B-2728	Brown, 27-28cm

= "L" or "R" for Left or Right



Freedom Pacifica LP®

★ ♣ K3

The Pacifica LP offers proven performance in an ultra-low profile design, which requires less than 50mm of clearance for most commonly used sizes. The split-keel design provides stability-enhancing inversion and eversion as well as being lightweight and durable.

Water-resistant*



*Water-resistant: Safe for contact with water and occasional submersion. Rinse immediately with fresh water and dry following exposure to water, particularly salt or chlorinated.

Features and Benefits

- Ultra low build height
- · Integral male pyramid
- Split keel design
- Foot lies within the foot shell to improve cosmetic finishing
- Available in 9 stiffness categories

Cosmetics





Foot shell

Sandal toe: sizes 22-28 only

Canaina IP

Ordering Information

Trial Period - This foot has a 30 day trial period on sizes 23-30 and categories 2-8 only.

Impact Level Descriptions

Low: Daily activities include mostly level ground walking, moving around in the home and the community.

Moderate: Daily activities include up to unlimited walking, climbing stairs and occasional moderate lifting (this does not include running).

High: Daily activities include fast walking, jogging, running, lifting heavy objects and/or recreational sports.

Note: Although the 'high' impact level states 'running' as an appropriate activity, the Pacifica LP is not ideal for running.

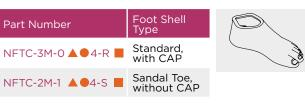
Ordering Exan	nple - NFS4	526L				
Part Number	Category	Siz	ze (22-31)	Left/Right		
NFS4	5	26		L		
Sandal Toe Ordering Example - NFS4526SL						
Part Number	Category	Size	Sandal	Left/Right		

Includes foot shell and Spectra Sock

Category Selection						
Weight (kg)		Impact Level				
	Low	Mod	High			
44-52	1	1	2			
53-59	1	2	3			
60-68	2	3	4			
69-77	3	4	5			
78-88	4	5	6			
89-100	5	6	7			
101-116	6	7	8			
117-130	7	8	9			
131-147	8	9	-			
148-166	9	-	-			

Spare Parts Ordering Information

Feet - PROTEOR - Freedom Pacifica LP



Cosmetic Attachment Plate

NCAP-3M-PO- 4-



Spare Parts Ordering Guide

- ▲ = Size in cm (22-31 = Regular, 22-28 = Sandal Toe)
- = Skin Tone (L = Light, M = Medium, D = Dark)
- = "L" or "R" for Left or Right

Spectra® Sock	Colour	Size (cm)	Sock Size (cm)
NS0-NPS-20030-00	В	22-25	30
NS0-NPS-20035-00	В	26-28	35
NS0-NPS-20040-00	В	29-31	40

Colours: B = Black

Bumper Kit	Size (cm)
NKIT-00-11323-00	22-25
NKIT-00-11324-00	26-28
NKIT-00-11325-00	29-31

Build Height

Product Specification

Weight Limit	Impact Level	Weight of Unit	Sizes (cm)	Build Height (cm)	Warranty
166kg	LMH	465g Size 25cm	22-31	4.7 Size 25cm	3 years Foot shell - 6

Build Height and We	ight	
Size (cm)	Build Height (cm)	Foot inc. Shell
22-25	4.7	465g
26-28	5	570g
29-31	6	760g

Freedom Highlander®

⅓ ♣ K3

Engineered for active amputees who require a lower build height foot, the Highlander foot provides a smooth gait and excellent energy return. The split-keel provides stability on uneven terrain by enhancing inversion and eversion. Many transfemoral amputees prefer this foot because of its ideal balance of stability and dynamic response.

Water-resistant*



*Water-resistant: Safe for contact with water and occasional submersion. Rinse immediately with fresh water and dry following exposure to water, particularly salt or chlorinated.

Features and Benefits

- Low build height with integral male pyramid
- Split keel design for excellent inversion/eversion
- Weight limit 166kg
- Available in 9 stiffness categories

Cosmetics





Mid profile foot shell Sandal toe: sizes 22-28cm only



Ordering Information

Trial Period - This foot has a 30 day trial period on sizes 23-30 and categories 2-8 only.

Impact Level Descriptions

Low: Daily activities include mostly level ground walking, moving around in the home and the community.

Moderate: Daily activities include up to unlimited walking, climbing stairs and occasional moderate lifting (this does not include running).

High: Daily activities include fast walking, jogging, running, lifting heavy objects and/or recreational sports.

Ordering Exam	ple - NFS3526L		
Part Number	Category	Size (22-31)	Left/Right
NFS3	5	26	L

Sandal Toe Or	dering Exar	mple - N	FS3526SL	
Part Number	Category	Size	Sandal Toe	Left/Right
NFS3	5	26	S	L

Includes foot shell and Spectra Sock

Category Selection - Highlander					
Weight (kg)	Impact Level				
	Low	Mod	High		
44-52	1	1	2		
53-59	1	2	3		
60-68	2	3	4		
69-77	3	4	5		
78-88	4	5	6		
89-100	5	6	7		
101-116	6	7	8		
117-130	7	8	9		
131-147	8	9	-		
148-166	9	-	-		

Product Specification

_	Weight Limit	Impact Level	Weight of Unit	Sizes (cm)	Build Height (cm)	Warranty
	166kg	LMH	470g Size 25cm	22-31	10.8 (size 25)	3 years Foot shell -

Spare Parts Ordering Information

Feet - PROTEOR - Freedom Highlander

Part Number

Foot Shell Type

NFTC-3M-0 4-R Standard, with CAP

NFTC-2M-1 4-S Sandal Toe, without CAP





Spare Parts Ordering Guide

▲ = Size in cm (22-31 = Regular, 22-28 = Sandal Toe)

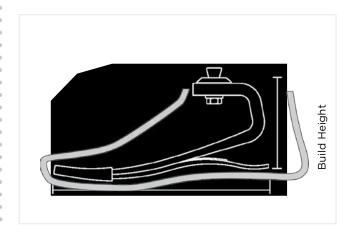
= Skin Tone (L = Light, M = Medium, D = Dark)

= "L" or "R" for Left or Right

Spectra* Sock	Colour	Size (cm)	Sock Size (cm)
NSO-NPS-20030-00	В	22-25	30
NS0-NPS-20035-00	В	26-28	35
NS0-NPS-20040-00	В	29-31	40

Colours: B = Black

Bumper Kit	Size (cm)
NKIT-00-11303-00	22-25
NKIT-00-11304-00	26-28
NKIT-00-11305-00	29-31



Build Height and Weight					
Size (cm)	Build Height (cm)	Foot inc. Shell			
22-25	10.8	470g			
26-28	12.1	590g			
29-31	30	750g			

Freedom Highlander® MAX

★ ♣ K3

The Highlander Max enables the benefits of the Highlander to be made available to amputees over 166kg. With an industry highest weight limit of 226kg, this foot can be used in conjunction with the Heavy Duty Component Kit (NAC 202) to provide a prosthesis to virtually any transtibial amputee.

Water-resistant*



*Water-resistant: Safe for contact with water and occasional submersion. Rinse immediately with fresh water and dry following exposure to water, particularly salt or chlorinated.

Features and Benefits

- Low build height with integral male pyramid
- Split keel design for excellent inversion/eversion
- Available up to weight limit 226kg
- Available in 3 stiffness categories

Cosmetics





Mid profile foot shell Sandal toe: sizes 26-28cm only

Aligh lands

Ordering Information

Note: Highlander Max is a special order item, therefore please allow a 10-14 day lead time. There is no trial on this product.

Impact Level Descriptions

Low: Daily activities include mostly level ground walking, moving around in the home and the community.

Moderate: Daily activities include up to unlimited walking, climbing stairs and occasional moderate lifting (this does not include running).

Ordering Example - NFS31126L						
Part Number	Left/Right					
NFS3	11		26	L		
Sandal Toe Ordering Example - NFS31126SL						
Part Number	Category	Size	Sandal Toe	Left/Right		

Includes foot shell and Spectra* Sock

Category Selection - Highlander MAX (kg)					
166-190kg	10				
191-217kg	11				
218-226kg	12				



Replacement - 4-Prong Connector

NACC-00-20202-00

Product Specification

Weight Limit	Impact Level	Weight of Unit	Sizes (cm)	Build Height (cm)	Warranty
226kg	LMH	590g Size 26cm	26-31	12.1 Size 26cm	1 year Foot shell -

Spare Parts Ordering Information

Feet - PROTEOR - Freedom Highlander MAX







Spare Parts Ordering Guide

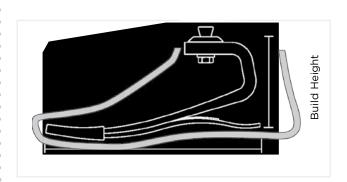
- ▲ = Size in cm (22-31 = Regular, 22-28 = Sandal Toe)
- = Skin Tone (L = Light, M = Medium, D = Dark)
- = "L" or "R" for Left or Right

Spectra® Sock	Colour	Size (cm)	Sock Size (cm)
NSO-NPS-20030-00	В	22-25	30
NSO-NPS-20035-00	В	26-28	35
NS0-NPS-20040-00	В	29-31	40

Colours: B = Black

Bumper Kit	Size (cm)
NKIT-00-11304-00	26-28
NKIT-00-11305-00	29-31

Build Height and Weight					
Size (cm)	Build Height (cm)	Foot inc. Shell			
26-28	12.1	590g			
29-31	30	750g			



Build Height and Weig	d Height and Weight			
Size (cm)	Build Height (cm)	Foot inc. Shel		
22-25	10.8	470g		
26-28	12.1	590g		
29-31	30	750g		

Freedom Agilix™

⅓ ♣ K3

The Agilix[™] is a multi-axial, shock-absorbing flexible foot system designed to manage loading impacts, reduce socket shear forces and improve comfort while walking on uneven terrain. The ultra-lightweight design offers K3 ambulators comfortable performance.

Water-resistant*



*Water-resistant: Safe for contact with water and occasional submersion. Rinse immediately with fresh water and dry following exposure to water, particularly salt or chlorinated.

Features and Benefits

- Vertical shock absorption and carbon fibre flexibility optimised for low to moderate impact K3 ambulators; reduces socket shear forces and improves overall comfort
- Split keel design for increased durability
- Multi-axial function increases ground compliance and stability
- Full-length dynamic heel attached at the toe ensures a seamless roll-over, for superior comfort and a more symmetrical gait
- The low profile and lightweight design of the Agilix allows users to do more and feel less tired at the end of the day

Cosmetics



Sandal toe: sizes 22-28cm only

Ordering Information

Trial Period - This foot has a 30 day trial period on sizes 23-30 and categories 2-8 only.

Impact Level Descriptions

Low: Daily activities include mostly level ground walking, moving around in the home and the community.

Moderate: Daily activities include up to unlimited walking, climbing stairs and occasional moderate lifting (this does not include running).

Ordering Example - NF15122L						
Part Number	oer Category		Size (22-31)	Left/Right		
NF15	5		22	L		
Sandal Toe Or	Sandal Toe Ordering Example - NF15122SL					
Part Number	Category	Size	Sandal Toe	Left/Right		
NF15	5	22	S	L		

Sandal toe is only available in sizes 22-28.

Includes foot shell and Spectra* Sock

Category Selection				
Weight (kg)	In	Impact Level		
	Low	Mod		
44-52	1	1		
53-59	1	2		
60-68	2	3		
69-77	3	4		
78-88	4	5		
89-100	5	6		
101-116	6	7		
117-130	7	8		
131-147	8	9		
148-166	9	-		

Spare Parts Ordering Information

Feet - PROTEOR - Freedom Agilix



Spare Parts Ordering Guide				
▲ = Size in cm (22-31 = Regular, 22-28 = Sandal Toe)				
= Skin Tone (L = Light, M = Medium, D = Dark)				
= "L" or "R" for Left or Right				

Spectra® Sock	Colour	Size (cm)	Sock Size (cm)
NS0-NPS-20030-00	В	22-25	30
NSO-NPS-20035-00	В	26-28	35
NSO-NPS-20040-00	В	29-31	40

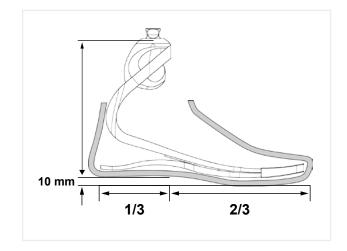
Colours: B = Black

Bumper Kit	Size (cm)
NKIT-00-11363-00	22-25
NKIT-00-11364-00	26-28
NKIT-00-11365-00	29-31

Product Specification

Weight Limit	Impact Level	Weight of Unit	Sizes (cm)	Build Height (cm)	Warranty
166kg	LM	515g	22-31	14.3 Size 25cm	3 years Foot shell - 6 months

Build Height and Weight				
Size (cm)	Build Height (cm)	Foot inc. Shell		
22-25	14.3	553g		
26-28	16.1	609g		
29-31	17.2	772g		



Ideal for active users, the Sierra foot ensures a smoother gait without the energy loss typically associated with other shock absorbing systems. Its unique angle-top design increases the length of the carbon fibre spring, which maximises energy return and flexibility. The split-keel provides excellent inversion/eversion, allowing amputees to walk with confidence on uneven terrain.

CES FRE F02: Use this code to read the Sierra clinical evaluation summary on the Steeper website.

Water-resistant*



*Water-resistant: Safe for contact with water and occasional submersion. Rinse immediately with fresh water and dry following exposure to water, particularly salt or chlorinated.

Features and Benefits

- Full length heel ensures exceptionally smooth gait
- Split-keel design
- Integral male pyramid
- Available in 9 stiffness categories

Cosmetics





Sandal toe: sizes Mid profile foot shell 22-28 only

Ordering Information

Trial Period - This foot has a 30 day trial period on sizes 23-30 and categories 2-8 only.

Impact Level Descriptions

Ordering Example - NES15261

Low: Daily activities include mostly level ground walking, moving around in the home and the community.

Moderate: Daily activities include up to unlimited walking, climbing stairs and occasional moderate lifting (this does not include running).

High: Daily activities include fast walking, jogging, running, lifting heavy objects and/or recreational sports.

Part Number	5 ,		Size (22-31)	Left/Right	
NFS1			26	L	
Sandal Toe Ordering Example - NFS1526SL					
Part Number	Category	Size	Sandal	Left/Right	

Sandal toe is only available in sizes 22-28. Includes foot shell and Spectra Sock

Category Selection				
Weight (kg)	ı	Impact Level		
	Low	Mod	High	
44-52	1	1	2	
53-59	1	2	3	
60-68	2	3	4	
69-77	3	4	5	
78-88	4	5	6	
89-100	5	6	7	
101-116	6	7	8	
117-130	7	8	9	
131-147	8	9		
148-166	9			

Product Specification

Weight Impact Weight of Unit Sizes Cm) Weight Limit Level Of Unit Cm) Build Height (cm)	anty
---	------



Spare Parts Ordering Information

Feet - PROTEOR - Freedom Sierra

Part Number	Foot Shell Type	
NFTC-3M-0 ▲ ● 4-R ■	Standard, with CAP	
NFTC-2M-1 ▲ ●4-S ■	Sandal Toe, without CAP	

Cosmetic Attachment Plate NCAP-3M-PO-▲ ● 4-■



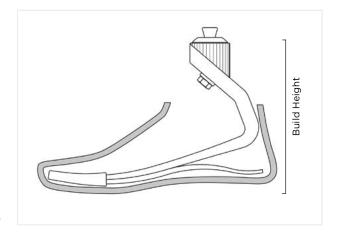
Spare Parts Ordering Guide

- ▲ = Size in cm (22-31 = Regular, 22-28 = Sandal Toe)
- = Skin Tone (L = Light, M = Medium, D = Dark)
- = "L" or "R" for Left or Right

Spectra® Sock	Colour	Size (cm)	Sock Size (cm)
NSO-NPS-20030-00	В	22-25	30
NSO-NPS-20035-00	В	26-28	35
NSO-NPS-20040-00	В	29-31	40

Colours: B = Black

Bumper Kit	Size (cm)
NKIT-00-11353-00	22-25
NKIT-00-11354-00	26-28
NKIT-00-11355-00	29-31



Build Height and Weight			
Size (cm)	Build Height (cm)	Foot inc. Shell	
22-25	14.6	515g	
26-28	17.2	640g	
29-31	18.7	750g	

Freedom DynAdapt™

★ ♣ K3-K4

The carbon fibre DynAdapt foot is easy to fit and cover with a cosmesis thanks to its slim profile and anatomical design. The full-length split keel provides a smooth, uninterrupted roll-over from heel-strike to toe-off, as well as the medial/lateral compliance needed for good stability on uneven terrain. The advanced composite laminate delivers a high cycle fatigue in a design that also gives a high energy return.

CES FRE F07: Use this code to read the DynAdapt clinical evaluation summary on the Steeper website.

Water-resistant*



*Water-resistant: Safe for contact with water and occasional submersion. Rinse immediately with fresh water and dry following exposure to water, particularly salt or chlorinated.

Features and Benefits

- Slim profile, carbon fibre foot system with a slender, anatomical design
- Multi-axial function for maximum comfort
- Full length split keel gives an uninterrupted rollover with good compliance and a dynamic response through to toe-off
- EnduraCore Technology delivers up to 3 times the fatigue life of a standard laminate
- Available in 9 stiffness categories

Cosmetics





Mid profile foot shell Sandal toe: sizes 22-28 only

Ordering Information

Trial Period - This foot has a 30 day trial period on sizes 23-30 and categories 2-8 only.

Impact Level Descriptions

Low: Daily activities include mostly level ground walking, moving around in the home and the community.

Moderate: Daily activities include up to unlimited walking, climbing stairs and occasional moderate lifting (this does not include running).

High: Daily activities include fast walking, jogging, running, lifting heavy objects and/or recreational sports.

Ordering Example - NF10526R			
Part Number	Category	Size (22-31)	Left/Right
NF10	5	26	R

Sandal Toe Or	dering Exar	mple - N	F10526SL	
Part Number	Category	Size	Sandal Toe	Left/Right
NF10	5	26	S	L

Sandal toe is only available in sizes 22-28. Includes foot shell and Spectra Sock.

Category Selection				
Weight (kg)	I	Impact Level		
	Low	Mod	High	
44-52	1	1	2	
53-59	1	2	3	
60-68	2	3	4	
69-77	3	4	5	
78-88	4	5	6	
89-100	5	6	7	
101-116	6	7	8	
117-130	7	8	9	
131-147	8	9	-	
148-166	9	-	-	

Spare Parts Ordering Information

Feet - PROTEOR - Freedom DynAdapt

Part Number	Foot Shell Type	
NFTC-3M-0 ▲ ● 4-R ■	Standard, with CAP	
NFTC-2M-1 ▲ ●4-S ■	Sandal Toe, without CAP	
Spare Parts Ordering 0	Suide	

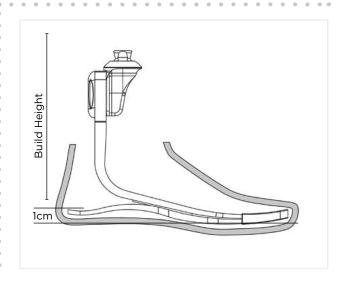
= Size in cm (22-31 = Regular, 22-28 = Sandal Toe)
= Skin Tone (L = Light, M = Medium, D = Dark)

= "L" or "R" for Left or Rig	ght
------------------------------	-----

Spectra® Sock	Colour	Size (cm)	Sock Size (cm)
NSO-NPS-20030-00	В	22-25	30
NSO-NPS-20035-00	В	26-28	35
NS0-NPS-20040-00	В	29-31	40

Colours: B = Black

Bumper Kit	Size (cm)
NKIT-00-11373-00	22-25
NKIT-00-11374-00	26-28
NKIT-00-11375-00	29-31



Product Specification

Weight Limit	Impact Level	Sizes (cm)	Warranty
166kg	LMH	22-31	3 years Foot shell - 6 months

Build Height and Wei	ght	
Size (cm)	Build Height (cm)	Foot inc. Shell
22-25	15.8	535g
26-28	17	635g
29-31	18.2	750g

Freedom Shockwave



The Freedom ShockWave™ incorporates a Spherical Shock Unit (SSU) into the classic Freedom foot design with its proprietary EnduraCore ® hybrid composite technology. The SSU provides both vertical shock absorption and transverse rotation giving everyday and active K3/K4 patients a more natural and comfortable experience.

Water-resistant*



*Water-resistant: Safe for contact with water and occasional submersion. Rinse immediately with fresh water and dry following exposure to water, particularly salt or chlorinated.

• Spherical Shock Unit (SSU) provides ultimate vertical shock absorption at heel strike and also an transverse rotation of +/-15 degrees easing stress and pressure on the residual limb

Features and Benefits

- Full-length heel initiates plantar flexion at heel strike for better ground compliance and maximized energy
- Split keel and heel delivers added motion improving stability, comfort, and confidence on various terrains
- EnduraCore® technology provides ideal strength, flexibility, durability, and high energy return for more natural motion and less fatigue during the day



Split keel and heel for increased inversion/ eversion



(SSU)

Cosmetics



Sandal toe: sizes 23-28cm only

Ordering Information

Trial Period - Please speak to Customer Services or a Steeper Product Manager to organise a trial.

Note: Once the definitive foot has been purchased there is no trial period.

Impact Level Descriptions

Moderate: Daily activities include up to unlimited walking, climbing stairs and occasional moderate lifting (this does not include running).

High: Daily activities include fast walking, jogging, running, lifting heavy objects and/or recreational sports.

Ordering Example - NF20523L				
Part Number	Category	y	Size (23-30)	Left/Right
NF20	5		23	L
Sandal Toe Ordering Example - NF20523SL				
Part Number	Category	Size	Sandal Toe	Left/Right

Includes foot shell, heel bumper kit and Spectra® Sock All foot shells are available in Light, Medium and Dark colours

Category Selection				
Weight (kg)		Impact Level		
	Low	Mod	High	
44-52	1	1	2	
53-59	1	2	3	
60-68	2	3	4	
69-77	3	4	5	
78-88	4	5	6	
89-100	5	6	7	
101-116	6	7	8	
117-130	7	8	-	
131-147	8	-	-	

Description
Regular
Sandal Toe**

^{**}Sandal toe only available in sizes 23-28cm

Spare Parts Ordering Information

Feet - PROTEOR - Freedom Shockwave

Part Number	Foot Shell Type
NFTC-3F-0 ▲ ● 4-R	Regular without CAP
NFTC-2F-1 ▲ ● 4-S ■	Sandal Toe without CAP

Foot	Shell	Ordering	Guide

= Size in cm (23-30 = Regular, 23-28 = Sandal Toe)	
= Skin Tone (L = Light, M = Medium, D = Dark)	

= Side	(R =	Right,	L	=	Left)

Spectra® Sock	Colour	Size (cm)	Sock Size (cm)
NSO-NPS-20030-00	В	22-25	30
NSO-NPS-20035-00	В	26-28	35
NS0-NPS-20040-00	В	29-31	40

Colour: B = Black

Bumper Kit	Size
NKIT-00-11463	23-25 cm
NKIT-00-11464	26-28 cm
NKIT-00-11465	29-30 cm

1/3 2/3

Product Specification

	0001110010101		
Weight Limit	Impact Level	Activity Level	Weight of Unit
147kg	МН	K3/K4	978g Size 26cm
Sizes (cm)		Warranty	
23-30		3 years	ns

Build Height and Weight				
Size (cm)	Build Height (cm)	Foot inc. Shell		
23-25	17.6	897g		
26-28	18.9	978g		
29-30	20	1131g		

The Kinterra Foot/Ankle System combines hydraulics and carbon fibre technology to provide low to moderate impact K3 ambulators a much better walking gait, even when negotiating slopes and undulating terrain.

The hydraulic ankle has 2° of dorsiflexion against a sprung bumper and 10° of planterflexion and subsequent dorsiflexion. The rate of yield of these can be adjusted individually to achieve the most effective and comfortable gait for the user when descending a slope and the carbon fibre keel provides a smoother transition when ascending a slope.

The Dorsi-Assist spring improves ground clearance and makes the transition from a downhill ramp to level ground, with a reduced risk of catching the toe. This device works well when used with microprocessor knees.

CES FRE F05: Use this code to read the Kinterra clinical evaluation summary on the Steeper website.

Water-resistant*



Features and Benefits

- Articulating ankle delivers reduced socket pressures for healthier residual limbs
- Increased ground contact and a more symmetrical gait
- Improved stability and safety, especially on slopes and varied terrain
- Dorsi-Assist spring aids ground clearance in swing phase
- Individual adjustment of dorsi and plantar flexion

Cosmetics



Mid profile foot shell Sandal toe: sizes 22-28 only

entact with water and se immediately with fresh posure to water, particularly

Ordering Information

Trial Period - This foot has a 30 day trial period on sizes 23-30 and categories 2-7 only.

Impact Level Descriptions

Low: Daily activities include mostly level ground walking, moving around in the home and the community.

Moderate: Daily activities include up to unlimited walking, climbing stairs and occasional moderate lifting (this does not include running).

Ordering Example - NROM526L				
Part Number	Category	/	Size (22-31)	Left/Right
NROM	5		26	L
Sandal Toe Ordering Example - NROM526SL				
Salidal 10e Of	dering Exai	ilibie -	INKOM3203L	=
Part Number	Category	Size	Sandal Toe	Left/Right

I	ncludes	foot	shell	and	Spectra*	Soc
---	---------	------	-------	-----	----------	-----

Category Selection			
Weight (kg)	Impact Level		
	Low	Mod	
44-52	1	1	
53-59	1	2	
60-68	2	3	
69-77	3	4	
78-88	4	5	
89-100	5	6	
101-116	6	7	
117-125	7	-	

Spare Parts Ordering Information

Part Number	Foot Shell Type	
NFTC-3M-0 ▲●4-R ■	Standard, with CAP	
NFTC-2M-1 ▲ ●4-S ■	Sandal Toe, without CAP	

Spare Parts Ordering Guide	
▲ = Size in cm (22-31 = Regular, 22-28 = Sandal Toe)	
= Skin Tone (L = Light, M = Medium, D = Dark)	
= "L" or "R" for Left or Right	

Spectra Sock	Colour	Size (cm)	Sock Size (cm)
NSO-NPS-20030-00	В	22-25	30
NSO-NPS-20035-00	В	26-28	35
NS0-NPS-20040-00	В	29-31	40

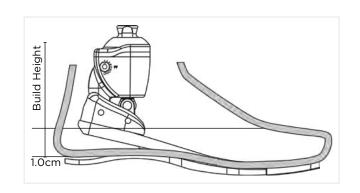
Colours: B = Black

Bumper Kit	Size (cm)
NKIT-00-11333-00	22-25
NKIT-00-11334-00	26-28
NKIT-00-11335-00	29-31

Product Specification

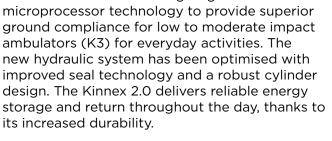
Weight Limit	Impact Level	Sizes (cm)	Warranty
125kg	LMH	22-31	3 years Foot shell - 6 months

Build Height and Weight				
Size (cm)	Build Height (cm)	Foot inc. Shell		
22-25	12	795g		
26-28	12.1	897g		
29-31	12.4	992g		



The Kinnex 2.0 uses cutting-edge

or chlorinated water, immediately rinse with fresh water



*Waterproof note: The Kinnex should not be immersed in salt water or chlorinated water - if exposured to salt water



Features and Benefits

- Sensor-controlled ankle movement reads and processes data at a rate of 200 times per second, and Rapid Response™ valve technology responds at a rate of 5 milliseconds
 - The carbon fibre split heel and keel design provides optimal support and range of motion to reduce internal socket pressure, helping to accommodate obstacles and uneven terrain
- Clinicians can use the GaitLab app to lock the ankle in a neutral position for alignment and calibration, customise the setup of the device, and monitor outcomes using the GaitLab app
- New hydraulic oil reservoir and seal technology for increased oil capacity and longevity
- IP67 rated up to 30 minutes in 1 metre of fresh water
- Dynamic lock provides a firm foundation, and can be engaged/disengaged using the app or via the button panel on the front
- Apparel Assist Mode locks the foot at an angle, making it easier for the user to change clothes or footwear
- When the charge is below 20%, users will be alerted by a soft vibration and low profile light on the button panel
- Up to 2" of heel height adjustment allows users to program up to 100 shoe styles
- 20° plantar flexion and 10° dorsiflexion range of motion means the foot is ideally positioned with the ground
- User App allows the user to make limited fine resistance adjustments

Cosmetics





24-28 only

Ordering Information

Trial Period - Please speak to Customer Services or a Steeper Product Manager to organise a trial.

Note: Once the definitive foot has been purchased there is no trial period.

Impact Level Descriptions

Low: Daily activities include mostly level ground walking, moving around in the home and the community.

Moderate: Daily activities include up to unlimited walking, climbing stairs and occasional moderate lifting (this does not include running).

Ordering Exar				
Part Number	Category	Size (22-31)	Toe Configuration	Left/ Right
NF14	5	26	S	L

Includes foot shell and Spectra® Sock

Category Selection				
Weight (kg)	Impact Level			
	Low	Mod		
44-52	1	1		
53-59	1	2		
60-68	2	3		
69-77	3	4		
78-88	4	5		
89-100	5	6		
101-116	6	7		
117-125	7	-		

Toe Configuration	
Code	Description
Leave Blank	Regular
S	Sandal Toe**

^{**}Sandal toe only available in sizes 24-28cm

Spare Parts Ordering Information

Part Number	Foot Shell Type
NFTC-3K-1 ▲ ● 4-R ■	Regular without CAP
NFTC-2K-1 ▲ ●4-S ■	Sandal Toe without CAP

Foot Shell Ordering Guide

- \triangle = Size in cm (24-30 = Regular, 24-28 = Sandal Toe) = Skin Tone (L = Light, M = Medium, D = Dark)
- = = Side (R = Right, L = Left)

Spectra® Sock	Size (cm)	Sock Size
NS0-F14-00024-00	24	24cm
NSO-F14-00025-00	25	25cm
NSO-F14-00026-00	26	26cm
NS0-F14-00027-00	27	27cm
NSO-F14-00028-00	28	28cm
NSO-F14-00029-00	29	29cm
NSO-F14-00030-00	30	30cm

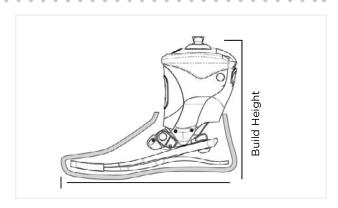
Bumper Kit	Size
NKIT-00-11403-00	24-25cm
NKIT-00-11404-00	26-28cm
NKIT-00-11405-00	29-30cm

Additional Warranty Options

To order a Kinnex 2.0 foot with a five year warranty add the suffix '-5Y' to the end of the part number.

5 year warranty ordering example:

Kinnex 2.0 Foot & 5 Year Warranty, Cat. 5 Size 26 Regular Toe Left



Product Specification

1 1000	ace ope	omoden				
Weight Limit	Impact Level	Weight of Unit	Sizes (cm)	Build Height (cm)	Battery Life	Warranty
125kg	LMH	1432g Size 25cm	24- 30	18.4 (size 25)	24 hours	3/5 years Foot shell -

Build Height and We	Build Height and Weight					
Size (cm)	Build Height (cm)	Foot inc. Shell				
24-25	18.4	1432g				
26-28	18.6	1494g				
29-30	18.6	1553g				

Feet - Trulife Seattle SACH / Natural

Seattle SACH

The Seattle SACH foot is suitable for new amputees who are likely to ambulate with low to medium-low impact levels (K1). It comes fully assembled with an M10 pyramid and foot bolt as well as with a Lightfoot cosmesis in two colour options.

Features and Benefits

- Easy roll-over
- Lightweight
- Natural looking Lightfoot cosmesis
- Sandal toe
- Available in both light and dark foot cosmeses



*Water-resistant: Safe for contact with water and occasional submersion. Rinse immediately with fresh water and dry following exposure to water, particularly salt or chlorinated.

Cosmetics



Light/dark Sandal Toe Footshell

Ordering Information

Trial Period - There is no trial period on this foot.

Impact Level Descriptions

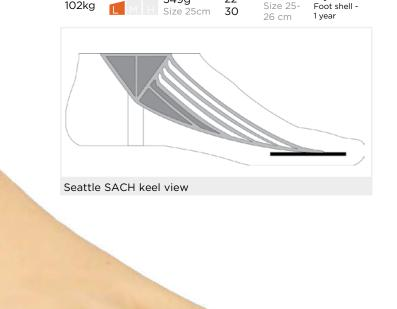
Low: Low speed walking and low intensity activities - no variable cadence.

Part Number	Description	Available Sizes
NSCH110	9.5mm Heel Light, Lightfoot cosmesis	22-30cm
NSCH113	9.5mm Heel Dark, Lightfoot cosmesis	22-30cm

Ordering Example - NSCH110-25L				
Part Number	Size	Left/Right		
NSCH110	25	L		

Product Specification

Build Height and Heel Rise						
Part Nur	nber	S	Size (cm)	Build I	Height	Heel Rise (mm)
NSCH110)	2	2-30	8.5		9.5
NSCH113		2	2-30	8.5		9.5
Weight Limit	Impac Level	t	Weight of Unit	Sizes (cm)	Build Height (cm)	Warranty
100			549g	22-	9	2 years



Seattle Natural

The Seattle Natural foot, with its Delrin Keel, has a slightly more responsive action than the SACH, making it ideal for low to medium-low impact levels, single speed, home ambulators or new amputees (K1-K2). It comes fully assembled with an M10 pyramid and foot bolt as well as a Lightfoot cosmesis, available in two colour options.

Features and Benefits

- Lightweight
- One standard Delrin Keel per foot size
- Propels the user through cadence
- Natural looking Lightfoot cosmesis
- Available in both Light and Dark foot cosmesis
- Sandal toe only



*Water-resistant: Safe for contact with water and occasional submersion. Rinse immediately with fresh water and dry following exposure to water, particularly salt or chlorinated.

Cosmetics



Light/dark Sandal Toe Footshell

Ordering Information

Trial Period - There is no trial period on this foot.

Impact Level Descriptions

Low: Low speed walking and low intensity activities - no variable cadence.

Part Number	Description	Available Sizes
NSNF160	9.5mm Heel Light, Lightfoot cosmesis	22-29 cm
NSNF163	9.5mm Heel Dark, Lightfoot cosmesis	22-29 cm


Ordering Example - NSNF160-25L						
Part Number	Size	Left/Right				
NSNF160	25	L				

Product Specification

Build Height and Heel Rise							
Part Nun	nber	Size (cm)	Build Height (cm)		Heel Rise (mm)		
NSNF160)	22-29	8.5		9.5		
NSNF163	5	22-29	8.5		9.5		
Weight Limit	Impact Level	Weight of Unit	Sizes (cm)	Build Height (cm)	Warranty		

22-29 8.5

Foot shell -



K2(3)

The Zumo foot is designed to withstand 205kg, making it ideal for heavier users.

The split composite keel provides increased dynamic response, stability and improved medial/lateral compliance. The removable sandal toe foot shell, which comes in two colours, offers a high quality, natural cosmesis.

Features and Benefits

- Heavy-duty foot withstands up to 205kg of weight
- Durable composite design for low to moderate users
- Pre-assembled with a male pyramid for quick and easy installation
- Split composite keel for increased stability
- Dynamic toe and cushioned heel response
- Removable, lifelike, sandal toe foot shell available in light or dark
- Safe for occasional contact with water, but not intentional, frequent contact or submersion. After contact with salt or chlorinated water, the foot should be rinsed/cleaned

Cosmetics







Foot construction

with foot shell removed



Ordering Information

Trial Period - There is no trial period on this foot.

Impact Level Descriptions

Low: Low speed walking and low intensity activities - no variable cadence.

Medium: Medium impact activities including light sports.

Part Number	Description	Available Sizes (cm)
NSZM450	9.5mm Heel, Light	25-30
NSZM453	9.5mm Heel, Dark	25-30

Ordering Example - NSZM450-25-L				
Part Number	Size	Left/Right		
NSZM450	25	L		
NSZM453	25	L		


Spare Parts Ordering Information

Foot Shell Ordering Example - NSFC19025L			
Part Number	Size	Left/Right	
NSFC190	25	L	



	Replacement Foot Shell, Dark		
	Part Number	Size (cm)	
	NSFC193	25-30	

Compatible Components



Feet - Trulife - Zumo

5	Tube Clamp Adapter (34mm)			
	Part Number	Weight Limit	Man.	
	NMA11A225/T	227kg	SF	

Light Aluminium Alloy Tube (34mm)

Weight

227kg



Part Number

NMA10A7/T

Manufacturer:
APC = American Prosthetic Components
SF= Streifeneder

Additional Parts Ordering Information

For more heavy duty components please refer to page 260.

Weight Limit	Impact Level	Weight	Sizes (cm)	Build Height (cm)	Warranty
205kg	LMH	750g Size 25cm	25-30	9 Size 25cm	2 years Foot shell -

Seattle Lightfoot with Pyramid

The Seattle Lightfoot comes pre-assembled with a removable pyramid and spacer which is ready to install. This natural looking foot has a low profile build height option and four keel strengths, making it suitable for a wide range of applications.

The Seattle Lightfoot is an ideal foot for a user with a Symes amputation when the pyramid and spacer are removed, and the low profile build height option is selected.



*Water-resistant: Safe for contact with water and occasional submersion. Rinse immediately with fresh water and dry following exposure to water, particularly salt or chlorinated.

Features and Benefits

- Low profile selectable keel
- Ideal for the longer residuum
- Appropriate for low, medium and high activity levels
- Natural appearance
- Sandal toe
- Available in both light and dark foot shells

Cosmetics



Light/dark Sandal toe foot shell

Feet - Trulife - Seattle Lightfoot with Pyramid

Ordering Information

Trial Period - There is no trial period on this foot.

Impact Level Descriptions

Low: Low speed walking and low intensity activities - no variable cadence.

Medium: Medium impact activities including light sports.

Part Number	Description	Available Sizes (cm)
NSLF195	9.5mm Heel, Light	22-30
NSLF198	9.5mm Heel, Dark	22-30

Ordering Example - NSLF195-25L-H6				
Part Number	Size	Left / Right	Category	
NSLF195	25	L	H6	
NSLF198	25	L	H6	

Additional Parts Ordering Information

Symes Nut			
art Number	Weight Limit	Weight	
NSSY300	136kg	42g	

Category Selection

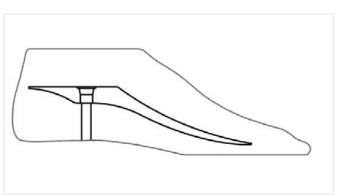
To optimise the selection and ensure amputee's safety, follow the steps below to determine the appropriate keel.

- Locate the column that corresponds with the amputee's
- Within the selected column, locate the amputee's weight.
- Place the relevant H number into the part number for ordering.

Note: If the amputee has a long BK, carries heavy loads or will reach a higher impact level within a year, choose the next category higher.

Category Selection			
Cat	F+ C: ()	Low to Medium	
Cat. Foot Size (cm)		Weight	
Н9	24-39	114-136kg	
Н8	23-29	91-113kg	
H7	22-29	69-90kg	
Н6	22-28	46-68kg	
H5	22-27	<45kg	

Weight Limit	Impact Level	Weight of Unit	Sizes (cm)	Build Height (cm)	Warranty
136kg	LMH	480g Size 25cm	22- 30	9 Size 25cm	2 years Foot shell - 1 year



Seattle Lightfoot keel view

Build Height and Heel Rise			
Part Number	Size (cm)	Build Height (cm)	Heel Rise (mm)
NSLF195	22-30	9	9.5
NSLF198	22-30	9	9.5

Seattle Energy

K2(3)

The full-length, split composite keel in the Seattle Energy provides increased dynamic response to the user, improved medial/lateral compliance, additional stability and a cushioned heel.

The Seattle Energy foot it is an ideal foot for active users with a Symes amputation when the pyramid and spacer are removed.

Features and Benefits

- Dynamic toe and cushioned heel response
- Full length, split composite keel for increased stability
- · Removable, lifelike, sandal toe foot shell
- Pre-assembled with male pyramid for easy installation
- Pyramid and spacer can be removed for Symes patient applications
- Available in both Light and Dark foot shells
- Safe for occasional contact with water, but not intentional, frequent contact or submersion. After contact with salt or chlorinated water, the foot should be rinsed/cleaned

Cosmetics







Foot construction with foot shell removed



Ordering Information

Trial Period - There is no trial period on this foot.

Impact Level Descriptions

Low: Low speed walking and low intensity activities - no variable cadence.

Medium: Medium impact activities including light sports.

Part Number	Description	Available Sizes
NSEF190	9.5mm Heel, Light	22-30 cm
NSEF193	9.5mm Heel, Dark	22-30 cm

Ordering Exam	ple - NSEF190-	25-L-2	
Part Number	Size	Left / Right	Category
NSEF190	25	L	2

Includes foot shell and Spectra* Sock

Additional Parts Ordering Information



Spare Parts Ordering Information



Replacement Foo	t Shell, Light
Part Number	Size (cm)
NSFC190	22-30



Replacement Fo	oot Shell, Dark
Part Number	Size (cm)
NSFC193	22-30

Foot Shell Ordering Example	- NSFC190-22	L
Part Number	Size	Left/Right
NSFC190	22	L

Feet - Trulife - Seattle Energy

Category Selection

To optimise the selection and ensure amputee's safety, follow the steps below to determine the appropriate keel.

- Locate the column that corresponds with the amputee's impact level.
- 2. Within the selected column, locate the amputee's weight.
 - Select the relevant foot length.
- 4. Place the relevant category number into the part number for ordering.

Note: If the amputee has a long BK, carries heavy loads or will reach a higher impact level within a year, choose the next category higher.

Category Selection				
Cat.	Foot Size (em)	Low to Medium		
Cat.	Foot Size (cm)	Weight		
4	24-30	101-136kg		
3	23-29	81-100kg		
2	22-28	61-80kg		
1	22-27	< 60kg		

Build Height and	Heel Rise		
Part Number	Size (cm)	Build Height (cm)	Heel Rise (mm)
NSEF190	22-30	10	9.5
NSEF193	22-30	10	9.5

Weight Limit	Impact Level	Weight of Unit	Sizes (cm)	Build Height (cm)	Warranty
136kg	LMH	330g Size 25cm	22-30	10	2 years Foot shell - 6 months

Seattle Kinetic Light



The Kinetic Light foot has a slightly higher build height than the standard Kinetic and includes a standard, easy-to-access male pyramid adapter. This foot also has a full-length, flexible keel.

Aimed at the moderate K2 activity user, this multi-axial foot can be set up with different ankle bumpers to suit the user's individual requirements, allowing for a soft heel strike, rapid progression to foot-flat and controlled progression to toe-off.

This makes it ideal for both transfemoral and transibial applications, as well as a weight range of 60kg to 160kg.

CES SEA F03: Use this code to read the Kinetic range clinical evaluation summary on the Steeper website.

Water-resistant*



*Water-resistant: Safe for contact with water and occasional submersion. Rinse immediately with fresh water and dry following exposure to water, particularly salt or chlorinated.

Features and Benefits

- Multi-axial ankle within the foot shell
- Five exchangeable bumper options through the foot shell using the Kinetic tooling kit
- Excellent foot inversion/eversion and plantar flexion
- Full-length flexible keel
- Integral sandal toe cosmesis in two colour options
- Integral male pyramid
- 160kg weight limit

Cosmetics



Light/dark sandal toe footshell



Ordering Information

Trial Period - There is no trial period on this foot.

Impact Level Descriptions

Low: Low speed walking and low intensity activities - no variable cadence.

Low-Medium: Low impact activities and walking on uneven surfaces.

When ordering the Kinetic Light please use ordering example and category selection chart.

NSKE100 9 5mm Heel Light 22-30	t mber D	Part Number	Description	Available Sizes (cm)
1.5K1 100 5.5Hill Fleel, Light 22 50	KF100 9	NSKF100	9.5mm Heel, Light	22-30
NSKF103 9.5mm Heel, Dark 22-30	KF103 9	NSKF103	9.5mm Heel, Dark	22-30

Ordering Exam	ple - NSKF100-	25-L-4	
Part Number	Size	Left/Right	Category
NSKF100	25	L	4

Spare Parts Ordering Information

Part Number	Description
NSKF-BMP-1	Soft Bumper
NSKF-BMP-2	Medium Bumper
NSKF-BMP-3	Firm Bumper
NSKF-BMP-4	Extra Firm Bumper
NSKF-BMP-5	XX Firm Bumper
NSKF-KIT	Maintenance Tool Kit - (Bumper installation tool)

Category Selection Chart:

Bumpers are coded according to Shore Durometer and based on foot size and patient weight. To optimise selection, follow the steps below to determine the appropriate category.

Feet - Trulife - Seattle Kinetic Light

- Locate the column associated with the amputee's foot size.
- Locate the row corresponding to the amputee's weight.
- The area where the column and row intersect lists the appropriate category.

Note: If the amputee has a long BK or carries heavy loads choose the next category higher.

		Foot Size							
Patient Weight	22	23	24	25	26	27	28	29	30
137-160kg	-	-	-	-	5	5	5	5	5
101-136kg	-	-	4	4	4	4	4	4	4
81-100kg	-	2	3	3	3	3	3	3	-
≤80 kg	1	1	2	2	2	2	2	-	-

Build Heig	Build Height and Heel Rise					
Part Number	Size (cm)	Build Height (cm)	Heel Rise (mm)	Cat 1-2	Cat 3-5	
NSKF100	22-30	7.3	9.5	481g	564g	
NSKF103	22-30	7.3	9.5	481g	564g	

Weight Limit	Impact Level	Weight of Unit	Sizes (cm)	Build Height (cm)	Warranty
160kg	LMH	481g Size 25cm	22-30	7.3 Size 25cm	2 years Foot shell - 1 year

Seattle Kinetic Edge



The Kinetic Edge has a lively keel and is ideal for patients on the edge of advancing to a K3 product. This low profile composite keel foot incorporates a conventional male pyramid adapter and has a removable foot shell.

This multi-axial foot, designed for moderate K2 activity users, can be set up with different ankle bumpers to suit user's individual requirements, allowing for a soft heel strike, rapid progression to foot-flat and controlled progression to toe-off.

Ideal for both transfemoral and transibial applications, as well as a wide weight range of under 60kg to 160kg.

CES SEA FO3: Use this code to read the Kinetic range clinical evaluation summary on the Steeper website.

Water-resistant*



*Water-resistant: Safe for contact with water and occasional submersion. Rinse immediately with fresh water and dry following exposure to water, particularly salt or chlorinated.

Features and Benefits

- All the benefits of the Kinetic Light with the addition of a removable, sandal toe foot shell and a more lively keel
- Low profile composite keel with multi-axial ankle
- Ideal for patients on the edge of advancing to a K3 product
- Male pyramid attachment
- 160kg weight limit

Cosmetics





Light/dark sandal toe footshell

Foot construction with foor shell removed

Ordering Information

Trial Period - There is no trial period on this foot.

Impact Level Descriptions

Low: Low speed walking and low intensity activities - no variable cadence.

Low-Medium: Low impact activities and walking on uneven surfaces.

When ordering the Kinetic Edge please use ordering example and category selection chart.

Part Number	Description	Available Sizes				
NSKF300	Light	22-30cm				
NSKF303	Dark	22-30cm				
Ordering Example - NSKF300-25-L-4						

Ordering Example - NSKF300-25-L-4						
Part Number	Size	Left/Right	Category			
NSKF300	25	L	4			

Spare Parts Ordering Information

Part Number	Description
NSKF-BMP-1	Soft Bumper
NSKF-BMP-2	Medium Bumper
NSKF-BMP-3	Firm Bumper
NSKF-BMP-4	Extra Firm Bumper
NSKF-BMP-5	XX Firm Bumper
NSKF-KIT	Maintenance Tool Kit - (Bumper installation tool)



Replacement Foot Shell, Light				
Part Number	Size (cm)			
NSKC300	22-30			



Replacement Fo	oot Shell, Dark
Part Number	Size (cm)
NSKC303	22-30

Foot Shell Ordering Example - NSKC300-22-L					
Part Number	Size	Left/Right			
NSKC300	22	L			

Category Selection Chart:

Bumpers are coded according to Shore Durometer and based on foot size and patient weight. To optimise selection, follow the steps below to determine the appropriate category.

Feet - Trulife - Seattle Kinetic Edge

- Locate the column associated with the amputee's foot size.
- Locate the row corresponding to the amputee's weight.
- 3. The area where the column and row intersect lists the appropriate category.

Note: If the amputee has a long BK or carries heavy loads choose the next category higher.

				Fo	ot Si	ze			
Patient Weight	22	23	24	25	26	27	28	29	30
137-160 kg	-	-	-	-	5	5	5	5	5
101-136 kg	-	-	4	4	4	4	4	4	4
81-100 kg	-	2	3	3	3	3	3	3	-
≤80 kg	1	1	2	2	2	2	2	-	-

Build Height and Heel Rise					
Part Number	Size (cm)	Build Height (cm)	Heel Rise (mm)		
NSKF300	22-30	7	9.5		
NSKF303	22-30	7	9.5		

Weight Limit	Impact Level	Weight of Unit	Sizes (cm)	Build Height (cm)	Warranty	
160kg	MH	590g	22-30	7 Size 27cm	2 years Foot shell -	

Solas

K3-K4

The Solas foot unifies the benefits of the S-shaped carbon fibre systems from Trulife, the Solas provides shock absorption, torsional rotation and controlled but fast plantar flexion, making it ideal for medium to high activity users and particularly good for use on transfemoral prostheses.

The energy stored allows a smooth transition to foot-flat, which is stable thanks to the split keel, and with a good dynamic response, the transition through to toe-off is equally as smooth. It is also surprisingly light for a foot with such a wide range of capabilities.

Features and Benefits

- Smooth rollover and controlled plantar flexion
- Dynamic full length composite keel, split for compliance and stability on uneven surfaces
- Dynamic response
- Optional toe wedges are provided to increase dorsiflexion resistance and mid-stance stability
- Flexible shank provides axial rotation and multiaxial articulation

Cosmetics



Light/dark Sandal Toe Foot shell

Ordering Information

Trial Period - This foot has a 60 day trial period.

Impact Level Descriptions

Low: Low impact activities include walking on uneven surfaces.

Medium: Medium impact activities including light sports.

High: High impact activities such as running and basketball.

Part Number	Description
NSLS490	Solas Foot, Light
NSLS493	Solas Foot, Dark

Ordering Example - NSLS493-22-L-4								
Part Number	Size	Left / Right	Category					
NSLS493	22	L	1-4					

Includes foot shell and Spectra Sock

Spare Parts Ordering Information



Replacement Foot Shell, Light							
Part Number	Size (cm)						
NSFC290	22-30						



Replacement Foot Shell, Dark						
Part Number	Size (cm)					
NSFC293	22-30					

Foot Shell Ordering Example - NSFC290-22-L								
Part Number	Size	Left/Right						
NSFC290	22	L						

Category Selection

To optimise the selection and ensure amputee's safety, follow the steps below to determine the appropriate keel.

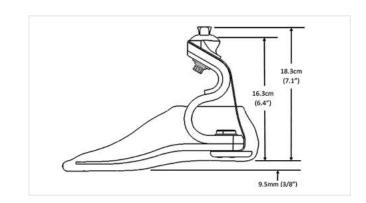
- Locate the column that corresponds with the amputee's impact level.
- Within the selected column, locate the amputee's weight.
- 3. Select the relevant foot length.
- 4. Place the relevant number into the part number for ordering.

Note: If the amputee has a long BK, carries heavy loads or will reach a higher impact level within a year, choose the next category higher.

Category Selection								
Cat.	Foot length (cm)	Low	Medium	High				
4	26-30	137-160kg	124-145kg	106-125kg				
3	24-30	101-136kg	89-123kg	76-105kg				
2	23-29	81-100kg	71-88kg	61-75kg				
1	22-28	<80kg	<70kg	<60kg				

Product Specification

Froduct Specification								
Size (cm)	Build Height (cm)	Heel Rise (mm)	Weight Limit					
22-30	18.3	9.5	160kg					
Impact Level	Weight of Unit	Sizes (cm)	Warranty					
LМН	670g Size 26cm	22-30	3 years Foot shell -					



02

Features and Benefits

+/- 17° of inversion and eversion

• 3 year warranty (foot shell - 6 months)

flexible structure

150kg weight limit

• 30 day trial period

• Adapts to uneven surfaces through its lightweight,

Enables a more natural gait on slopes and inclines

Strong and effective energy return in every step

With its excellent energy return and +/- 17 degrees of Inversion and Eversion, the new Xtend Foot features characteristics comparable to a human foot. Constructed from tough glass fibre, carbon fibre and titanium this foot is ideal for all moderate-high activities including hiking, boating and golfing.

This foot provides a comfortable, natural walking style, even in challenging terrains like downward slopes and stairs. Suitable for users with above or below knee amputation and accommodates patients up to 150kg.

water, rinse immediately with fresh water and dry.



Ordering Information

Trial Period - This foot has a 30 day trial period.

Impact Level Descriptions

Low: Daily activities include mostly level ground walking, moving around in the home and the community.

Moderate: Daily activities include up to unlimited walking, climbing stairs and occasional moderate lifting (this does not include running).

Weight Limit (kg)							
	23	24	25	26	27	28	29
60 kg	NH100-323	NH100-324	-	-	-	-	-
80 kg	NH100-423	NH100-424	NH100-425	NH100-426	NH100-427	NH100-428	NH100-429
100 kg	NH100-523	NH100-524	NH100-525	NH100-526	NH100-527	NH100-528	NH100-529
125 kg	-	-	NH100-625	NH100-626	NH100-627	NH100-628	NH100-629
150 kg	-	-	-	NH100-726	NH100-727	NH100-728	NH100-729

How to Order:

For left or right, add L or R after the article code. Example: NH100-426L

For Caucasian or Brown foot-shell, add FC or FB as a suffix. Example: NH100-426L-FB

All foot orders include Spectra Sock and footshell

Replacement Foot Shells

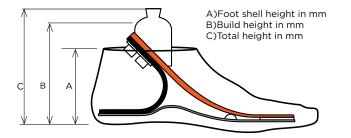
For replacement foot-shells, replace NH100 prefix with NX900. Example: NX900-426L-FB

To order please contact our Customer Service Team.

Technical Information and Build Heights

Material	Unit Weight	Weight Limit	Activity Level	Warranty			
Glass Fibre, Carbon Fibre and Titanium	695g Size 26cm	150kg	Up to K3	Xtend Foot - 3 Years Foot Shell - 6 Months			

									F	Foot	Size	(cm)								
Weight Limit (kg)		23			24			25			26			27			28			29	
	А	В	С	А	В	С	А	В	С	А	В	С	Α	В	С	Α	В	С	А	В	С
60 kg	81	95	111	82	95	111	-	-	-	-	-	-	-	-	-	-	-	-	-	-	-
80 kg	81	95	111	82	96	112	80	104	120	90	106	122	88	106	122	89	109	125	92	109	125
100 kg	81	96	112	82	97	113	80	105	121	90	106	122	88	107	123	89	110	126	92	111	127
125 kg	-	-	-	-	-	-	80	106	122	90	107	123	88	107	123	89	112	128	92	112	128
150 kg	-	-	-	-	-	-	-	-	-	90	108	124	88	108	124	89	113	129	92	113	129







Freedom QUATTRO

The Freedom QUATTRO Microprocessor Knee by PROTEOR is designed to allow users to live their lives with no boundaries. The latest innovation in MPK's, PROTEOR have introduced Hyper Active Real Time (H.A.R.T.) Control Technology which allows for fast and continual adjustments to the control valve diameter, resulting in an extremely responsive custom gait experience.



*Waterproof note: Following exposure to chlorinated water, rinse immediately with fresh water and dry.



Features and Benefits

- Patented Hyper Active Real Time (H.A.R.T.) Control Technology provides a unique personal experience that tracks users' individual gait patterns.
- An intuitive stance lock is active within a range from 0-70°, offering additional security, comfort and control
- Advanced stumble recovery which determines the appropriate resistance to recover from a stumble more naturally
- The power-off flexion resistance can be manually adjusted to accommodate different user preferences
- Prosthetists will find set up simple using the Gait Lab app to set user parameters and modes. The app also allows for remote data capture and outcome measure reporting giving clinicians an in-depth look of the users QUATTRO journey
- The Freedom Innovations app allows users to adjust and customise 20 modes to suit their lifestyle
- Independent adjustable flexion and extension resistances and ROM/locking making sure the user has full control at all times
- Functionality is integrated into the on-board keypad allowing users to check battery status, manually switch activity modes or set and release flexion lock.
- IP67 rating allows users to fully submerge under 1 meter of water for up to 30 minutes
- QUATTRO allows for seamless transitioning between
- Lowest MPK build height for added versatility in foot
- Field replaceable knee pad cover allowing for rapid replacement and uninterrupted use



H.A.R.T. Control Technology

Setup & configure using dedicated apps





Battery Booster Kit

Intuitive stance lock

Knees - PROTEOR - Freedom QUATTRO

Ordering Information

A trial knee is available for up to 30 days period. To arrange a trial, or place an order, please contact customer.services@steepergroup.com.

Part Number	Description
NQNX0010-6	Fr QUATTRO (Pyramid Adapter)
NQNX0011-6	Fr QUATTRO (Threaded Adapter)
NQNX0010-NHS	Fr QUATTRO (Pyramid Adapter)**
NQNX0011-NHS	Fr QUATTRO (Threaded Adapter)**

All Orders Include Battery Booster Kit x1

**Note: NHS part numbers are only available to order through NHS or Veteran funding.

Spare Parts Ordering Information

Part Number	Description
NQNZX0601	Wall Charger & Adapter
NACC0010	Battery Booster Kit

Technical Information


Amputation Level	Transfemoral, Knee & Hip Disarticulation
Build Height	216mm
Weight	Approx 1655g
IP Rating	IP67
Proximal Connector	Pyramid or M36 Thread
Distal Connector	Pyramid

Swing & Stance	Microprocessor Controlled Hydraulics
Axis	Monocentric
Flexion Angle	135°
Maximum Patient Weight	136kg
Activity Level	K2 - K4
Warranty	NHS/Veterans - 5 Years Private - 6 Years

Servicing

Minimal servicing is required for QUATTRO, with no servicing needed until 36 months, a further service is required at 54 months for those with a 6 year warranty. The extended manufacturers warranty includes service and maintenance inspections as well as a loaner unit while this is underway.

For further warranty and servicing information please contact customer services.



Freedom Plié® 3

To establish a more natural experience of mobility, the Freedom Innovations team at PROTEOR examined biological norms and developed the Plié 3 knee with a microprocessor controlled swing and stance.

The Plié 3 is the most responsive MPC knee ever developed, thanks to its combination of high-performance processing capabilities and a cutting-edge hydraulic system.



*Waterproof note: Following exposure to chlorinated water, rinse immediately with fresh water and dry.



Features and Benefits

- · Independent adjustment of flexion, extension and
- Sampling at 1000 Hz with a spool valve response time of 10 milliseconds, the Plié 3 responds 10 to 20 times more rapidly than other MPC knees
- Unique design controls both stance and swing phases, and the transition between them
- Rapid gait response through the combination of the hydraulic control and the microprocessor control logic, allowing the knee to react much faster than other MPC knees
- Advanced, customisable stumble recovery
- Cadence report to assist with outcome measures
- Selection of 10 designer fairings
- Transferable settings save and reinstall settings into another unit e.g. when refitting after servicing
- Water and particle-proof to IP67*

Plié 3 Packages

• Plié 3 package includes a 5 year warranty, choice of one foot (Kinterra, Sierra, Highlander, Agilix, Pacifica LP or DynAdapt), a set of adapters and a preferred designer

Designer Fairings



Clinical Application

The Plié 3 is suitable for any K3 transfemoral prosthesis user who has adequate hip flexion and extension strength, is capable of walking a limb with a free knee, and would benefit from a unit that provides:

- A high degree of safety, by means of a stumble recovery system
- A customisable recovery system that will maintain safety over a range of activities
- The opportunity to walk at variable cadence over surfaces such as sand, pebbles and through grass
- Protection from dust, silt, powder and moisture, either in the work place or when pursuing a leisure activity
- Continuous function even when occasionally totally submersed
- The ability to walk backwards, or traverse sideways
- For high K3 or K4 users, the opportunity to jog, or participate in a sport where change of pace or direction is required

Please see the order form overleaf for further information on impact levels for compatible feet.

Ordering Information

Trial Period - this knee has a 30 day trial period.

Part Number	Description
KIT-PLIEMPK	Plié 3 Kit which includes a 5 year warranty, preferred designer fairing and a choice of one foot - Kinterra, Sierra, Highlander, Agilix, Pacifica LP or DynAdapt.
	Please see overleaf to order the Plié 3 MPK package via the order form.

The Plié 3 knee comes with its own carrying case, user instructions, and the following accessories:

- Wireless USB adapter
- Lithium-ion batteries x2
- Software CD
- Battery charger
- Air pump with hose adapter
- Smooth hose adapter for air pump

Designer Fairings **Ordering Information**

Knees - PROTEOR - Freedom Plié 3

Part Number	Description
NKS3-DF-BBLUE-00	Blazing Blue
NKS3-DF-COPPR-00	Captivating Copper
NKS3-DF-METAL-00	Tech Metal
NKS3-DF-PPINK-00	Pink Passion
NKS3-DF-PROUD-00	Proud Marines
NKS3-DF-BLACK-00	Standard Black
NKS3-DF-PWHITE-00	Pearl White
NKS3-DF-RARED-00	Radical Red
NKS3-DF-CAM01-00	Forest Camo
NKS3-DF-FLAME-00	Fabulous Flames
NKS3-DF-FLAGS-00	The Patriot

Spare Parts Ordering Information

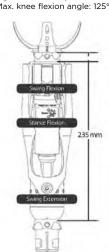
Part Number	Description
NKS1-00-BATT2-00	Lithium Ion Battery
NKS1-00-BLUE1-00	Bluetooth Dongle
NKS1-00-AIRP1-00	Air Pump with Hose Adapter
NKS1-00-VALV1-00	Smooth Hose Adapter for Air Pump
NKS1-00-SFTW2-00	Software CD V6
NKS2-00-COVLF-00	Cosmetic Cover - Left
NKS2-00-COVRG-00	Cosmetic Cover - Right
NKS1-00-BCAP1-00	Battery Cap, Replacement
NKS1-00-RING1-00	O-rings (set of 5)

Product Specification

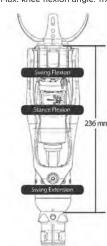
Weight Limit*	Impact Level	Build Height	Weight of Unit	Warranty
125kg	Low / Moderate	23.5cm Pyramid	1235g	5 years
100kg	High	22.3cm Threaded	12339	5 years

Technical Information

Pyramid Adapter







Plié 3 Package - Order Form

Included in the package:

- Plié 3 knee, including 5 year warranty & the following accessories:
 - Wireless USB adapter
 - Lithium-ion battery case
 - Lithium-ion battery x2
 - Battery charger
 - Air pump with hose adapter
 - Smooth hose adapter for air pump

- Preferred designer fairing
- 1x Freedom foot Kinterra, Sierra, Highlander, Agilix, Pacifica LP or DynAdapt
- Set of adapters

How to order a Plié trial kit

Step 1

Submit a completed order form to customerservices@ steepergroup.com.

Step 2

When the PO and patient form has been received, this will generate an order for a 30 day trial period for the KIT-PLIEMPK.

You will not be charged or invoiced at this stage.

Step 3

Following a successful trial, call Customer Services on 0870 240 4133 to obtain an RTA number and return the demo Plié 3 knee only.

If the trial was unsuccessful, call Customer Services on 0870 240 4133 to obtain an RTA number and return the full kit.

Step 4 - Successful Trial Only

After contacting Customer Services your order will then be finalised. The definitive Plié 3 knee and the preferred designer fairing stated on this form will be delivered and invoiced.

N.B. If you do not require a trial and would like to place a definitive order, please submit this form, a purchase order using the part number KIT-PLIEMPK, and tick this box:

Threaded Adapter:

If only a foot is required: If only a knee is required:

Patient Information:

Name:		Age:
Date knee is required for:		
Weight (kg): Height:	Skin tone: Caucasian: Mic	Brown: Brown:
Amputation Level (TF, TT, KD, HD):	Left: Right: Size (22-31c)	m): Bi-lateral:
Impact level (see opposite for impact level des	criptions): Low:	Moderate: High:
Notes:		
Prosthetist:	Branch / Contractor:	

Designer Fairings

Plié 3 Knee Pyramid Adapter:

Please select the preferred designer fairing. This will be supplied on the definitive Plié 3 knee upon completion of a successful evaluation and will not be shipped with the demonstration unit. The demonstration unit will be supplied in Standard Black.

Standard Black
Proud Marines
Captivating Copper
Radical Red
The Patriot
Pink Passion
Forest Camo
Fabulous Flames
Tech Metal
Blazing Blue



Adapters

The following adapters are included within the MPK package. Please select Set 1 or Set 2, for alternative adapters please place a separate order.

Set 1

Description	Part Number	Weight Rating	Material	
Tube Clamp, 30mm, Female Pyramid	NACC-00-12500-00	136kg	Titanium	
Tube w/Titanium Female Pyramid, 30mm x 4	00mm NACC-00-12800-00	136kg	Titanium	
Pyramid, 4 Hole, Female	NACC-00-13200-00	136kg	Titanium	

Set 2

Description	Part Number	Weight Rating	Material
Tube Clamp, 30mm, Female Pyramid	NACC-00-12500-00	136kg	Titanium
Tube w/Titanium Female Pyramid, 30mm x 400mm	NACC-00-12800-00	136kg	Titanium
Base, 3 Prong, Rotating Pyramid	NACC-00-13800-00	136kg	Stainless Steel
Pyramid, Rotating, Female	NACC-00-14000-00	136kg	Titanium

Freedom Foot Selection - select one foot













Available in sizes 22-31

Available in sizes 23-30

ection:		Category Selection - Sierra, Highlander, Agilix, Pacifica LP or DynAdapt					
(a) Impact Loyel		ra Weigl		Weight (kg) Impact Level			
			Low	Mod	High		
LOW	Mod						
1	1	44-52	1	1	2		
1	2	53-59	1	2	3		
2	3	60-68	2	3	4		
3	4	69-77	3	4	5		
4	5	78-88	4	5	6		
5	6	89-100	5	6	7		
6	7	101-116	6	7	8		
7	-	117-130	7	8	9		
		131-147	8	9	-		
Right	:	148-166	9	-	-		
	Impact Low 1 1 2 3 4 5 6 7	Impact Level Low Mod 1	Impact Level Low Mod Mod	Note	Note		

Toe Configuration¹

Regu	ılar Toe:	Ş	Sandal 7	Гое:					
Size	(cm)								
22	23	24	25	26	27	28	29	30	31
Stiffr	ness Ca	atego	ry						

Impact Level Descriptions

Low: Daily activities include mostly ground-level walking, moving around in the home and the community.

Moderate: Daily activities include up to unlimited walking, climbing stairs and occasional moderate lifting (this does not include running).

High: Daily activities include fast walking, jogging, running, lifting heavy objects and/or recreational sports.

Sandal toe available in sizes 22-28 for Kinterra, Sierra, Highlander, Agilix, Pacifica LP & DynAdapt Feet.


Plié 3 Warranty



The extended warranty on the Plié 3 from 3 to 5 years is automatically included within the MPK package. Please note, the Plié 3 knee must be returned for annual servicing to maintain the warranty. A loaner unit will be provided during this time.

For warranty terms on all other items, please refer to the Extended Warranty - KIT-PLIEMPK information.

Pearl White



Overview of Knees

Knee Joints									
Group	Name	Performance of the swing phase of gait	Maximum body weight	Mobility class					
Mechanical	NOFM0 NOFM2 NOFM1 / KFM1	Approx. 1km/h Approx. 2km/h Approx. 3km/h	125kg 125kg 136kg	1 1, 2 1, 2					
Pneumatic	NOP2 NOP4 NOP5 / NKP5 NOHP3 NOPASO/NKPASO	Approx. 4km/h Approx. 4km/h Approx. 4km/h Approx. 4km/h Auto adaptive - 2-7km/h*	125kg 100kg 125kg 125kg 136kg	2, (3) 2, (3) 2, (3) (2), 3 (2), 3 (2), 3, 4					

*If the patient is capable of achieving above 7km/h, the knee is capable of allowing them to do so, but it is the responsibility of the prosthetist to ensure that the patient is safe to do so.

Part Number Descriptions

The names of the Össur knee joints are explained as follows: Steeper add an N prefix to the Össur number, to create a product code unique to them.

The second letter describes the amputation level, e.g.:	The third letter describes the function, e.g.:	The number for the version number, e.g.:
NOP4 = Transfemoral (pyramid adapter)	NOFM1 = Mechanical and locking	NOP4 = Pneumatic above knee (O) joint version 4
	NOP4 = Pneumatic	
	NOHP3 = High-performance pneumatic	



Knees - Össur®

Mobility Classes 1 to 4

1 Indoor walkers

The patient has the ability or the potential to use a prosthesis to move from place to place or to walk at a low speed on a flat surface. The walking time and walking distance are both strictly limited by their condition.

Treatment objective:

To restore the patient's ability to stand and enable them to walk around in the home.



2 Restricted outdoor walkers

The patient has the ability or the potential to walk at low speed with a prosthesis and to overcome minor obstacles such as kerbs, single steps or uneven ground.

The walking time and the walking distance are both limited by their condition.

Treatment objective:

To restore the patient's ability to stand and enable them to walk around in the home and the immediate vicinity.



3 Unrestricted outdoor walkers

The patient has the ability or the potential to use a prosthesis to walk at moderate to high and also variable speeds, and to overcome most obstacles. He/She is also able to move around on open ground and can carry out occupational, therapeutic and other activities that do not exert undue mechanical stresses on the prosthesis.

The user may have an additional need for safety due to secondary circumstances (additional handicap, special living conditions) in connection with moderate to high mobility demands. The walking time and the walking distance are both marginally limited compared with healthy individuals.

Treatment objective:

To restore the patient's ability to stand and enable them to walk around unhindered at home and, with minor restrictions only, outside.



4 Unrestricted outdoor walkers with particularly high demands

The patient has the ability or potential to use a prosthesis for walking as well as the unrestricted outside walker. In addition, high impact stresses may occur, for example, as a result of high body weight. The walking time and walking distance are both unlimited.

Treatment objective:

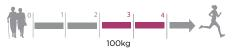
To restore the patient's ability to stand and enable them to walk around unhindered at home and with unlimited walking and mobility outside.



Maximum Body Weight

In addition to the mobility classes, we will also define the maximum permissible body weight in the product pages, which is based on the user's weight and bearing load.

Please note: The product with the lowest given weight class determines the maximum permissible body weight.



Monolock NOFMO

NOFMO is a lightweight, semi-automatic locking unit developed by Össur to meet the needs of patients who only require a semi-automatic locking unit.

The positive and audible locking mechanism will give patients confidence that, once fully extended, the knee will be secure, without the hassle of applying a toe load to offload it in order to unlock when the user wants to sit down. These features make sitting and then standing and then sitting again a lot safer while still providing complete security when walking.

CES OSS KOO: Use this code to read the Monolock NOFMO clinical evaluation summary on the Steeper website.

Features and Benefits

- Lightweight and robust with a low overall build height
- Automatic lock activates in extension, with an audible click on locking
- Simple pull-up lever allows the knee to unlock easily without needing to offload, for easy transition from standing to sitting
- High flexion angle





Automatic lock activates in extension

Simple pull-up lock lever



Ordering Information

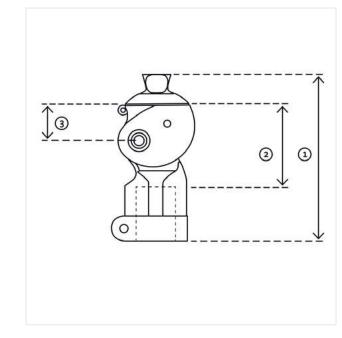
Trial Period - There is no trial period on this knee.

Mobility Class and Weight Limit



125kg	
Part Number	Description
NOFMO Mechanical knee joint with lock	

Material	Aluminium
Amputation Level	Transfemoral
Total Fitted Height (1)	Approx 100mm
Effective Module Height (2)	Approx 47mm
Fitted Height (3)	Approx 22mm
Weight	Approx 275g
Proximal Connector	Pyramid
Distal Connector	Integral 30mm tube receiver
Swing Phase	No swing phase control
Stance Phase	Locking
Axes	Monocentric
Flexion Angle without Socket	Approx 140°
Maximum Patient Weight	125kg
Mobility Class	1
Warranty	3 years



101

NOFM2

The Össur NOFM2 is a small, lightweight monocentric unit that can be used as a free knee with weight-activated stance stability, but also comes complete with a lock mechanism and thigh release, making it a very versatile unit.

In position 1, the knee will lock automatically when extended. For position 2, lifting the lever up to the first stop position unlocks the knee, then upon release, the knee will automatically lock again on extension.

CES OSS KO2: Use this code to read the NOFM2 clinical evaluation summary on the Steeper website.



Features and Benefits

- Compact and lightweight
- Monocentric construction with finely adjustable stance stability brake to suit the patient's weight or to match the patient's gait
- Angular alignment adjustment
- Smooth transition into swing phase, with integrated extension spring adjustable to suit individual requirements
- Easily converted to SAKL or HOKL with positive
- Unique, dual-function lock lever



Weight activated brake: The weight activated brake is adjusted in two ways: to suit the patient's weight and to match the patient's gait, allowing a smooth transition into swing phase.



Integrated extension spring: The integrated extension assist spring is adjustable to suit individual requirements.





Dual function lock lever:

Position 1: Knee locked. With the lever in this position, the knee will lock automatically when

Position 2: Knee unlocked. Lifting the lever up to the first stop position will unlock the knee, then on releasing the lever the knee will automatically lock again on extension. Lifting the lever so that it clicks past the first stop position will hold the knee in an unlocked position, until the patient chooses to click it down again. It will then automatically lock on extension.

Ordering Information

Trial Period - There is no trial period on this knee.

Mobility Class and Weight Limit



Part Number | Description

Mechanical, load-dependent safety knee joint with locking option

Spare Parts Ordering Information

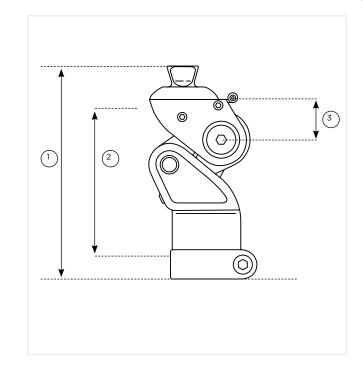


Lever Locking Kit NM721223



Spare Knee Cover N1970761

Material	Aluminium
Amputation Level	Transfemoral
Total Fitted Height (1)	Approx 115mm
Effective Module Height (2)	Approx 63mm
Fitted Height (3)	Approx 23mm
Weight	Approx 495g
Proximal Connector	Pyramid
Distal Connector	Integral 30mm tube receiver
Swing Phase	Integrated extension spring
Stance Phase	Optional locking or load-dependent brake system
Axes	Monocentric
Flexion Angle without Socket	Approx 145°
Maximum Patient Weight	125kg
Mobility Class	1, 2
Warranty	3 years



NOFM1 / NKFM1

The Össur NOFM1 is a small polycentric unit with a lock mechanism and thigh release that can be used as a free knee with geometric stance stability. The versatile NOFM1 is supplied with a male pyramid adapter to allow angular adjustment and the NKFM1 comes with a laminating adapter, complete with adjustable alignment discs, making it ideal for users with very long residual limbs.

CES OSS KO1: Use this code to read the NOFM1/NKFM1 clinical evaluation summary on the Steeper website.

NOFM1

Features and Benefits

- Compact and lightweight
- Polycentric construction provides improved ground clearance in swing phase
- Integrated extension assist
- Easily converted to SAKL or HOKL with positive
- Unlimited rotation and 5mm of shift in any direction are possible with either version, as is 10° of angular adjustment, this being achieved on the NKFM1 by means of a pair of wedge shaped rotatable discs
- Adjustable friction damping allows significant control of the swing phase, making it easy to minimise any terminal impact





Unlimited rotation & 5mm of shift in any direction







Dual function lock lever:

Position 1: Knee locked. With the lever in this position, the knee will lock automatically when extended.

Position 2: Knee unlocked. Lifting the lever up to the first stop position will unlock the knee, then on releasing the lever the knee will automatically lock again on extension. Lifting the lever so that it clicks past the first stop position will hold the knee in an unlocked position, until the patient chooses to click it down again. It will then automatically lock on extension.

Ordering Information

Trial Period - There is no trial period on this knee.

Mobility Class and Weight Limit



Part Number	Description
NOFM1	Polycentric mechanical manual lock knee joint. Pyramid adapter
NKFM1	Polycentric mechanical manual lock knee ioint. Laminating adapter

Spare Part Ordering Information

Knees - Össur® - NOFM1 / NKFM1



Lever Locking Kit NM721222



Threaded Adapter N1633121



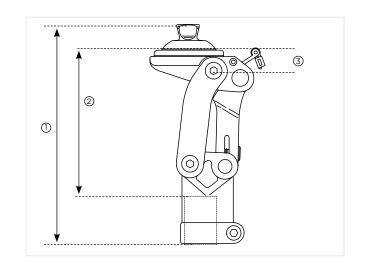
Pyramid Adapter Kit N1970863



Laminating Adapter Kit N1970862



Spare Knee Cover N1970760



Technical Information

Material	Aluminium	Aluminium
Amputation Level	Transfemoral	Knee disarticulation, transfemoral
Total Fitted Height (1)	Approx 159mm	Approx 151mm
Effective Module Height (2)	Approx 107mm	Approx 116mm
Fitted Height (3)	Approx 18mm	Approx 27mm
Weight	Approx 640g	Approx 600g
Ground Clearance	Approx 1.3cm	Approx 1.3cm
Distal Connector	Integral 30mm tube receiver	Integral 30mm tube receiver
Swing Phase	Integrated extension spring	Integrated extension spring
Stance Phase	Optional locking, axial geometry	Optional locking, axial geometry
Axes	Polycentric	Polycentric
Flexion Angle without Socket	Approx 150°	Approx 150°
Maximum Patient Weight	136kg	136kg
Mobility Class	1, 2	1, 2
Warranty	3 years	3 years

NKFM1

This lightweight, polycentric knee has a pneumatic cylinder that provides a smooth swing phase control. It is compact and slim, making it an ideal option for children who have outgrown paediatric knee units or adults who require a slim cosmesis. When flexed, the knee's design still allows a neat and shapely cosmesis to be produced.

Further features include adjustable geometry. This allows the knee's geometric stability to be increased or decreased, dependant upon the patient's ability. This makes it particularly suitable wherever there is a need to readily change the way the unit transitions from stance to swing phase, whilst still providing positive stance stability, such as on a hip disarticulation prosthesis.



Features and Benefits


- Pneumatic swing phase control the independent adjustment of the flexion and extension valves, allows the swing phase to be easily set up to meet the individual needs of the user. On extension, the knee geometry automatically provides stance stability
- Adjustable stance phase geometry can be easily adjusted to provide the transition from stance to swing that most suits the user's requirements
- Polycentric joint construction provides improved ground clearance at mid swing, reducing the risk of catching the toe and stumbling
- Lightweight and robust
- Compact and slim
- · High stance phase stability
- High flexion angle at 160°



Adjustable stance geometry



Pneumatic swing phase control



Ordering Information

Trial Period - There is no trial period on this knee.

Mobility Class and Weight Limit

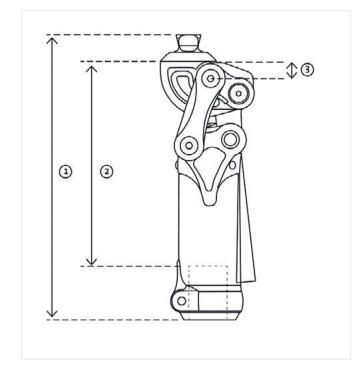


Part Number | Description

Pneumatic, load dependent polycentric safety knee joint

Technical Information

Material	Aluminium
Amputation Level	Transfemoral
Total Fitted Height (1)	Approx 195mm
Effective Module Height (2)	Approx 160mm
Fitted Height (3)	Approx 18mm
Weight	Approx 650g
Ground Clearance	Approx 1.3cm
Proximal Connector	Pyramid
Distal Connector	Integral 30mm tube receiver
Swing Phase	Pneumatic
Stance Phase	Adjustable stance geometry
Axes	Polycentric
Flexion Angle without Socket	Approx 160°
Maximum Patient Weight	125kg
Mobility Class	2, (3)
Warranty	3 years



To order contact customerservices@steepergroup.com

NOP4

The Össur NOP4 is a slim and lightweight monocentric knee unit, which has a weight activated stance control mechanism, with pneumatic swing phase control.

This popular design can be easily adjusted to allow a very positive brake, while maintaining a smooth transition into swing.

Features and Benefits

- Compact and lightweight
- Monocentric construction with finely adjustable stance stability brake
- Angular alignment adjustment
- Smooth transition into a controlled adjustable swing phase
- Pneumatic swing phase with independent adjustment of flexion and extension, allowing the unit to be set up to suit a range of individual walking speeds
- High knee flexion angle of 145°



Weight activated brake



High knee flexion angle 145°



Ordering Information

Trial Period - There is no trial period on this knee.

Mobility Class and Weight Limit



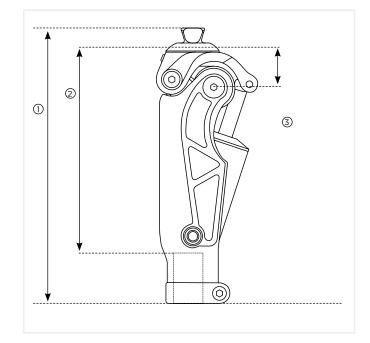
	=	
NOP4	Pneumatic, monocentric knee with weight	
	activated brake.	

Spare Parts Ordering Information



Spare Knee Cover N1970762

Material	Aluminium
Amputation Level	Transfemoral
Total Fitted Height (1)	Approx 198mm
Effective Module Height (2)	Approx 146mm
Fitted Height (3)	Approx 26mm
Weight	Approx 680g
Proximal Connector	Pyramid
Distal Connector	Integral 30mm tube receiver
Swing Phase	Pneumatic
Stance Phase	Load-dependent brake system
Axes	Monocentric
Flexion Angle without Socket	Approx 145°
Maximum Patient Weight	100kg
Mobility Class	2, (3)
Warranty	3 years



NOP5

NOP5 / NKP5

The polycentric construction of the NOP5/ NKP5 provides good stance stability, thanks to its geometry, as well as a smooth pneumatically controlled swing phase, with independent flexion and extension adjustments. A male pyramid adapter is included with the NOP5 to allow for angular adjustments. The NKP5 comes with a laminating adapter and adjustable alignment discs, making it ideal for patients with very long residual limbs.

CES OSS KO7: Use this code to read the NOP5/ NKP5 clinical evaluation summary on the Steeper website.

Features and Benefits

- Polycentric construction provides improved ground clearance in swing phase
- Smooth transition into a controlled adjustable swing
- Pneumatic swing phase with independent adjustment of flexion and extension
- Integral extension assist spring and needle roller bearings
- Adapter allows unlimited rotation and 5mm of shift in any direction with either version, as is 10° of angular adjustment (achieved on the NKP5 by means of a pair of wedge-shaped rotatable discs)
- High knee flexion angle 145° allows more freedom of movement and wearing comfort





High knee flexion angle





Integrated extension spring: The integrated extension assist spring is adjustable to suit individual requirements.

Ordering Information

Trial Period - There is no trial period on this knee.

Mobility Class and Weight Limit



Part Number	Description
NOP5	Polycentric pneumatic knee joint with pyramid adapter
NKP5	Polycentric pneumatic knee joint with laminating adapter

Spare Parts Ordering Information

Knees - Össur® - NOP5 / NKP5



Threaded Adapter N1633121

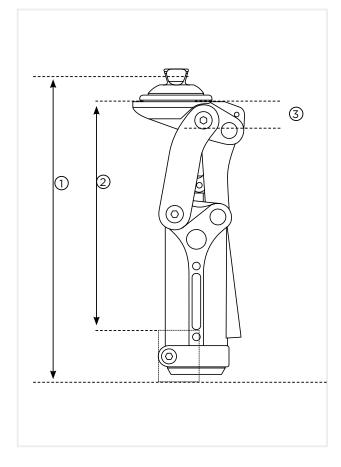


Pyramid Adapter Kit N1970863



Laminating Adapter Kit N1970862

	NOP5	NKP5
Material	Aluminium	Aluminium
Amputation Level	Transfemoral	Knee disarticulation, transfemoral
Total Fitted Height (1)	Approx 195mm	Approx 200mm
Effective Module Height (2)	Approx 160mm	Approx 165mm
Fitted Height (3)	Approx 18mm	Approx 23mm
Weight	Approx 770g	Approx 785g
Ground Clearance	Approx 1.3cm	Approx 1.3cm
Distal Connector	Integral 30mm tube receiver	Integral 30mm tube receiver
Swing Phase	Pneumatic	Pneumatic
Stance Phase	Stable stance geometry	Stable stance geometry
Axes	Polycentric	Polycentric
Flexion Angle without Socket	Approx 145°	Approx 145°
Maximum Patient Weight	125kg	125kg
Mobility Class	2, (3)	2, (3)
Warranty	3 years	3 years



The NOHP3 polycentric knee provides a high degree of geometric stance stability and a smooth pneumatically controlled swing phase thanks to its long side links. Patients in Mobility Class 3 can benefit from the High Performance cylinder, which has independent flexion and extension adjustments.

CES OSS KO3: Use this code to read the NOHP3 clinical evaluation summary on the Steeper website.

Features and Benefits

- Polycentric construction provides improved ground clearance in swing phase
- Transition into swing phase adjustable by means of stance wedges
- Pneumatic cylinder with independent flexion and extension adjustments
- Unlimited rotation and 5mm of shift in any direction are possible



Unlimited rotation and 5mm of shift



High knee flexion angle 150°



Ordering Information

Trial Period - There is no trial period on this knee.

Mobility Class & Weight Limit



Part Number | Description

NOHP3

Pneumatic knee joint with pyramid adapter



Spare Knee Cover N1970763

Spare Parts Ordering Information



Threaded Adapter

Stance Wedge Kit

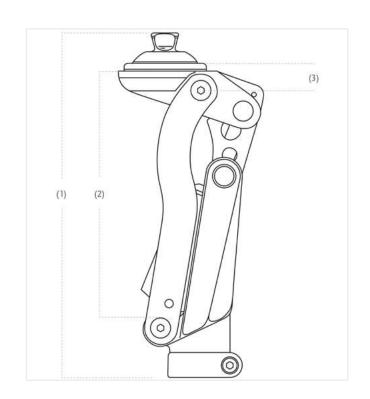
N1970970



Pyramid Adapter Kit N1970863



Laminating Adapter Kit N1970862



Material	Aluminium
Amputation Level	Transfemoral
Total Fitted Height (1)	Approx 215mm
Effective Module Height (2)	Approx 158mm
Fitted Height (3)	Approx 18mm
Weight	Approx 1025g
Ground Clearance	Approx 1.5cm
Distal Connector	Integral 30mm tube receiver
Swing Phase	Pneumatic
Stance Phase	Adjustable stance geometry
Axes	Polycentric
Flexion Angle without Socket	Approx 150°
Maximum Patient Weight	125kg
Mobility Class	2, (3)
Warranty	3 years

NOPASO / NKPASO

The polycentric construction of these knees provide a high degree of geometric stance stability, by means of their long side links. A smooth pneumatically controlled swing phase automatically adapts to a wide range of walking speeds (up to 7km/h) for a simple setup that requires no adjustment.

The NOPASO comes with a male pyramid adapter for angular adjustment, whereas the NKPASO comes with a laminating adapter with adjustable alignment discs, making it ideal for patients with very long residual limbs.

CES OSS KO9: Read the NOPASO/NKPASO clinical evaluation summary on the Steeper website.

Features and Benefits

- Auto-adaptive pneumatic cylinder allows a wide range of walking speeds as the cylinder automatically and instantly responds to the user's inputs, whilst maintaining a safe stance phase
- Transition into swing phase adjustable by means of stance wedges
- Geometric design creates stance phase stability at
- Polycentric construction provides improved ground clearance in swing phase
- Adapter allows unlimited rotation and 5mm of shift in any direction with either version, as is 10° of angular adjustment



Auto-adaptive pneumatic swing phase control



Adjustable stance geometry through wedges

NOPASO





Unlimited rotation and 5mm Polycentric stance stability

Ordering Information

Trial Period - There is no trial period on this knee.

Mobility Class and Weight Limit



Part Number	Description
NOPASO	Pneumatic knee joint with pyramid adapter
NKPASO	Pneumatic knee joint with laminating adapter

Spare Parts Ordering Information

Knees - Össur® - NOPASO / NKPASO



Pyramid Adapter Kit N1970863



Laminating Adapter Kit N1970862

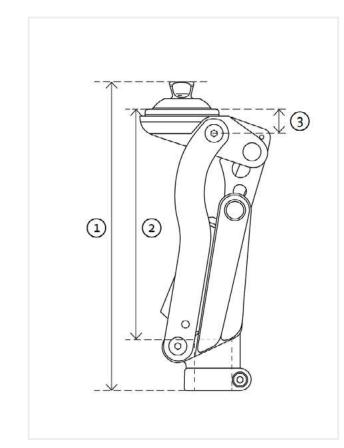


Threaded Adapter N1633121



Stance Wedge Kit N1970970

	NOPASO	NKPASO
Material	Aluminium and Carbon	Aluminium and Carbon
Amputation Level	Above knee	Knee disarticulation, transfemoral
Total Fitted Height (1)	Approx 215mm	Approx 207mm
Effective Module Height (2)	Approx 158mm	Approx 168mm
Fitted Height (3)	Approx 18mm	Approx 27mm
Weight	Approx 1050g	Approx 1065g
Ground Clearance	Approx 1.5cm	Approx 1.5cm
Distal Connector	Integral 30mm tube receiver	Integral 30mm tube receiver
Swing Phase	Pneumatic	Pneumatic
Stance Phase	Adjustable stance geometry	Adjustable stance geometry
Axes	Polycentric	Polycentric
Flexion Angle without Socket	Approx 150°	Approx 150°
Maximum Patient Weight	136kg	136kg
Mobility Class	(2), 3, 4	(2), 3, 4
Warranty	3 years	3 years



Kinegen Wave



The Kinegen Wave provides users with a number of technical advantages which are necessary for optimal safety and natural movement.

The high-quality knee joint is complemented by the modern design that is seen in the well-known models of the Kinegen series. A polycentric knee joint that has a high stance phase stability due to a posterially positioned pivot point, suitable for K2 users. The mechanical shortening in the swing phase enables increased ground clearance whilst the manual lock provides additional safety. Users can move freely and carefree in fresh, salt or chlorinated water thanks to its water-resistant materials.

Waterproof*



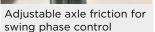
*Waterproof note: Following exposure to chlorinated water, rinse immediately with fresh water and dry.



Features and Benefits

- Integrated extension assist spring
- High stance phase safety due to polycentric design
- Ability to easily switch between free knee and locked knee
- 125kg weight limit
- Male pyramid & M36 Thread connection options
- Adjustable axis friction for swing phase control
- Waterproof in fresh, chlorinated and salt water*







Aluminium/stainless steel

Manual lock



Integrated channels for water drainage

Knees - Streifeneder - Kinegen Wave

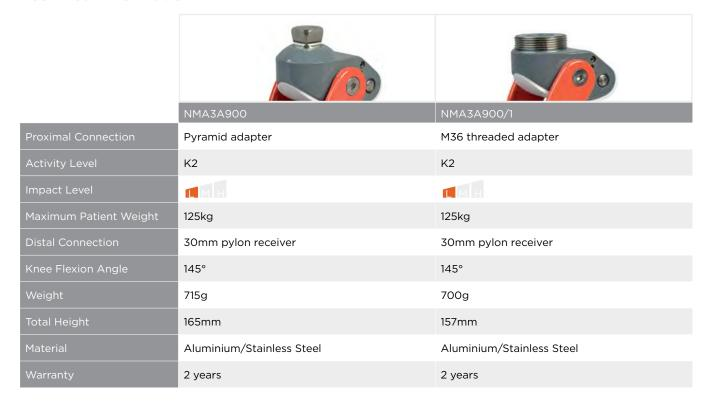
Ordering Information

Trial Period - There is no trial period on this knee, however please contact Customer Services or a Steeper Product Manager to enquire.

Impact Level Descriptions

Low: Low impact activities include walking on uneven surfaces.

Kinegen Wave	
Part Number	Description
NMA3A900	KINEGEN Wave with Pyramid adapter
NMA3A900/1	KINEGEN Wave with M36 Thread adapter





Kinegen Stream

⅓ -3° K3

The Kinegen Stream is a polycentric unit with hydraulic swing phase control and pneumatic extension assist for active users up to 150kg. It is geometrically stable in the stance phase and transitions smoothly into the well controlled swing phase with little effort required and excellent control of the final 10 ° of extension to prevent terminal impact.


The Kinegen Stream has a 'cycling' mode enabled by the user by means of a lateral push button with a bicycle symbol.



Features and Benefits

- For active patients weighing up to 150kg
- 'Cycling' mode enabled by the user by means of a lateral push button with a bicycle symbol
- High performance hydraulic unit with precise adjustment allows an optimal, individual customisation of the joint
- Individually adjustable end position damping to reduce terminal impact
- Convenient front access to easily adjustable hydraulic swing phase damper







'Cycling' mode button

Trial Period - There is no trial period on this knee.

Mobility Class & Weight Limit

Ordering Information



Part Number	Description	Weight Limit
NMA3A2500	Kinegen Stream knee with pyramid adapter	150kg
NMA3A2500/4	Kinegen Stream knee with M36 for use with 4 arm adapter NMA10A25/S	150kg
NMA3A2500/3	Kinegen Stream knee with M36 for use with 3 arm adapter NMA10A21/S	125kg*
NMA22A9	Lamination Dummy (suitable for either adapter)	-

Knees - Streifeneder - Kinegen Stream



The Seattle Select Stance Flexion Knee is a tough polycentric unit which functions to a much higher level than might be expected from a pneumatically controlled knee. The Stance Phase Sensitivity can be adjusted by changing the instant centre of rotation (ICR), which makes the transition into swing phase more or less sensitive.

The flexion and extension resistances of the swing phase control are also independently adjustable, as is the stance flexion resistance, with additional interchangeable stance flexion springs supplied to accommodate a wide range of patient weights and activity levels.

Features and Benefits

- Polycentric geometry creates effective shortening for improved ground clearance mid-swing
- Adjustable stance flexion with 9° of movement provides shock absorption at heel strike
- Independently adjustable flexion and extension of the pneumatic swing phase control
- Adjustable Stance Phase Sensitivity by means of changing the ICR
- Integral extension assist spring
- Available with built-in proximal pyramid or threaded
- Equipped with built-in knee cap, increasing safety and preventing clothing from becoming caught in the mechanism

NSSK615

NSSK615-THR



Knees - Trulife - Seattle Select Stance Flexion Knee

Ordering Information

Trial Period - There is no trial period on this knee.

Impact Level Descriptions

Medium: Medium impact activities including light sports.

High: High impact activities such as running and basketball.

Part Number	Description
NSSK615	Select Stance Flexion Knee with integral pyramid
NSSK615-THR	Select Stance Flexion Knee with M36 threaded top



Use with Threaded Pyramid Adapter	Weight limit	Man.
NTI-O1MS	166kg	APC
Using this adapter with the NSSK615-THR threaded top version of the knee allows a weight limit of 125kg, whilst providing the ease of alignment of the pyramid top version.		
Manufacturor:		

APC = American Prosthetic Components

	NSSK615	NSSK615-THR
Weight Limit	100kg	125kg
Product Weight	1100g	1100g
Overall Height	24cm	23.5cm
Distance to Knee Centre	3cm	2cm
Flexion	145°	145°
Warranty	2 years	2 years

Guardian™ Knee



The Guardian™ Knee by College Park is a lightweight mechanical knee joint, suited to low-impact users learning to stand and walk in rehabilitation. It features a friction brake for stance control and extension assist.

Designed with the clinician and user in mind, it can be easily adjusted for gait matching without having to remove the prosthesis. As the patient progresses, the remote lock feature can be disengaged, allowing the knee to operate as a single knee axis joint and providing the full 145° of anatomical motion.

Features and Benefits

- A simple lock lever is located at the centre of the knee for easy access
- Flexible remote Hand Operated (HOKL) or Semi-Automatic (SAKL) Knee Lock options to change with the user's requirements
- Standard hex key can be used to adjust the extension assist, brake friction and sensitivity, without having to remove the knee
- A small degree of stance flexion improves stability at loading response to mimic an anatomical gait pattern
- The easily adjustable weight-activated brake will disengage when the limb is offloaded sufficiently during pre-swing, at which point an extension assist





Updated remote lock location



Simple to operate remote lock kit

Knees - College Park - Guardian

Ordering Information

Trial Period - There is no trial period on this knee.

Impact Level Descriptions

Low: Daily activities include mostly level ground walking, moving around the home and the community.

Part Number	Description
NGFKA-120	Mechanical knee joint with lock

Spare Parts Ordering Information



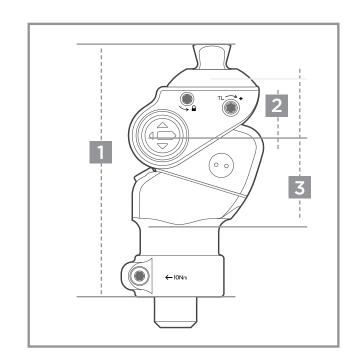
NCP-KELK



Replacement Cable

NCP-LK

Material	Aluminium
Amputation Level	Transfemoral
Total Fitted Height (1)	13.1cm
Dome to Knee Centre Height (2)	2.6cm
Dome to Tube End Contact Height (3)	6.6cm
Weight Limit	125kg
Weight	533g
Proximal Connector	Pyramid
Distal Connector	30mm pylon receiver
Axes	Single-axis
Flexion Angle without Socket	Approx 145°
Impact Level	Low
Torque (Clamp Screw)	10 N-m
Warranty	2 years



Victor™ Knee

★ ⊀ K2

The Victor™ Knee by College Park is a single-axis pneumatic knee joint, that can be adjusted to suit both slow and fast paced walking, suitable for low to moderate activity users. The knee features an adjustable weight-activated friction brake that can be adjusted to control stance phase, making it ideal for patients who want to increase their activity level post-rehabilitation.

Prosthetists can fine-tune the device according to patient preferences, and customise the pneumatic flexion and extension resistance for optimal movement.



Features and Benefits

- Economical option that enables users to feel confident
- Weight-activated friction brake and a small degree of stance flexion offers adjustable stability during stance phase
- Integrated extension assist ensures full extension with every step
- Pneumatic swing phase control accommodates gait across varying walking speeds
- Clinicians can easily adjust the knee to suit the user's preferences using a standard hex key



Easily adjusted features



Integrated friction brake

Knees - College Park - Victor

Ordering Information

Trial Period - There is no trial period on this knee.

Impact Level Descriptions

Low: Daily activities include mostly level ground walking, moving around the home and the community.

Moderate: Daily activities include up to unlimited walking, climbing stairs and occasional moderate lifting (this does not include running).

Part Number	Description
NVPKA-200	Pneumatic knee joint with pyramid adapter

Spare Parts Ordering Information

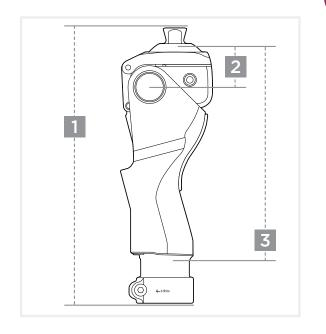
Knee Stop Bumper Replacement Kit

NCP-KSB

Hex Key, 4mm

NCP-HK-4

Material	Aluminium
Amputation Level	Transfemoral
Total Fitted Height (1)	20.4cm
Dome to Knee Centre Height (2)	2.9cm
Dome to Tube End Contact Height (3)	16cm
Weight Limit	125kg
Weight	710g
Proximal Connector	Pyramid
Distal Connector	30mm pylon receiver
Axes	Single-axis
Flexion Angle without Socket	Approx 145°
Impact Level	Low to moderate
Warranty	3 years





The Capital™ knee by College Park Industries is a yielding, hydraulic, single-axis knee joint that is easy to use for both patients and clinicians. This knee effortlessly accommodates the user's variable gait thanks to smooth and responsive hydraulics in both the swing and stance phases. The Capital knee is durable, sleek, and fresh water friendly, with easy mode selection and standard 4mm adjustments for quick setup/ installation. The Capital is a strong, reliable solution for moderate to high activity users.

Waterproof*



*Waterproof note: Following exposure to chlorinated water, rinse immediately with fresh water and dry.

Features and Benefits

- The Capital knee is designed to provide the user with a secure, responsive, and natural experience during the gait cycle
- The Capital Knee accommodates varying speeds from slow to fast using hydraulic control
- Due to its yielding mechanism, the Capital knee allows for controlled flexion of the knee during downhill walking, allowing for steady, smooth steps
- This lightweight, hydraulic knee can withstand many freshwater activities. Patients can wear the Capital in the shower as the moisture will not wear on the system
- The Capital's flexion, extension, and stance flexion resistance can all be adjusted using a 4mm hex wrench - so clinicians can dial in swing flexion and extension as well as stance flexion resistance without having to remove the device



Easy mode selection

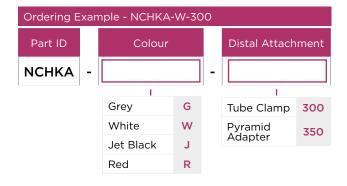


Ordering Information

Trial Period - There is no trial period on this knee.

Impact Level Descriptions

Moderate: Daily activities include up to unlimited walking, climbing stairs and occasional moderate lifting (this does not include running).



Spare Parts Ordering Information

Knees - College Park - Capital™ Knee

Additional Accessories		
Part Number	Description	
NTA-S250-34	34mm Low Profile Tube Adapter, SS, 250mm	
NTA-S430-34	34mm Low Profile Tube Adapter, SS, 430mm	
Replacement P	arts	
Part Number	Description	
NCP-KP	Knee Pad Replacement Kit	
NCP-KHB	Hydraulic Knee Bumper Replacement Kit	
NTRP-J300	Trim Replacement Kit, Jet Black, 34mm Tube Clamp	
NTRP-R300	Trim Replacement Kit, Red, 34mm Tube Clamp	
NTRP-W300	Trim Replacement Kit, White, 34mm Tube Clamp	
NTRP-G300	Trim Replacement Kit, Grey, 34mm Tube Clamp	
NTRP-J350	Trim Replacement Kit, Jet Black, Pyramid Adapter	
NTRP-R350	Trim Replacement Kit, Red, Pyramid Adapter	
NTRP-W350	Trim Replacement Kit, White, Pyramid Adapter	
NTRP-G350	Trim Replacement Kit, Grey, Pyramid Adapter	
NCP-CRK	CPI Capital Cylinder Replacement Kit	

Technical Information

Weight Limit	Impact Level	Weight	Total Flexion	Dome to Knee Centre	Build Height (cm)	Warranty
150kg	Moderate to High	980g (Pylon Receiver) 990g (Pyramid)	130°	17mm	23cm	3 Years











Össur Product Features



- High water vapour, permeability and very good climate exchange characteristics reducing perspiration and odours
- Very high dimensional stability of the silicone structure for an exceptional fit
- Constant compression gradient, even with long-term use
- Microscopically smooth surface to prevent bacterial colonisation and to allow thorough cleaning



- Very high radial stretch for a step-free, gentle and comfortable transition in the matrix area
- Progressive stretch profile for very high soft-tissue grip



Step-free, gentle transition from the

matrix area to the elastic area

- Progressive stretch profile for optimum soft-tissue grip
- Proprioception improved by internal 2-zone matrix



- benefits of the flexible cup
 - Neat distal edge, no fraying

moulded and contained

Durable, special textile cover for

High quality, sheer, elastic Össur

Glides easily over the skin without a

For simplified, shape-moulding and

resulting heel-strike impact in the

wearing comfort because the distal

end of the residual limb is ideally

Improved fit which promotes the

No impairment of the fit or the

secure donning of the liner Very good damping properties for absorbing and thus reducing the

easy comfortable donning

knit for an optimum fit

donning aid or spray



- Very good adaptation to various residual limb shapes due to optimum radial elasticity (transverse stretch)
- Gentle to soft-tissue structures by preventing longitudinal stretch



- Guaranteed follow-up supply
- Size and serial number coded for traceability and documentation



- Proprioception improved by internal
- Unique gliding surface coating for simple socket donning and doffing
- Simple, residue-free cleaning for the best possible hygiene
- Excellent stretch characteristics through elimination of textile cover



- Umbrellan is a patented knitted fabric, combining very high elasticity with electromagnetic
- Increased well-being and mobility by alleviation and/or removal of phantom pain, sensations and idiopathic residual limb pain



- More independence thanks to Easy Glide PLUS coating
- No alcohol spray needed for turning the liner inside out or putting it on



- Adaptation to different residual thigh shapes thanks to very good radial elasticity (transverse stretch)
- Gentle to the soft-tissue structures by inhibiting longitudinal stretch
- More accurate control of the prosthesis with the residual limb due to improved proprioception

Össur Liner Overview

Össur	Liners	First	First 3	Soft C	Sensitive 3C	Sensitive 6C	Protect 3C	Protect 3C Cushion	Relax 3C/3C Cushion	Relax 6C/6C Cushion
Indica	tions	Primary prosthesis	Primary prosthesis	Good residual limb	Sensitive residual limb tenderness to pressure	Sensitive residual limb tenderness to pressure	Diabetic, dry, atrophic skin allergies	Diabetic, dry, atrophic skin allergies	Phantom pain, sensations, idiopathic residual limb pain	Phantom pain, sensations, idiopathic residual limb pain
Mobili	ty Class 1-4	1, 2	1, 2	1, 2, 3, 4	1, 2	1, 2	1, 2, 3	1, 2, 3, 4	1, 2, 3, 4	1, 2, 3, 4
	Even residual limb shape, decreasing slightly distally, good soft- tissue cover	A	•	A	•	•	A	A	A	A
	Residual limb more bony, rather poor soft-tissue cover and/or with scars	•	A	•	•	A	A	A	•	A
	Residual limb more conical, good soft- tissue	•	A	•	A	•	A	A	A	•

● Suitable ▲ Particularly suitable

Össur Liners	AKOS TFS	AKOS TFC	Relax TFS	Relax TFC	4Seal Classic TFS	4Seal Classic TFC	4Seal Senso TFS	4Seal Senso TF0
					J	V		
Indications	Promotes grip between prosthesis and residual limb	Promotes grip between prosthesis and residual limb	Phantom pain, sensations, idiopathic residual limb	Phantom pain, sensations, idiopathic residual limb	Suction seal suspension plus phantom pain relief	Suction seal suspension plus phantom pain relief	Suction seal suspension plus phantom pain relief	Suction seal suspension plus phantor pain relief
Mobility Class 1-4	1, 2, 3, 4	1, 2, 3, 4	1, 2, 3, 4	1, 2, 3, 4	1, 2, 3, 4	1, 2, 3, 4	1, 2, 3, 4	1, 2, 3, 4
TFS, even residua limb shape	1	•	A	•	A	•	A	•
TFC, conical residual limb shape	•	A	•	•	•	•	•	A

■ Suitable AParticularly suitable

First Liner

The First liner is a clear, soft silicone interface liner that is suitable for for transtibial (below knee) amputees with good soft tissue coverage up to mobility class 2. The unique self-gliding surface on the outside of the liner allows the liner to be fitted and removed easily from the socket without the need for time consuming sprays. The liner features a two-zone matrix which reduces shear forces on the underlying soft tissue. As there is no fabric cover there is no restriction of the liner's radial elasticity.

CES OSS LO1: Use this code to read the First liner clinical evaluation summary on the Steeper website.



Features and Benefits







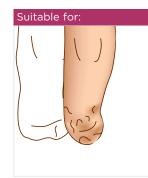


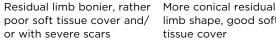


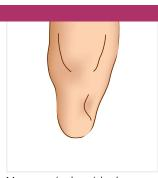
Residual Limb Suitability



Even residual limb shape, decreasing slightly distally, good soft tissue cover





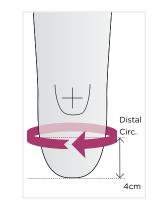


limb shape, good soft tissue cover

Ordering Information

Size	Part Number
18cm	NMF92118
20cm	NMF92120
22cm	NMF92122
23.5cm	NMF92123
25cm	NMF92125
26.5cm	NMF92126
28cm	NMF92128
30cm	NMF92130
32cm	NMF92132
34cm	NMF92134
36cm	NMF92136
38cm	NMF92138
40cm	NMF92140
42cm	NMF92142
45cm	NMF92145

Size Selection



Determining the size

- 1. Measure the circumference of the residual limb 4cm above the distal end of the residual limb.
- 2. Attention: Bony structures (e.g. end of the tibia) must be included in the circumference. If the distal tibia is not located within the above measurement, measure higher than 4cm above the distal end of the residual limb.
- 3. The circumference minus 0-1 liner size determines the size to be ordered.

Determining the matrix

- 1. Measure the distance from the distal end of the residual limb to the head of the fibula.
- 2. Attention: The matrix must not go above the head of the fibula.

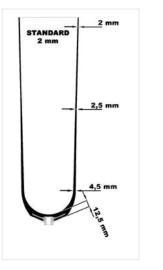
Notes on trimming

- 1. The matrix must not be cut.
- 2. The trim line for a lower leg prosthesis should lie at least 10cm above the region of the socket
- 3. Use the Össur pinking scissors for trimming (Part No. N1950006).

Technical Information

Material	Silicone, Transparent
Matrix	Proprioceptive 2-zone matrix, internal 10+3cm
Length	Approx 35cm
Amputation Level	Transtibial
Distal Connector	Pin Adapter
Items Included	Silicone glue, Össur washing and drying stand
Warranty	6 months

Liners - Össur® - First





Replaceable With:



Össur Liner Soft C

Page 154

First 3 Liner

The First 3 liner is a clear, soft silicone interface liner with thicker distal walls for added cushioning. It is suitable for below knee (transtibial) users who have a mobibility class of 2. It features the unique self-gliding outer surface that makes it easier for socket donning and doffing, without the need for alcohol sprays or talcum powder. The liner has a 2-zone matrix which reduces shear forces on the underlying soft tissue. As there is no fabric cover there is no restriction of the liner's radial elasticity.

CES OSS L01: Use this code to read the First liner clinical evaluation summary on the Steeper website.



Features and Benefits





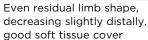


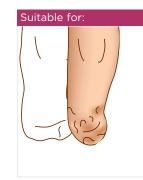


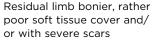


Residual Limb Suitability









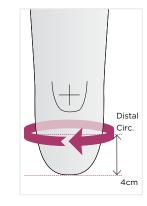


More conical residual limb shape, good soft tissue cover

Ordering Information

Size	Part Number
18cm	NMF94118
20cm	NMF94120
22cm	NMF94122
23.5cm	NMF94123
25cm	NMF94125
26.5cm	NMF94126
28cm	NMF94128
30cm	NMF94130
32cm	NMF94132
34cm	NMF94134
36cm	NMF94136
38cm	NMF94138
40cm	NMF94140
45cm	NMF94145

Size Selection



Determining the size

- 1. Measure the circumference of the residual limb 4cm above the distal end of the residual limb.
- 2. Attention: Bony structures (e.g. end of the tibia) must be included in the circumference. If the distal tibia is not located within the above measurement, measure higher than 4cm above the distal end of the residual limb.
- 3. The circumference minus 0-1 liner size determines the size to be ordered.

Determining the matrix

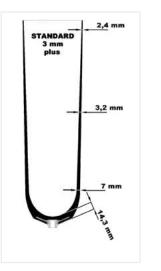
- 1. Measure the distance from the distal end of the residual limb to the head of the fibula.
- 2. Attention: The matrix must not go above the head of the fibula.

Notes on trimming

- 1. The matrix must not be cut.
- 2. The trim line for a lower leg prosthesis should lie at least 10cm above the region of the socket edge.
- 3. Use the Össur pinking scissors for trimming (Part No. N1950006).

Technical Information

Material	Silicone, Transparent
Matrix	Proprioceptive 2-zone matrix, internal 10+3cm
Length	Approx 35cm
Amputation Level	Transtibial
Distal Connector	Pin Adapter
Items Included	Silicone glue, Össur washing and drying stand
Warranty	6 months





Replaceable With:



Össur Liner Protect 3C Page 140

Össur Liner Relax 3C Page 150



Soft C Liner

The Soft C liner is a silicone interface liner suitable for all mobility classes of below knee (transtibial) amputees with good or limited soft tissue coverage. This liner can be easily fitted and removed from the socket thanks to the durable outer textile cover that eliminates the need for time-consuming sprays.

CES OSS LO2: Use this code to read the Soft C liner clinical evaluation summary on the Steeper website.



Features and Benefits











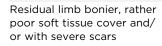


Residual Limb Suitability



Even residual limb shape, decreasing slightly distally, good soft tissue cover





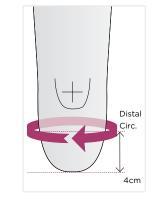


More conical residual limb shape, good soft tissue cover

Ordering Information

Size	Part Number
18cm	NM890418
20cm	NM890420
22cm	NM890422
23.5cm	NM890423
25cm	NM890425
26.5cm	NM890426
28cm	NM890428
30cm	NM890430
32cm	NM890432
34cm	NM890434
36cm	NM890436
38cm	NM890438
40cm	NM890440
42cm	NM890442
45cm	NM890445

Size Selection



Determining the size

- 1. Measure the circumference of the residual limb 4cm above the distal end of the residual limb.
- 2. Attention: Bony structures (e.g. end of the tibia) must be included in the circumference. If the distal tibia is not located within the above measurement, measure higher than 4cm above the distal end of the residual limb.
- 3. The circumference minus 0-1 liner size determines the size to be ordered.

Determining the matrix

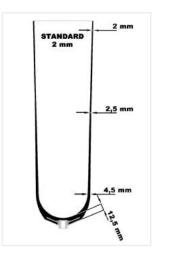
- 1. Measure the distance from the distal end of the residual limb to the head of the fibula.
- 2. Attention: The matrix must not go above the head of the fibula.

Notes on trimming

- 1. The matrix must not be cut.
- 2. The trim line for a lower leg prosthesis should lie at least 10cm above the region of the socket
- 3. Use the Össur pinking scissors for trimming (Part No. N1950006).

Technical Information

Material	Silicone
Matrix	2-zone matrix, internal 10+3cm
Length	Approx 35cm
Amputation Level	Transtibial
Distal Connector	Pin Adapter
Items Included	Silicone glue, Össur washing and drying stand
Warranty	6 months





Replaceable With:



Össur First Liner Page 130

Sensitive 3C Liner

The Sensitive 3C liner is a silicone interface liner that is suitable for below knee (transtibial) amputees with reduced soft tissue coverage and/or scar tissue up to mobility class 2 due to the soft silicone cushioning. A durable outer textile cover allows the liner to be fitted and removed easily from the socket without the need for time-consuming sprays.

CES OSS LO3: Use this code to read the Sensitive 3C liner clinical evaluation summary on the Steeper website.



Features and Benefits







Elevible cup



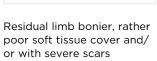


Residual Limb Suitability



Even residual limb shape, decreasing slightly distally, good soft tissue cover





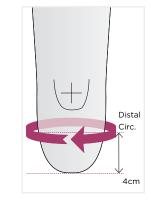


More conical residual limb shape, good soft tissue cover

Ordering Information

Size	Part Number
18cm	NM891518
20cm	NM891520
22cm	NM891522
23.5cm	NM891523
25cm	NM891525
26.5cm	NM891526
28cm	NM891528
30cm	NM891530
32cm	NM891532
34cm	NM891534
36cm	NM891536
38cm	NM891538
40cm	NM891540
42cm	NM891542
45cm	NM891545

Size Selection



Determining the size

- 1. Measure the circumference of the residual limb 4cm above the distal end of the residual limb.
- 2. Attention: Bony structures (e.g. end of the tibia) must be included in the circumference. If the distal tibia is not located within the above measurement, measure higher than 4cm above the distal end of the residual limb.
- 3. The circumference minus 0-1 liner size determines the size to be ordered.

Determining the matrix

- 1. Measure the distance from the distal end of the residual limb to the head of the fibula.
- 2. Attention: The matrix must not go above the head of the fibula.

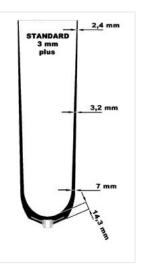
Notes on trimming

- 1. The matrix must not be cut.
- 2. The trim line for a lower leg prosthesis should lie at least 10cm above the region of the socket edge.
- 3. Use the Össur pinking scissors for trimming (Part No. N1950006).

Technical Information

Material	Silicone
Matrix	2-zone matrix, internal 10+3cm
Length	Approx 35cm
Amputation Level	Transtibial
Distal Connector	Pin Adapter
Items Included	Silicone glue, Össur washing and drying stand
Warranty	6 months

Liners - Össur® - Sensitive 3C





Replaceable With:



Össur Liner Protect 3C Page 140



Össur Liner Relax 3C

Page 150




Össur Liner First 3

Page 132

Sensitive 6C Liner

The Sensitive 6C liner is a silicone interface liner that is suitable for below knee (transtibial) amputees with reduced soft tissue coverage and/or scar tissue up to mobility class 2 due to the soft silicone's additional cushioning. A durable outer textile cover allows the liner to be fitted and removed from the socket easily without the need for time-consuming sprays.

CES OSS LO3: Use this code to read the Sensitive 6C liner clinical evaluation summary on the Steeper website.



Features and Benefits











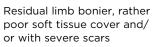


Residual Limb Suitability



Even residual limb shape, decreasing slightly distally, good soft tissue cover





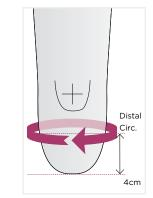


More conical residual limb shape, good soft tissue cover

Ordering Information

Size	Part Number
18cm	NM891418
20cm	NM891420
22cm	NM891422
23.5cm	NM891423
25cm	NM891425
26.5cm	NM891426
28cm	NM891428
30cm	NM891430
32cm	NM891432
34cm	NM891434
36cm	NM891436
38cm	NM891438
40cm	NM891440
42cm	NM891442
45cm	NM891445

Size Selection



Determining the size

- 1. Measure the circumference of the residual limb 4cm above the distal end of the residual limb.
- 2. Attention: Bony structures (e.g. end of the tibia) must be included in the circumference. If the distal tibia is not located within the above measurement, measure higher than 4cm above the distal end of the residual limb.
- 3. The circumference minus 0-1 liner size determines the size to be ordered.

Determining the matrix

- 1. Measure the distance from the distal end of the residual limb to the head of the fibula.
- 2. Attention: The matrix must not go above the head of the fibula.

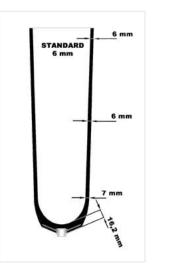
Notes on trimming

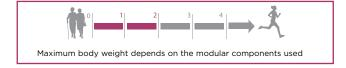
- 1. The matrix must not be cut.
- 2. The trim line for a lower leg prosthesis should lie at least 10cm above the region of the socket edge.
- 3. Use the Össur pinking scissors for trimming (Part No. N1950006).

Technical Information

Material	Silicone
Matrix	2-zone matrix, internal 10+3cm
Length	Approx 35cm
Amputation Level	Transtibial
Distal Connector	Pin Adapter
Items Included	Silicone glue, Össur washing and drying stand
Warranty	6 months

Liners - Össur® - Sensitive 6C





Replaceable With:



Össur Relax 6C Page 152

Protect 3C Liner

The Protect 3C liner is a soft silicone liner that is particularly suitable for below knee (transtibial) amputees with reduced soft tissue coverage and/or poor skin condition up to mobility class 3. It contains a surgical grade oil and vitamin E which reduces adhesion, making the liner easier to apply and remove and may improve skin condition in as little as 3 days.

This liner's extra wall thickness provides excellent cushioning and comfort. The liner can be easily fitted and removed from the socket thanks to an outer textile cover that eliminates the need for time-consuming sprays.

CES OSS LO5: Use this code to read the Protect 3C liner clinical evaluation summary on the Steeper website.



Features and Benefits









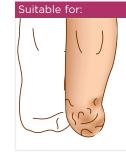


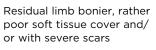


Residual Limb Suitability



Even residual limb shape, decreasing slightly distally, good soft tissue cover





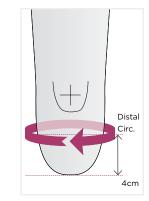


More conical residual limb shape, good soft tissue cover

Ordering Information

Size	Part Number
18cm	NMC97118
20cm	NMC97120
22cm	NMC97122
23.5cm	NMC97123
25cm	NMC97125
26.5cm	NMC97126
28cm	NMC97128
30cm	NMC97130
32cm	NMC97132
34cm	NMC97134
36cm	NMC97136
38cm	NMC97138
40cm	NMC97140
42cm	NMC97142
45cm	NMC97145

Size Selection



Determining the size

- 1. Measure the circumference of the residual limb 4cm above the distal end of the residual limb.
- 2. Attention: Bony structures (e.g. end of the tibia) must be included in the circumference. If the distal tibia is not located within the above measurement, measure higher than 4cm above the distal end of the residual limb.
- 3. The circumference minus 0-1 liner size determines the size to be ordered.

Determining the matrix

- 1. Measure the distance from the distal end of the residual limb to the head of the fibula.
- 2. Attention: The matrix must not go above the head of the fibula.

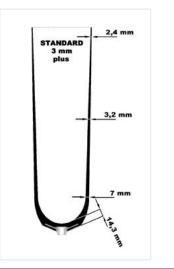
Notes on trimming

- 1. The matrix must not be cut.
- 2. The trim line for a lower leg prosthesis should lie at least 10cm above the region of the socket edge.
- 3. Use the Össur pinking scissors for trimming (Part No. N1950006).

Technical Information

Material	Silicone gel, opaque
Matrix	2-zone matrix, internal 10+3cm
Length	Approx 35cm
Amputation Level	Transtibial
Distal Connector	Pin Adapter
Items Included	Silicone glue, Össur washing and drying stand
Warranty	6 months

Liners - Össur® - Protect 3C





Replaceable With:



Össur Liner Sensitive 3C

Page 136



Össur Liner Relax 3C

Page 150

Össur Liner First 3



Page 132

143

Protect 3C Cushion Liner

The Protect 3C Cushion liner is a soft silicone liner that is particularly suitable for below knee (transtibial) amputees with reduced soft tissue coverage and/or poor skin condition up to mobility class 3. It contains a surgical grade oil and vitamin E, which reduces adhesion, making the liner easier to apply and remove and may improve skin condition in as little as 3 days.

Designed to be used in a total contact socket with expulsion valve and suction sleeve, such as the Össur Genu, a high level of suspension can be achieved. The extra wall thickness of this liner provides very good cushioning and high comfort. An outer texture cover allows the liner to be fitted and removed from the socket easily without the need for time-consuming sprays.



Features and Benefits







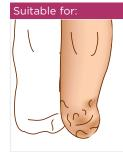




Residual Limb Suitability



Even residual limb shape, decreasing slightly distally, good soft tissue cover





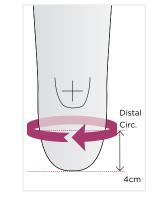
Residual limb bonier, rather poor soft tissue cover and/ or with severe scars

More conical residual limb shape, good soft tissue cover

Ordering Information

Size	Part Number
18cm	NMC97318
20cm	NMC97320
22cm	NMC97322
23.5cm	NMC97323
25cm	NMC97325
26.5cm	NMC97326
28cm	NMC97328
30cm	NMC97330
32cm	NMC97332
34cm	NMC97334
36cm	NMC97336
38cm	NMC97338
40cm	NMC97340
42cm	NMC97342
45cm	NMC97345

Size Selection



Determining the size

- 1. Measure the circumference of the residual limb 4cm above the distal end of the residual limb.
- 2. Attention: Bony structures (e.g. end of the tibia) must be included in the circumference. If the distal tibia is not located within the above measurement, measure higher than 4cm above the distal end of the residual limb.
- 3. The circumference minus 0-1 liner size determines the size to be ordered.

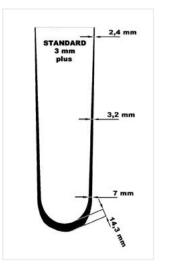
Notes on trimming

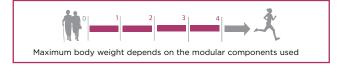
- 1. The matrix must not be cut.
- 2. The trim line for a lower leg prosthesis should lie at least 10cm above the region of the socket
- 3. Use the Össur pinking scissors for trimming (Part No. N1950006).

Technical Information

Material	Silicone gel, opaque
Length	Approx 35cm
Amputation Level	Transtibial
Distal Connector	None
Items Included	Silicone glue, Össur washing and drying stand
Warranty	6 months

Liners - Össur® - Protect 3C Cushion





Replaceable With:



Össur Relax 3C Cushion Page 150

4Seal TFS and TFC Classic Liners

These 4Seal Liners are designed for use in a socket with a distal expulsion valve and provides excellent suspension by means of its four integral seals.

The Easy Glide surface and flexible nature of the seals make the liner simple to roll on and negates the need for any lubricant when donning the socket.

The Umbrellan fabric, which is contained within the silicone as part of the liner matrix, provides both increased durability as well as pain relief from phantom limb pain, phantom limb sensation, and idiopathic residual limb pain.

CES OSS L13: Use this code to read the 4Seal TFS and TFC Classic liners clinical evaluation summary on the Steeper website.

Features and Benefits











Residual Limb Suitability





Even residual limb shape

Conical end of the residual limb



Ordering Information

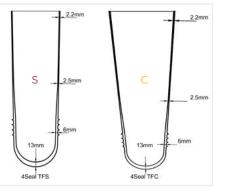
4Seal TF	S	4Seal TFC		
Size	Part Number	Size	Part Number	
26.5cm	NM891726	25cm	NM891825	
28cm	NM891728	26.5cm	NM891826	
30cm	NM891730	28cm	NM891828	
32cm	NM891732	30cm	NM891830	
34cm	NM891734	32cm	NM891832	
36cm	NM891736	34cm	NM891834	
38cm	NM891738	36cm	NM891836	
40cm	NM891740	38cm	NM891838	
45cm	NM891745	40cm	NM891840	
50cm	NM891750			
36cm 38cm 40cm 45cm	NM891736 NM891738 NM891740 NM891745	34cm 36cm 38cm	NM891834 NM891836 NM891838	



Technical Information

Liners - Össur® - 4Seal TFS and TFC Classic

Material	Silicone, transparent
Matrix	Continuous fabric within the silicone
Length	Approx 40cm
Amputation Level	Transfemoral
Items Included	Instruction manual, drying stand, Umbrellan pain relief diary and pain scale
Warranty	6 months



Size Selection

Distal Circ. D (Height 4cm)	Res.Limb Length L 10 - 15	Res.Limb Length L 15 - 20	Res.Limb Length L 20 - 25	Res.Limb Length L 25 - 30	Res.Limb Length L 30 - 35	Liner Size
		Proximal Circumference P*				
24 - 26.5	- 30 >	- 34 >	- 36 >	- 39 >	- 42 >	25
26.5 - 28	< 31 >	< 35 >	< 38 >	< 41 >	< 44 >	26.5
28 - 30	< 33 >	< 37 >	< 40 >	< 43 >	< 46 >	28
30 - 32	< 35 >	< 39 >	< 42 >	< 46 >	< 49 >	30
32 - 34	< 36 >	< 41 >	< 45 >	< 48 >	< 52 >	32
34 - 36	< 38 >	< 43 >	< 47 >	< 51 >	< 54 >	34
36 - 38	< 40 >	< 45 >	< 49 >	< 53 >	< 57 >	36
38 - 40	< 42 >	< 47 >	< 51 >	< 56 >	< 60 >	38
40 - 45	< 44 >	< 49 >	< 54 >	< 58 >	< 62 >	40
45 - 50	S	S	S	S	S	45
50 - 55	S	S	S	S	S	50
	S C	S C	S C	S C	S C	

Össur 4Seal Volume Management Sock

The Össur volume compensation stocking with integrated non-slip top band also features innovative EASY CUT technology. The stocking compensates for variations in volume and can easily be shortened to five different lengths without having to separate it, meaning no additional sewing is necessary.



	Ordering	Information			
	Size	Össur 4Seal TFS Size	Össur 4Seal TFC Size	Length	Part Number
	X Small	18 - 23.5cm	-	24cm	N1880009
2	Small	26.5 - 32cm	25 - 28cm	24cm	N1880010
1	Medium	34 - 40cm	30 - 34cm	24cm	N1880011
	Large	45 - 50cm	36 - 40cm	24cm	N1880012

Determining the size

- 1. Determine the circumferential dimension D (distal) of the residual limb 4cm above the distal end. The circumferential dimension minus 0-1 results in the Össur liner size. Attention: Bony structures (such as the edge of the femur) must be included in the circumferential dimension.
- Determine the residual limb length L, from the end (minus 4cm) to the inseam height (perineum).
- Determine the circumferential dimension P (proximal) at the inseam height (perineum).*
- 4. The residual limb length and circumference are the basis for selecting the correct version of the Össur liner (transfemoral, standard or conical).

*Explanation of the table: standard / conical A standard liner (= S) applies if the proximal circumference P is below the reference value (<). A conical liner (= C) applies if the proximal circumference P is above the reference value (>).

To order contact customerservices@steepergroup.com

4Seal TFS and TFC Senso Liners

The TFS/TFC above-knee 4Seal Senso liners ensures a secure fit between the residual limb and the prosthesis. The matrix of the 4Seal Senso is woven with a particularly soft thread, this results in a pleasantly smooth surface inside the liner for the care of very sensitive residual limb skin.

The silicone used is very stable, kind to skin and easy to clean. Due to four comfortable and flexible sealing fins, it is possible to provide a pleasant wearing comfort without constriction.

The liner can be turned inside out and applied without the need for alcohol spray, providing more flexibility and independence.

Features and Benefits









Residual Limb Suitability





Even residual limb shape

Conical end of the residual limb



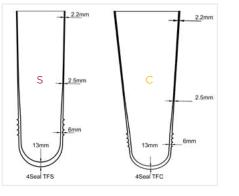
Ordering Information

4Seal Sei	nso TFS	4Seal Senso TFC		
Size	Part Number	Size	Part Number	
26.5cm	NM896326	25cm	NM896425	
28cm	NM896328	26.5cm	NM896426	
30cm	NM896330	28cm	NM896428	
32cm	NM896332	30cm	NM896430	
34cm	NM896334	32cm	NM896432	
36cm	NM896336	34cm	NM896434	
38cm	NM896338	36cm	NM896436	
40cm	NM896340	38cm	NM896438	
45cm	NM896345	40cm	NM896440	
50cm	NM896350			

Technical Information

Liners - Össur® - 4Seal TFS and TFC Senso

Material	Silicone
Matrix	Proprioceptive, continuous, internal
Length	Approx 40cm
Amputation Level	Transfemoral
Items Included	Instruction manual, drying stand
Warranty	6 months



Size Selection

Distal Circ. D (Height 4cm)	Res.Limb Length L 10 - 15	Res.Limb Length L 15 - 20	Res.Limb Length L 20 - 25	Res.Limb Length L 25 - 30	Res.Limb Length L 30 - 35	Liner Size	
		Prox	ximal Circur	nference P*	rence P*		
24 - 26.5	- 30 >	- 34 >	- 36 >	- 39 >	- 42 >	25	
26.5 - 28	< 31 >	< 35 >	< 38 >	< 41 >	< 44 >	26.5	
28 - 30	< 33 >	< 37 >	< 40 >	< 43 >	< 46 >	28	
30 - 32	< 35 >	< 39 >	< 42 >	< 46 >	< 49 >	30	
32 - 34	< 36 >	< 41 >	< 45 >	< 48 >	< 52 >	32	
34 - 36	< 38 >	< 43 >	< 47 >	< 51 >	< 54 >	34	
36 - 38	< 40 >	< 45 >	< 49 >	< 53 >	< 57 >	36	
38 - 40	< 42 >	< 47 >	< 51 >	< 56 >	< 60 >	38	
40 - 45	< 44 >	< 49 >	< 54 >	< 58 >	< 62 >	40	
45 - 50	S	S	S	S	S	45	
50 - 55	S	S	S	S	S	50	
	S C	S C	S C	S C	S C		

Determining the size

- 1. Determine the circumferential dimension D (distal) of the residual limb 4cm above the distal end. The circumferential dimension minus 0-1 results in the Össur liner size. Attention: Bony structures (such as the edge of the femur) must be included in the circumferential dimension. Determine the residual limb length L, from
- the end (minus 4cm) to the inseam height (perineum).
- 3. Determine the circumferential dimension P (proximal) at the inseam height (perineum).*
- 4. The residual limb length and circumference are the basis for selecting the correct version of the Össur liner (transfemoral, standard or conical). *Explanation of the table:

standard /conical A standard liner (= S) applies if the proximal circumference P is below the reference value (<). A conical liner (= C) applies if the proximal circumference P is above the reference value (>).

Össur 4Seal Volume Management Sock

The Össur volume compensation stocking with integrated non-slip top band also features innovative EASY CUT technology. The stocking compensates for variations in volume and can easily be shortened to five different lengths without having to separate it, meaning no additional sewing is necessary.



Ordering	Information			
Size	Össur 4Seal TFS Size	Össur 4Seal TFC Size	Length	Part Number
Small	26.5 - 32cm	25 - 28cm	24cm	N1880010
Medium	34 - 40cm	30 - 34cm	24cm	N1880011
Large	45 - 50cm	36 - 40cm	24cm	N1880012

AKOS TFS and TFC Liners

The AKOS liners are silicone interface liners specifically designed for all mobility classes of above-knee (transfemoral) amputees. The liner has a continuous matrix with minimal axial stretch to make it comfortable to wear and provides a high transverse stretch to ensure optimal soft tissue grip. The flexible fabric ensures an optimal fit at the distal end of the residual limb as well as ease of donning. The gliding outer surface replaces the textile cover which restricts stretch, this also eliminates the need for time-consuming sprays. Orientation marks on the liner help to ensure the liner is donned in the same position each time.

CES OSS L16: Use this code to read the AKOS TFS and TFC Classic liners clinical evaluation summary on the Steeper website.



www.steepergroup.com



Features and Benefits











Residual Limb Suitability





Even residual limb shape

Conical end of the residual limb

Replaceable With:









Össur Liner Relax TFC

Össur Liner Relax TFS

Page 158

Page 158

Ordering Information

Size	AKOS TFS Part Number	AKOS TFC Part Number
24cm	-	NM895624
27cm	NM895527	NM895627
31cm	NM895531	NM895631
35cm	NM895535	NM895635
39cm	NM895539	NM895639
43cm	NM895543	-
47cm	NM895547	-
52cm	NM895552	-

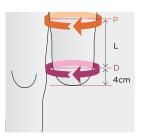
Size Selection

Determining the size

1. Measure circumference D (distal) of the residual limb 4cm above the distal end of the residual limb. The circumference minus 0-1 liner size determines the size to be ordered.

Attention: Bony structures (e.g. transfemoral border) must be included in the circumference. If the distal femur is not located within the above measurement. measure higher than 4cm above the distal end of the residual limb. The soft tissues must be tightly contained.

- 2. Measure the length of the residual limb length L from the end of the residual limb (-4cm) to the perineum.
- 3. Measure circumference P (proximal) at the perineum.*
- 4. The residual limb length and circumference are the basis for choosing the correct version of the Össur Liner (transfemoral, standard or conical).



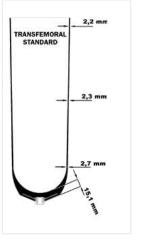
Notes on trimming

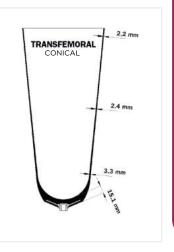
- 1. The matrix must not be cut.
- 2. The trim line for a lower leg prosthesis should lie at least 10cm above the region of the socket edge.
- 3. Use the Össur pinking scissors for trimming (Part No. N1950006).

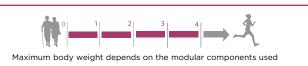
Technical Information

Material	Silicone, transparent
Matrix	Proprioceptive, continuous, internal
Length	Approx 40cm
Amputation Level	Transfemoral
Distal Connector	Pin Adapter
Items Included	Silicone glue, Össur washing and drying stand

Liners - Össur® - AKOS TFS and TFC







1 Distal Circ. D (Height 4cm)	2 Residual Limb Length 10-15cm	2 Residual Limb Length 15-20cm	2 Residual Limb Length 20-25cm	2 Residual Limb Length 25-30cm	2 Residual Limb Length 30-35cm	2 Residual Limb Length 35-40cm	Liner Size
24 - 27	- 28 >	- 30 >	- 33 >	- 35 >	- 37 >	- 40 >	24
27 - 31	- 31 >	- 34 >	- 37 >	- 39 >	- 42 >	- 44 >	27
31 - 35	- 34 >	- 37 >	- 40 >	- 43 >	- 46 >	- 49 >	31
35 - 39	- 39 >	- 42 >	- 45 >	- 48 >	- 52 >	- 55 >	35
39 - 43	- 43 >	- 46 >	- 50 >	- 54 >	- 57 >	- 60 >	39
43 - 47	S	S	S	S	S	S	43
47 - 52	S	S	S	S	S	S	47
52 - 57	S	S	S	S	S	S	52

^{*} Explanation of the table: standard, conical

If the proximal circumference P is below the standard figure {<), it is a standard liner (= S).

If the proximal circumference P is above the standard value (>), it is a conical liner (=C).

Relax 3C Liner

The Relax 3C liner provides a pain-relieving effect from phantom limb pain, phantom limb sensation and idiopathic residual limb pain. This is due to the metallurgical knitted fabric (Umbrellan) in the cover and liner matrix screening against electromagnetic influences.

Electromagnetic shielding: As evidenced in Fisher K, Oliver S, Sedki I, Hanspal R. The effect of electromagnetic shielding on phantom limb pain: A placebo-controlled double-blind crossover trial. Prosthetics and Orthotics International. 2015.



Features and Benefits







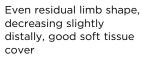






Residual Limb Suitability







More conical residual limb shape, good soft tissue cover

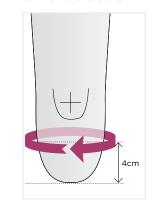


Residual limb bonier, rather poor soft tissue cover and/ or with severe scars

Ordering Information

Size	Part Number
18cm	NM899418
20cm	NM899420
22cm	NM899422
23.5cm	NM899423
25cm	NM899425
26.5cm	NM899426
28cm	NM899428
30cm	NM899430
32cm	NM899432
34cm	NM899434
36cm	NM899436
38cm	NM899438
40cm	NM899440
45cm	NM899445

Size Selection



Determining the size

1. Measure the circumference of the residual limb 4cm above the distal end of the residual limb. Attention: Bony structures (e.g. end of the tibia) must be included

in the circumference. If the distal tibia is not located within the above measurement, measure higher than 4cm above the distal end of the residual limb.

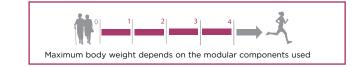
2. The circumference minus 0-1 liner size determines the size to be ordered.

Determining the matrix

- 1. Measure the distance from the distal end of the residual limb to the head of the fibula.
- 2. Attention: The matrix must not protrude beyond the head of the fibula.

Notes on trimming

- 1. The matrix must not be cut.
- 2. The trim line for a lower leg prosthesis should lie at least 10cm above the region of the socket edge.
- 3. Use the Össur pinking scissors for trimming (Part No. N1950006)



Selection Guidelines

Indications

- Idiopathic Limb Pain
- Phantom Limb Pain
- · Phantom Sensations

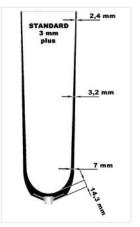
Contraindications

The contraindications listed below are situations in which the Össur RELAX Liner does not show any signs of effect.

- Vascular Residual Limb Pain
- Inflammable Residual Limb Pain
- Proliferative Residual Limb Pain

Technical Information

Material	Silicone, transparent
Matrix	Proprioceptive 2-zone matrix, Internal 0+3cm
Length	Approx 35cm
Amputation Level	Transtibial
Distal Connector	Pin Adapter
Items Included	Silicone glue, Össur washing and drying stand
Warranty	6 months



Replaceable With:



Össur Liner Sensitive 3C Page 136

Össur Liner Protect 3C



Page 140



Össur Liner First 3

Page 132

Liners - Össur® - Relax 6C

The Relax 6C liner provides a pain-relieving effect from phantom limb pain, phantom limb sensation and idiopathic residual limb pain. This is due to the metallurgical knitted fabric (Umbrellan) in the cover and liner matrix screening against electromagnetic influences.

Electromagnetic shielding: As evidenced in Fisher K, Oliver S, Sedki I, Hanspal R. The effect of electromagnetic shielding on phantom limb pain: A placebo-controlled double-blind crossover trial. Prosthetics and Orthotics International. 2015.



Features and Benefits













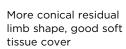


Residual Limb Suitability



Even residual limb shape, decreasing slightly distally, good soft tissue cover





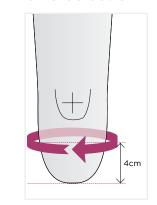


Residual limb bonier, rather poor soft tissue cover and/ or with severe scars

Ordering Information

Size	Part Number
18cm	NM899618
20cm	NM899620
22cm	NM899622
23.5cm	NM899623
25cm	NM899625
26.5cm	NM899626
28cm	NM899628
30cm	NM899630
32cm	NM899632
34cm	NM899634
36cm	NM899636
38cm	NM899638
40cm	NM899640
45cm	NM899645

Size Selection



Determining the size

1. Measure the circumference of the residual limb 4cm above the distal end of the residual limb.

Attention: Bony structures (e.g. end of the tibia) must be included in the circumference. If the distal tibia is not located within the above measurement, measure higher than 4cm above the distal end of the residual limb.

2. The circumference minus 0-1 liner size determines the size to be ordered.

Determining the matrix

- 1. Measure the distance from the distal end of the residual limb to the head of the fibula.
- 2. Attention: The matrix must not protrude beyond the head of the fibula.

Notes on trimming

- 1. The matrix must not be cut.
- 2. The trim line for a lower leg prosthesis should lie at least 10cm above the region of the socket edge.
- 3. Use the Össur pinking scissors for trimming (Part No. N1950006)



Selection Guidelines

Indications

- Idiopathic Limb Pain
- Phantom Limb Pain
- Phantom Sensations

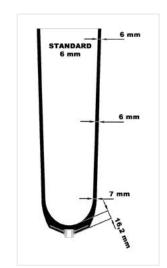
Contraindications

The contraindications listed below are situations in which the Össur RELAX Liner does not show any signs of effect.

- Vascular Residual Limb Pain
- Inflammable Residual Limb Pain
- Proliferative Residual Limb Pain

Technical Information

Material	Silicone, transparent
Matrix	Proprioceptive 2-zone matrix, internal 10+3cm
Length	Approx 35cm
Amputation Level	Transtibial
Distal Connector	Pin Adapter
Items Included	Silicone glue, Össur washing and drying stand
Warranty	6 months



Replaceable With:



Össur Liner Sensitive 6C

Page 138

Liners - Össur® - Relax 3C Cushion

The Relax 3C Cushion liner provides a pain-relieving effect from phantom limb pain, phantom limb sensation and idiopathic residual limb pain. This is due to the metallurgical knitted fabric (Umbrellan) in the cover and liner matrix screening against electromagnetic influences.

Electromagnetic shielding: As evidenced in Fisher K, Oliver S, Sedki I, Hanspal R. The effect of electromagnetic shielding on phantom limb pain: A placebo-controlled double-blind crossover trial. Prosthetics and Orthotics International. 2015.



Features and Benefits









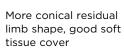


Residual Limb Suitability



Even residual limb shape, decreasing slightly distally, good soft tissue cover





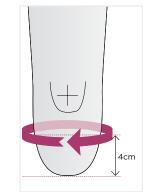


Residual limb bonier, rather poor soft tissue cover and/ or with severe scars

Ordering Information

Size	Part Number
18cm	NM899718
20cm	NM899720
22cm	NM899722
23.5cm	NM899723
25cm	NM899725
26.5cm	NM899726
28cm	NM899728
30cm	NM899730
32cm	NM899732
34cm	NM899734
36cm	NM899736
38cm	NM899738
40cm	NM899740
45cm	NM899745
430111	141.10007.40

Size Selection



Determining the size

1. Measure the circumference of the residual limb 4cm above the distal end of the residual limb. Attention: Bony structures (e.g. end of the tibia) must be included in the circumference. If the distal tibia is not located within the above measurement, measure higher than 4cm above the distal end of the residual limb. 2. The circumference minus 0-1 liner size determines the size to be ordered.

Determining the matrix

1. Measure the distance from the distal end of the residual limb to the head of the fibula.

2. Attention: The matrix must not protrude beyond the head of the fibula.

Notes on trimming

- 1. The matrix must not be cut.
- 2. The trim line for a lower leg prosthesis should lie at least 10cm above the region of the socket edge.
 3. Use the Össur pinking scissors for trimming (Part No.
- 3. Use the Össur pinking scissors for trimming (Part No. N1950006)



Selection Guidelines

Indications

- Idiopathic Limb Pain
- Phantom Limb Pain
- · Phantom Sensations

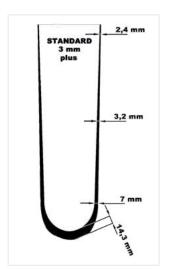
Contraindications

The contraindications listed below are situations in which the Össur RELAX Liner does not show any signs of effect.

- Vascular Residual Limb Pain
- · Inflammable Residual Limb Pain
- · Proliferative Residual Limb Pain

Technical Information

Material	Silicone, transparent
Matrix	Proprioceptive 2-zone matrix, internal 10+3cm
Length	Approx 35cm
Amputation Level	Transtibial
Distal Connector	None
Items Included	Silicone glue, Össur washing and drying stand
Warranty	6 months



Replaceable With:



Össur Liner Protect 3C Cushion
Page 142

Liners - Össur® - Relax 6C Cushion

The Relax 6C Cushion liner provides a pain-relieving effect from phantom limb pain, phantom limb sensation and idiopathic residual limb pain. This is due to the metallurgical knitted fabric (Umbrellan) in the cover and liner matrix screening against electromagnetic influences.

Electromagnetic shielding: As evidenced in Fisher K, Oliver S, Sedki I, Hanspal R. The effect of electromagnetic shielding on phantom limb pain: A placebo-controlled double-blind crossover trial. Prosthetics and Orthotics International. 2015.



Features and Benefits











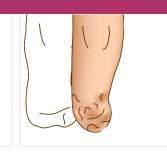
Residual Limb Suitability



Even residual limb shape, decreasing slightly distally, good soft tissue cover





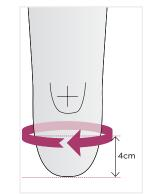


Residual limb bonier, rather poor soft tissue cover and/ or with severe scars

Ordering Information

NM899818
NM899820
NM899822
NM899823
NM899825
NM899826
NM899828
NM899830
NM899832
NM899834
NM899836
NM899838
NM899840
NM899845

Size Selection



Determining the size

1. Measure the circumference of the residual limb 4cm above the distal end of the residual limb.

Attention: Bony structures (e.g. end of the tibia) must be included in the circumference. If the distal tibia is not located within the above measurement, measure higher than 4cm above the distal end of the residual limb.

2. The circumference minus 0-1 liner size determines the size to be ordered.

Determining the matrix

- 1. Measure the distance from the distal end of the residual limb to the head of the fibula.
- 2. Attention: The matrix must not protrude beyond the head of the fibula.

Notes on trimming

- 1. The matrix must not be cut.
- 2. The trim line for a lower leg prosthesis should lie at least 10cm above the region of the socket edge.
- 3. Use the Össur pinking scissors for trimming (Part No. N1950006)

Selection Guidelines

Indications

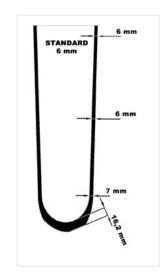
- Idiopathic Limb Pain
- Phantom Limb Pain
- Phantom Sensations

Contraindications

The contraindications listed below are situations in which the Össur RELAX Liner does not show any signs of effect.

- Vascular Residual Limb Pain
- Inflammable Residual Limb Pain
- · Proliferative Residual Limb Pain

Material	Silicone, transparent
Matrix	Proprioceptive 2-zone matrix, internal 10+3cm
Length	Approx 35cm
Amputation Level	Transtibial
Distal Connector	None
Items Included	Silicone glue, Össur washing and drying stand
Warranty	6 months





Liners - Össur® - Relax TFS and TFC

Relax transfemoral liners, available in standard or conical profile, provide a pain-relieving effect from phantom limb pain, phantom limb sensation and idiopathic residual limb pain. This is due to the metallurgical knitted fabric (Umbrellan) in the cover and liner matrix screening against electromagnetic influences.

Electromagnetic shielding: As evidenced in Fisher K, Oliver S, Sedki I, Hanspal R. The effect of electromagnetic shielding on phantom limb pain: A placebo-controlled double-blind crossover trial. Prosthetics and Orthotics International. 2015.



Features and Benefits













Residual Limb Suitability





Even residual limb shape

Conical end of the residual

Replaceable With:





Page 148

Össur Liner AKOS TFC

Össur Liner AKOS TFS

Page 148

Ordering Information

Relax TFS Part Number	Relax TFC Part Number
-	NM895824
NM895727	NM895827
NM895731	NM895831
NM895735	NM895835
NM895739	NM895839
NM895743	-
NM895747	-
NM895752	-
	Part Number - NM895727 NM895731 NM895735 NM895739 NM895743 NM895747

Size Selection

Determining the size

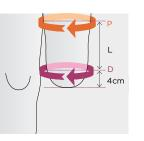
1. Measure circumference D (distal) of the residual limb 4cm above the distal end of the residual limb. The circumference minus 0-1 liner size determines the size to be ordered.

Attention: Bony structures (e.g. transfemoral border) must be included in the circumference. If the distal femur is not located within the above measurement. measure higher than 4cm above the distal end of the residual limb. The soft tissues must be tightly contained.

2. Measure the length of the residual limb length L from the end of the residual limb (-4cm) to the perineum.

3. Measure circumference P (proximal) at the perineum.*

4. The residual limb length and circumference are the basis for choosing the correct version of the Össur Liner (transfemoral, standard or conical).



Notes on trimming

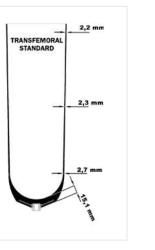
1. The matrix must not be cut.

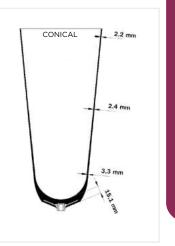
2. The trim line for a lower leg prosthesis should lie at least 10cm above the region of the socket edge.

3. Use the Össur pinking scissors for trimming (Part No. N1950006).

Technical Information

Material	Silicone, transparent
Matrix	Proprioceptive, continuous, internal
Length	Approx 40cm
Amputation Level	Transfemoral
Distal Connector	Pin Adapter
Items Included	Silicone glue, Össur washing and drying stand
Warranty	6 months







1 Distal Circ. D (Height 4cm)	2 Residu Limb Le 10-15cm	ngth	2 Resi Limb I 15-20	ength	2 Resid Limb Lo 20-25c	ength			Residual 2 Residual mb Length Limb Length 0-35cm 35-40cm		ength	Liner Si	ze					
24 - 27	- 28	3 >	- 3	0 >	- 33	>	- :	35 >	-	37 >	- 4	0 >	24					
27 - 31	- 3	1 >	- 3	4 >	- 37	>	- ;	39 >	-	42 >	- 4	4 >	27					
31 - 35	- 34	4 >	- 3	7 >	- 40) >	- 4	43 >	-	46 >	- 4	9 >	31					
35 - 39	- 39	9 >	- 4	2 >	- 45	; >	- 4	48 >	-	52 >	- 5	5 >	35					
39 - 43	- 43	3 >	- 4	6 >	- 50) >	- !	54 >	-	57 >	- 6	0 >	39					
43 - 47	S	5		S	S			S		S	:	S	43					
47 - 52	47 - 52 S		S S		S S			S		S	!	5	47					
52 - 57	S	5		S	S			S		S S		S S		S		5	52	
	S	C	S	C	S	C	S	C.	S	C	S	С						

^{*} Explanation of the table: standard, conical

If the proximal circumference P is below the standard figure {<), it is a standard liner (= S). If the proximal circumference P is above the standard value (>), it is a conical liner (=C).



Uniprox Liner Overview

SoftskinAir®

Breathable Silicone Liner

With Without distal connector distal connector

NS-2L-AIR



Softskin

Silicone Liner

With distal connector

Without distal connector












SoftSkin Liner

The SoftSkin standard silicone liner range by Uniprox, offers a selection of shore hardnesses with an optional pin connection, or with a smooth distal contour. The liners include a matrix to reduce pistoning whilst the design of the outer knitted fabric allows the socket to be donned more easily.



Features and Benefits

- Improved grip contact
- Unique outer textile allows for easier socket donning
- · Decreased skin irritation
- Machine-washable (30°C)
- Available in three shore hardnesses: from the softer NS30 for more sensitive residual limbs, through to the stiffer NS50 liners suitable for higher activity
- The smooth contour (cushion) liners are particularly suitable for bony residual limbs, through-knee amputations and above knee residua with deep scars



Ordering Information

All liners are 3mm thick, 370mm long.

Note: The circumference is measured 4cm above the distal end of the residual limb

c:	Wi	th Distal Conn	ector	With	nout Distal Con	Smooth Contour	
Size	SoftSkin S30	SoftSkin S40	SoftSkin S50	SoftSkin CL30	SoftSkin CL40	SoftSkin CL50	SoftSkin Cushion 40
6	NS30-16	NS40-16	NS50-16	NS30CL-16	NS40CL-16	NS50CL-16	-
3	NS30-18	NS40-18	NS50-18	NS30CL-18	NS40CL-18	NS50CL-18	-
20	NS30-20	NS40-20	NS50-20	NS30CL-20	NS40CL-20	NS50CL-20	-
21	NS30-21	NS40-21	NS50-21	NS30CL-21	NS40CL-21	NS50CL-21	-
22	NS30-22	NS40-22	NS50-22	NS30CL-22	NS40CL-22	NS50CL-22	-
23.5	NS30-23	NS40-23	NS50-23	NS30CL-23	NS40CL-23	NS50CL-23	NSC40-23
25	NS30-25	NS40-25	NS50-25	NS30CL-25	NS40CL-25	NS50CL-25	NSC40-25
26.5	NS30-26	NS40-26	NS50-26	NS30CL-26	NS40CL-26	NS50CL-26	NSC40-26
18	NS30-28	NS40-28	NS50-28	NS30CL-28	NS40CL-28	NS50CL-28	NSC40-28
0	NS30-30	NS40-30	NS50-30	NS30CL-30	NS40CL-30	NS50CL-30	NSC40-30
32	NS30-32	NS40-32	NS50-32	NS30CL-32	NS40CL-32	NS50CL-32	NSC40-32
34	NS30-34	NS40-34	NS50-34	NS30CL-34	NS40CL-34	NS50CL-34	NSC40-34
6	NS30-36	NS40-36	NS50-36	NS30CL-36	NS40CL-36	NS50CL-36	NSC40-36
38	NS30-38	NS40-38	NS50-38	NS30CL-38	NS40CL-38	NS50CL-38	NSC40-38
10	NS30-40	NS40-40	NS50-40	NS30CL-40	NS40CL-40	NS50CL-40	-
12	NS30-42	NS40-42	NS50-42	NS30CL-42	NS40CL-42	NS50CL-42	-
15	NS30-45	NS40-45	NS50-45	NS30CL-45	NS40CL-45	NS50CL-45	-

	SoftSkin NS30/NS40/N	S50	SoftSkin NS30CL/NS40	CL/NS50CL	SoftSkin Cushion 40	
Material	Silicone		Silicone		Silicone	
Shore Hardness	30/40/50		30/40/50		40	
Thickness	3mm		3mm		3mm	
Length	370mm		370mm		370mm (23.5 - 28mm) 400mm (28 - 36mm) 430mm (36mm<)	
Amputation Level	Transtibial		Transtibial		Transtibial/ Transfemoral	
Distal Connector	With Distal Connector		Without Distal Connector		Smooth Contour	
Mobility Grades	NS30 & NS50		NS30CL & NS50CL		1,2 and 3	
	1,2 and 3 2,3 and 4		1,2 and 3	2,3 and 4		
Warranty	6 months		6 months		6 months	

Liners - Uniprox® - SoftSkinAir®

SoftSkinAir® / SoftSkinAir® Sport Liner

The SoftSkinAir® is a unique, breathable silicone liner featuring a distinctive structure and special micropores to reduce the build up of sweat and draw moisture away from the residual limb; providing a unique solution to patients who previously have been unable to wear a liner due to high sweat levels. It has proven effectiveness in wearing tests and moisture level analyses.

Available in multiple shore hardnesses, with an optional pin connection, or with a smooth distal contour.

The SoftSkinAir® Sport liner offers an additional distal matrix to further improve the reduction of longitudinal movements.

⊌ unir ⊌ unipr ⊌ uniprox° Softski S40 Softskin S40CL SoftskinAir* Cushion 40

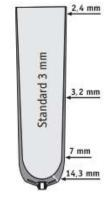
Features and Benefits

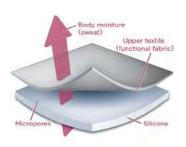
- Wicks sweat via micropores
- Unique functional and progressive outside texture
- Available with or without distal connector
- Machine-washable (30°C)
- Breathable and comfortable solution
- Improved grip contact
- Unique outer textile allows for easier socket donning
- Decreased skin irritation
- Reduced temperature inside the liner
- Available in three shore hardnesses: from the softer NS30 for more sensitive residual limbs, through to the durable NS50 liners suitable for higher activities

Air Sport Additional Features and Benefits

- Excellent wicking of sweat through micropores
- Shore hardness: 40 Shore A (soft)
- Additional distal matrix for more stability
- Sizes: 20 30
- Dual layer with silky inner surface
- Reduction of elongation







Ordering Information

All liners are 3mm thick, 370mm long.

Note: The circumference is measured 4cm above the distal end of the residual limb

	With Distal Connector			With	out Distal Conn	Smooth Contour	
Size	SoftSkin Air S30	SoftSkin Air S40	SoftSkin Air S50	SoftSkin Air CL30	SoftSkin Air CL40	SoftSkin Air CL50	SoftSkin Air Cushion 40
16	NS30-16-AIR	NS40-16-AIR	NS50-16-AIR	NS30CL-16-AIR	NS40CL-16-AIR	NS50CL-16-AIR	
18	NS30-18-AIR	NS40-18-AIR	NS50-18-AIR	NS30CL-18-AIR	NS40CL-18-AIR	NS50CL-18-AIR	
20	NS30-20-AIR	NS40-20-AIR	NS50-20-AIR	NS30CL-20-AIR	NS40CL-20-AIR	NS50CL-20-AIR	
21	NS30-21-AIR	NS40-21-AIR	NS50-21-AIR	NS30CL-21-AIR	NS40CL-21-AIR	NS50CL-21-AIR	
22	NS30-22-AIR	NS40-22-AIR	NS50-22-AIR	NS30CL-22-AIR	NS40CL-22-AIR	NS50CL-22-AIR	
23.5	NS30-23-AIR	NS40-23-AIR	NS50-23-AIR	NS30CL-23-AIR	NS40CL-23-AIR	NS50CL-23-AIR	NSC40-23-AIR
25	NS30-25-AIR	NS40-25-AIR	NS50-25-AIR	NS30CL-25-AIR	NS40CL-25-AIR	NS50CL-25-AIR	NSC40-25-AIR
26.5	NS30-26-AIR	NS40-26-AIR	NS50-26-AIR	NS30CL-26-AIR	NS40CL-26-AIR	NS50CL-26-AIR	NSC40-26-AIR
28	NS30-28-AIR	NS40-28-AIR	NS50-28-AIR	NS30CL-28-AIR	NS40CL-28-AIR	NS50CL-28-AIR	NSC40-28-AIR
30	NS30-30-AIR	NS40-30-AIR	NS50-30-AIR	NS30CL-30-AIR	NS40CL-30-AIR	NS50CL-30-AIR	NSC40-30-AIR
32	NS30-32-AIR	NS40-32-AIR	NS50-32-AIR	NS30CL-32-AIR	NS40CL-32-AIR	NS50CL-32-AIR	NSC40-32-AIR
34	NS30-34-AIR	NS40-34-AIR	NS50-34-AIR	NS30CL-34-AIR	NS40CL-34-AIR	NS50CL-34-AIR	NSC40-34-AIR
36	NS30-36-AIR	NS40-36-AIR	NS50-36-AIR	NS30CL-36-AIR	NS40CL-36-AIR	NS50CL-36-AIR	NSC40-36-AIR
38	NS30-38-AIR	NS40-38-AIR	NS50-38-AIR	NS30CL-38-AIR	NS40CL-38-AIR	NS50CL-38-AIR	NSC40-38-AIR
40	NS30-40-AIR	NS40-40-AIR	NS50-40-AIR	NS30CL-40-AIR	NS40CL-40-AIR	NS50CL-40-AIR	
42	NS30-42-AIR	NS40-42-AIR	NS50-42-AIR	NS30CL-42-AIR	NS40CL-42-AIR	NS50CL-42-AIR	
45	NS30-45-AIR	NS40-45-AIR	NS50-45-AIR	NS30CL-45-AIR	NS40CL-45-AIR	NS50CL-45-AIR	

SoftSkinAir Sport* (With Distal Connector)						
Size						
20	22	23.5	25	26.5	28	30
NSPORT-20-AIR	NSPORT-22-AIR	NSPORT-23.5-AIR	NSPORT-25-AIR	NSPORT-26.5-AIR	NSPORT-28-AIR	NSPORT-30-AIR

	SoftSkin Air NS30/NS40/	NS50	SoftSkin Air Sport	SoftSkin Air NS30CL/NS40	OCL/ NS50CL	SoftSkin Air Cushion 40
Material	Silicone with micropores		Silicone with micropores	Silicone with micropores		Silicone with micropores
Shore Hardness	30/40/50		40	30/40/50		40
Thickness	3mm		3mm	3mm		3mm
Length	370mm		370mm	370mm		370mm (23.5 - 28mm) 400mm (28 - 36mm) 430mm (36mm<)
Amputation Level	Transtibial		Transtibial	Transtibial		Transtibial/ Transfemoral
Distal Connector	With Distal Connector		With Distal Connector	Without Distal Connector		Smooth Contour
Mobility Grades	NS30 & NS40 1,2 and 3	NS50 2,3 and 4	2,3 and 4	NS30CL & NS40CL 1,2 and 3	NS50CL 2,3 and 4	1,2 and 3
Warranty	6 month	าร	6 months	6 m	onths	6 months

SoftSkin 2L / SoftSkinAir® 2L

The SoftSkin 2L and SoftSkinAir® 2L are dual layer liners featuring a soft silicone inner for gentle skin contact, with a firmer silicone outer to provide stability.

The SoftSkinAir® 2L offers the additional benefit of sweat wicking micropores to reduce moisture, resulting in drier skin and lower temperature within the liner for residual limb comfort and reduced skin irritation.

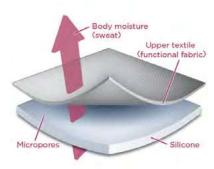


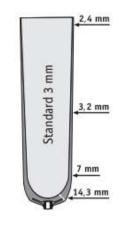
Features and Benefits

- Soft on the inside, stable on the outside (Shore hardness 30/50)
- · Soft residual limb padding
- Innovative functional knitted fabric to reduce the longitudinal movement without an internal matrix
- Sizes: 16 45
- Unique functional outer fabric
- Machine-washable (30°C)
- Improved grip contact
- Decreased skin irritation

SoftSkinAir® 2L Additional Features and Benefits

- Breathable and comfortable solution
- Wicks sweat via micropores





Ordering Information

All liners are 3mm thick, 370mm long.

Note: The circumference is measured 4cm above the distal end of the residual limb

	With Distal Connector					
Size	SoftSkin 2L	SoftSkinAir* 2L				
16	NS-2L-16	NS-2L-16-AIR				
18	NS-2L-18	NS-2L-18-AIR				
20	NS-2L-20	NS-2L-20-AIR				
21	NS-2L-21	NS-2L-21-AIR				
22	NS-2L-22	NS-2L-22-AIR				
23.5	NS-2L-23	NS-2L-23-AIR				
25	NS-2L-25	NS-2L-25-AIR				
26.5	NS-2L-26	NS-2L-26-AIR				
28	NS-2L-28	NS-2L-28-AIR				
30	NS-2L-30	NS-2L-30-AIR				
32	NS-2L-32	NS-2L-32-AIR				
34	NS-2L-34	NS-2L-34-AIR				
36	NS-2L-36	NS-2L-36-AIR				
38	NS-2L-38	NS-2L-38-AIR				
40	NS-2L-40	NS-2L-40-AIR				
42	NS-2L-42	NS-2L-42-AIR				
45	NS-2L-45	NS-2L-45-AIR				

	SoftSkin 2L	SoftSkinAir® 2L
Material	Silicone	Silicone with micropores
Shore Hardness	30 inner/50 outer	30 inner/50 outer
Thickness	3mm	3mm
Length	370mm	370mm
Amputation Level	Transtibial	Transtibial
Distal Connector	With Distal Connector	With Distal Connector
Mobility Grades	1,2 and 3	1,2 and 3
Warranty	6 months	6 months

SoftSkin TF / SoftSkinAir® TF

The SoftSkin TF and SoftSkinAir® TF silicone liners offer the benefits of the Softskin range to a wider range of transfemoral users thanks to their increased size range.

With a shore hardness of 40, these liners allow long lasting comfort to the user with high transverse elasticity to adapt to residuum shape.

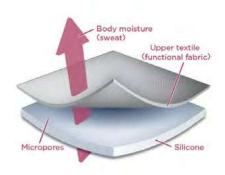
The TF Air offers the additional benefit of sweat-wicking micropores to reduce moisture, resulting in drier skin and lower temperature within the liner for residual limb comfort and skin irritation reduction.

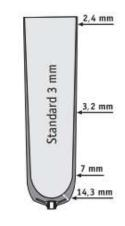
Features and Benefits

- Soft residual limb padding
- Perfect sweat evacuation through micropores
- Innovative functional knitted fabric to reduce the longitudinal movement without an internal matrix
- Sizes: 28 55
- Unique functional outer fabric
- Machine-washable (30°C)
- Improved grip contact
- Decreased skin irritation

SoftSkinAir® TF Additional Features and Benefits

- Breathable and comfortable solution
- Wicks sweat via micropores







Ordering Information

All liners are 3mm thick, 350mm long.

Note: The circumference is measured 4cm above the distal end of the residual limb

Size	SoftSkin TF	SoftSkinAir* TF
28	NSTF-28	NSTF-28-AIR
30	NSTF-30	NSTF-30-AIR
32	NSTF-32	NSTF-32-AIR
34	NSTF-34	NSTF-34-AIR
36	NSTF-36	NSTF-36-AIR
38	NSTF-38	NSTF-38-AIR
40	NSTF-40	NSTF-40-AIR
42	NSTF-42	NSTF-42-AIR
45	NSTF-45	NSTF-45-AIR
50	NSTF-50	NSTF-50-AIR
55	NSTF-55	NSTF-55-AIR

	SoftSkin TF	SoftSkinAir® TF
Material	Silicone	Silicone with micropores
Shore Hardness	40	40
Thickness	3mm	3mm
Length	350mm	350mm
Amputation Level	Transfemoral	Transfemoral
Distal Connector	With Distal Connector	With Distal Connector
Mobility Grades	1,2,3 and 4	1,2,3 and 4
Warranty	6 months	6 months













SoftSkinAir® NS30/NS40/NS50 Breathable Silicone-Liners

SoftSkinAir® NS30CL/NS40CL/NS50CL

Breathable Silicone-Liners

SoftSkinAir® 2L

Breathable Silicone-Liners

SoftSkinAir® **SPORT**

Breathable Silicone-Liner

SoftSkinAir® Cushion 40

Breathable Silicone-Liners

SoftSkinAir® TF

Comfortable & Breathable Transfemoral Liners

Material	Silicone (with	n Micropores)	Silicone (with Micropores)		Silicone (with Micropores)		cropores) Silicone (with Micropores) Silicone		Silicone (with Micropores)	Silicone (with Micropores)				
Shore	30/4	0/50	30/40/50		30/40/50		30/50	40	40	40				
Thickness	3mm 3mm		3mm 3mm		3mm 3mm		3mm 3mm		3mm	3mm				
Length	370mm 370mm		370mm 370mm		370mm		370mm		370mm		370mm	370mm	370mm (23.5 - 28mm) 400mm (28 - 36mm) 430mm (36mm<)	350mm
Amputation Level	Transtibial		Transtibial/Transfemoral		Transtibial	Transtibial	Transtibial/Transfemoral	Transfemoral						
Distal	With Distal Connector				With Distal Connector	With Distal Connector	Without Distal Connector	With Distal Connector						
Mobility Grades	NS30 & NS40	NS50	NS30CL & NS40CL	NS50CL	1,2 and 3	2,3 and 4	1,2 and 3	1,2,3 and 4						
Warranty P	1,2,0 2,0 dild 1		1,2,3 6 m	2,3 and4 nonths	6 months	6 months	6 months	6 months						



Genesee Liner

The College Park Genesee liner offers all the benefits of a gel liner in an affordable package. This durable liner is shaped for fit and flexibility, with cushioning comfort and excellent limb conforming properties. It fits a wide range of users.

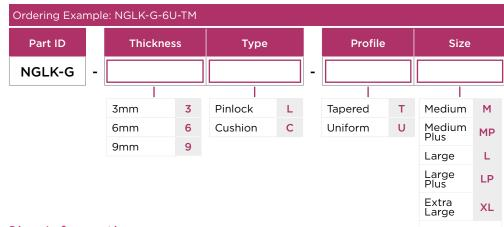
The unique fabric improves the fibre-to-gel bond, reduces pistoning, and makes donning the socket easier. Mineral oil is infused into the liner to help absorb shear forces and maintain moisture.

Features and Benefits

- Retro-fits with industry standard liners of equal thickness and profile
- Infused with mineral oil to moisturise the skin and absorb shear forces
- Unique fabric provides a superior fibre to gel bond, reducing pistoning and easing socket donning
- 41cm long for the perfect fit
- Activity level K1-K3

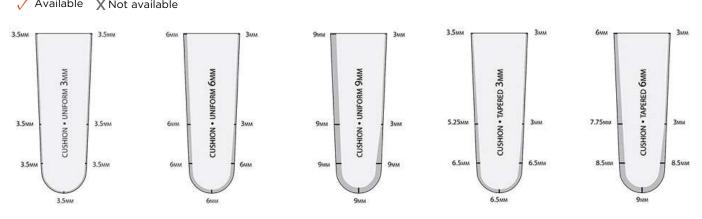


Ordering Information



Size Information

Thickness	3mm		6mm		9mm		Duanianal Cius	District Circ
Profile	Uniform	Tapered	Uniform	Tapered	Uniform	Tapered	Proximal Circ.	Distal Circ.
Medium	\checkmark	✓	\checkmark	✓	\checkmark	X	23 - 33cm	20 - 28cm
Medium+	\checkmark	✓	\checkmark	\checkmark	\checkmark	Χ	33 - 43cm	20 - 28cm
Large	\checkmark	Χ	\checkmark	✓	\checkmark	X	36 - 46cm	23 - 30cm
Large+	✓	Χ	✓	X	\checkmark	X	41 - 53cm	28 - 38cm
Extra Large	\checkmark	X	\checkmark	X	X	X	43 - 69cm	30 - 51cm
Available X Not available								




Material	Thermoplastic Elastomer (TPE) Gel
Length	40.6cm (+/- 1.2cm)
Туре	Cushion or Locking
Size	M, M+, L, L+, XL
Profile	Tapered or Uniform
Thickness	3mm, 6mm, 9mm
Activity Level	K1-K3
Warranty	6 months

Liners - Streifeneder - ContexGel.basic Liner

The ContexGel.basic is a conical shaped liner, constructed using 3mm of uniform, soft ContexGel. making it ideal for below-knee and above knee amputees with bony and pressure sensitive residual limbs.

The viscoelasticity of the polymer gel ensures even pressure in the socket and reduces shear forces, combined with medicinal white oils and antibacterial properties to nourish and restore stressed residual limb skin. The liner is supplied with a stabilising matrix option, to eliminate longitudinal stretching of soft residual limb tissue.



Features and Benefits

- Ideal for users with a low to moderate activity level (1-3)
- Can be provided without a distal connection for vacuum sockets
- Offers superior protection and optimised shock absorption over the entire limb
- Excellent circumferential elasticity compensates for residual limb volume changes
- Circular knit design eliminates the need for lateral 'flat-lock' seams which were subject to excessive friction
- Thermo-formable at 60°C (140°F)
- Distal rotation control supports the user when guiding their residual limb into their prosthesis
- Soft silicone rotation caps

Ordering Information

Activity Level Descriptions

Level 1: Patient is capable of using a prostheses in order to walk on level floors with a steady gait

Level 2: Patient is capable of overcoming low obstacles such as kerbs, single steps or uneven floors

Level 3: Patient is capable of moving with a prostheses at varying walking speeds, and is able to overcome everyday obstacles. Can be considered an 'unlimited outdoor walker'

ContexGel.basic without Matrix						
Size	Distal	Proximal	Distal Connection	Part Number		
S	16 - 23cm	25 - 36cm	With	NMA20L10/S		
М	19 - 30cm	30 - 43cm	With	NMA20L10/M		
L	24 - 34cm	38 - 58cm	With	NMA20L10/L		
XL	28 - 39cm	41 - 63cm	With	NMA20L10/XL		
XXL	32 - 44cm	43 - 69cm	With	NMA20L10/XXL		
S	16 - 23cm	25 - 36cm	Without	NMA20L20/S		
М	19 - 30cm	30 - 43cm	Without	NMA20L20/M		
L	24 - 34cm	38 - 58cm	Without	NMA20L20/L		
XL	28 - 39cm	41 - 63cm	Without	NMA20L20/XL		
XXL	32 - 44cm	43 - 69cm	Without	NMA20L20/XXL		

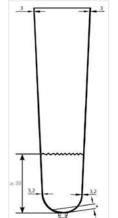
ContexGel.basic with Matrix							
Size Distal		Proximal Distal Connection		Part Number			
S	16 - 23cm	25 - 36cm	With	NMA25L10/S			
М	19 - 30cm	30 - 43cm	With	NMA25L10/M			
L	24 - 34cm	38 - 58cm	With	NMA25L10/L			
XL	28 - 39cm	41 - 63cm	With	NMA25L10/XL			
XXL	32 - 44cm	43 - 69cm	With	NMA25L10/XXL			
S	16 - 23cm	25 - 36cm	Without	NMA25L20/S			
М	19 - 30cm	30 - 43cm	Without	NMA25L20/M			
L	24 - 34cm	38 - 58cm	Without	NMA25L20/L			
XL	28 - 39cm	41 - 63cm	Without	NMA25L20/XL			
XXL	32 - 44cm	43 - 69cm	Without	NMA25L20/XXL			
S M L XL	16 - 23cm 19 - 30cm 24 - 34cm 28 - 39cm	25 - 36cm 30 - 43cm 38 - 58cm 41 - 63cm	Without Without Without Without	NMA25L20/S NMA25L20/M NMA25L20/L NMA25L20/XL			

Supplied including stand.

Suitability Chart

Amputation Type		ContexGel Liners Comfort	Socket
Pear-shaped below-knee (Transtibial)	\bigcup		
Normal, cylindrical below-knee (Transtibial)	U		
Bony, conical below-knee (Transtibial)	Y		
Cylindrical above-knee (Transfemoral)			Use basic version only
Conical above-knee (Transfemoral)	\bigcup		Use basic version only
Key: Optimal: Good: Good:) Sui	table:	

Size Information



Measure the distal circumference at 4cm from the distal end of the residual limb. Choose the liner size that accommodates that dimension, whilst also taking into consideration the proximal circumference (measured 30cm above the distal end of the residual limb). Having defined the size required, please refer to the table adjacent for part number information.

*5.2mm without distal connection 14mm with distal connection

Technical Information

Material	Polymer Gel – dermatologically tested, inhibits bacteria, hypo allergenic
Matrix	Optional
Length	Approx 37cm
Amputation Level	Transtibial and Transfemoral*
Distal Connector	Pin Adapter or Cushion
Activity Level	Low to Moderate
Warranty	6 months

*Note: For transfemoral use it is advised that only the basic (3mm) option should be chosen.

176 www.steepergroup.com

To order contact customerservices@steepergroup.com

Liners - Streifeneder - ContexGel.soft Liner

The ContexGel.soft is a conical shaped liner with a 6mm anterior wall thickness and 3mm posterior wall thickness that allows the knee to bend easily in the socket. Ideal for use by below-knee amputees with bony residual limbs, and can be used as a suitable substitute for soft tissue over the tibial crest and distal end.

The viscoelasticity of the polymer gel, combined with medicinal white oils and antibacterial properties ensures even pressure in the socket while reducing shear forces and restoring the skin of stressed residual limbs. It has a stabilising matrix option to prevent longitudinal stretching of soft residual limb tissue.

Features and Benefits

- Ideal for users with a low to moderate activity level (1-3)
- Can be provided without a distal connection for vacuum sockets
- Offers superior protection and optimised shock absorption over the entire limb
- Excellent circumferential elasticity compensates for residual limb volume changes
- Circular knit design eliminates the need for lateral 'flat-lock' seams which were subject to excessive friction
- Thermo-formable at 60°C (140°F)
- Distal rotation control supports the user when guiding their residual limb into their prosthesis
- Soft silicone rotation caps



Ordering Information

Activity Level Descriptions

Level 1: Patient is capable of using a prostheses in order to walk on level floors with a steady gait

Level 2: Patient is capable of overcoming low obstacles such as kerbs, single steps or uneven floors

Level 3: Patient is capable of moving with a prostheses at varying walking speeds, and is able to overcome everyday obstacles. Can be considered an 'unlimited outdoor walker'

ContexGel.soft without Matrix				
Size	Distal	Proximal	Distal Connection	Part Number
S	16 - 23cm	25 - 36cm	With	NMA21L10/S
М	19 - 30cm	30 - 43cm	With	NMA21L10/M
L	24 - 34cm	38 - 58cm	With	NMA21L10/L
XL	28 - 39cm	41 - 63cm	With	NMA21L10/XL
XXL	32 - 44cm	43 - 69cm	With	NMA21L10/XXL
S	16 - 23cm	25 - 36cm	Without	NMA21L20/S
М	19 - 30cm	30 - 43cm	Without	NMA21L20/M
L	24 - 34cm	38 - 58cm	Without	NMA21L20/L
XL	28 - 39cm	41 - 63cm	Without	NMA21L20/XL
XXL	32 - 44cm	43 - 69cm	Without	NMA21L20/XXL

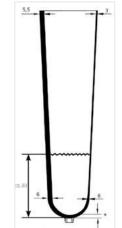
Conte	ContexGel.soft with Matrix			
Size	Distal	Proximal	Distal Connection	Part Number
S	16 - 23cm	25 - 36cm	With	NMA26L10/S
М	19 - 30cm	30 - 43cm	With	NMA26L10/M
L	24 - 34cm	38 - 58cm	With	NMA26L10/L
XL	28 - 39cm	41 - 63cm	With	NMA26L10/XL
XXL	32 - 44cm	43 - 69cm	With	NMA26L10/XXL
S	16 - 23cm	25 - 36cm	Without	NMA26L20/S
М	19 - 30cm	30 - 43cm	Without	NMA26L20/M
L	24 - 34cm	38 - 58cm	Without	NMA26L20/L
XL	28 - 39cm	41 - 63cm	Without	NMA26L20/XL
XXL	32 - 44cm	43 - 69cm	Without	NMA26L20/XXL

Supplied including stand.

Suitability Chart

Amputation Type		ContexGel Liners Socket Comfort
Pear-shaped below-knee (Transtibial)	\bigcup	
Normal, cylindrical below-knee (Transtibial)	Ŭ	
Bony, conical below-knee (Transtibial)	Y	
Key: Optimal: Good: Good:	Su	iitable:

Size Information



Measure the distal circumference at 4cm from the distal end of the residual limb. Choose the liner size that accommodates that dimension, whilst also taking into consideration the proximal circumference (measured 30cm above the distal end of the residual limb). Having defined the size required, please refer to the table adjacent for part number information.

*8mm without distal connection 14mm with distal connection

Technical Information

Material	Polymer Gel – dermatologically tested, inhibits bacteria, hypo allergenic
Matrix	Optional
_ength	Approx 37cm
Amputation Level	Transtibial*
Distal Connector	Pin Adapter or Cushion
Activity Level	Low to Moderate
Marranty	6 months

*Note: For transfemoral use it is advised that only the basic (3mm) option should be chosen. See page 176.

Liners - Streifeneder - ContexGel.soft+ Liner

The ContexGel.soft+ is a conical shaped liner with a 9mm anterior wall thickness and 3mm posterior wall thickness that allows the knee to bend easily in the socket. Ideal for use by below-knee amputees with pressure sensitive or bony residual limbs, and can be used as a suitable substitute for soft tissue over the tibial crest and distal end.

The viscoelasticity of the polymer gel, combined with medicinal white oils and antibacterial properties ensures even pressure in the socket while reducing shear forces and restoring the skin of stressed residual limbs. Available with an optional stabilising matrix to prevent longitudinal stretching of soft residual limb tissue.

Features and Benefits

- Ideal for users with a low to moderate activity level (1-3)
- Can be provided without a distal connection for vacuum sockets
- Offers superior protection and optimised shock absorption over the entire limb
- Excellent circumferential elasticity compensates for residual limb volume changes
- Circular knit design eliminates the need for lateral 'flatlock' seams which were subject to excessive friction
- Thermo-formable at 60°C (140°F)
- Distal rotation control supports the user when guiding their residual limb into their prosthesis
- Soft silicone rotation caps



Ordering Information

Activity Level Descriptions

Level 1: Patient is capable of using a prostheses in order to walk on level floors with a steady gait

Level 2: Patient is capable of overcoming low obstacles such as kerbs, single steps or uneven floors

Level 3: Patient is capable of moving with a prostheses at varying walking speeds, and is able to overcome everyday obstacles. Can be considered an 'unlimited outdoor walker'

Contex	ContexGel.soft+ without Matrix			
Size	Distal	Proximal	Distal Connection	Part Number
S	16 - 23cm	25 - 36cm	With	NMA22L10/S
М	19 - 30cm	30 - 43cm	With	NMA22L10/M
L	24 - 34cm	38 - 58cm	With	NMA22L10/L
XL	28 - 39cm	41 - 63cm	With	NMA22L10/XL
XXL	32 - 44cm	43 - 69cm	With	NMA22L10/XXL
S	16 - 23cm	25 - 36cm	Without	NMA22L20/S
М	19 - 30cm	30 - 43cm	Without	NMA22L20/M
L	24 - 34cm	38 - 58cm	Without	NMA22L20/L
XL	28 - 39cm	41 - 63cm	Without	NMA22L20/XL
XXL	32 - 44cm	43 - 69cm	Without	NMA22L20/XXL

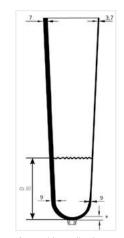
Context	ContexGel.soft+ with Matrix			
Size	Distal	Proximal	Distal Connection	Part Number
S	16 - 23cm	25 - 36cm	With	NMA27L10/S
Μ	19 - 30cm	30 - 43cm	With	NMA27L10/M
L	24 - 34cm	38 - 58cm	With	NMA27L10/L
XL	28 - 39cm	41 - 63cm	With	NMA27L10/XL
XXL	32 - 44cm	43 - 69cm	With	NMA27L10/XXL
S	16 - 23cm	25 - 36cm	Without	NMA27L20/S
Μ	19 - 30cm	30 - 43cm	Without	NMA27L20/M
L	24 - 34cm	38 - 58cm	Without	NMA27L20/L
XL	28 - 39cm	41 - 63cm	Without	NMA27L20/XL
XXL	32 - 44cm	43 - 69cm	Without	NMA27L20/XXL

Supplied including stand.

Suitability Chart

Amputation Type		ContexGel Liners Socket Comfort
Pear-shaped below-knee (Transtibial)	\bigcirc	
Normal, cylindrical below-knee (Transtibial)	Ŭ	
Bony, conical below-knee (Transtibial)	Y	
Key: Optimal: Good: Good:	Su	itable:

Size Information



Measure the distal circumference at 4cm from the distal end of the residual limb. Choose the liner size that accommodates that dimension, whilst also taking into consideration the proximal circumference (measured 30cm above the distal end of the residual limb). Having defined the size required, please refer to the table adjacent for part number information.

9mm without distal connection 5mm with distal connection

Technical Information

Material	Polymer Gel – dermatologically tested, inhibits bacteria, hypo allergenic
Matrix	Optional
Length	Approx 37cm
Amputation Level	Transtibial*
Distal Connector	Pin Adapter or Cushion
Activity Level	Low to Moderate
Warranty	6 months

*Note: For transfemoral use it is advised that only the basic (3mm) option should be chosen. See page 176.

Liners - Silipos - LA Liners

A medical-grade mineral oil is contained in all Silipos gels, which gradually diffuses to moisturise and lubricate the skin.

Even in changing environments, the gel has the ability to conform to whatever shape or surface contour it comes into contact with. Because of the elasticity and conformability, the interface can adapt to the patient rather than the other way around.

The soft gel of the LA liner provides superior skin conditioning and comfort, for the low to moderately active patient, and is especially effective when used as a cushion liner with suspension sleeve, with or without a suction valve.

Features and Benefits

- Medium durometer gel makes this liner particularly suitable for low to moderately active patients, whilst providing increased skin care and comfort
- Keeps skin and scar tissue soft and pliable
- Prevents skin from becoming dry and fights the development of calluses
- Helps prevent contact dermatitis and skin sensitivity problems
- Available in tapered and uniform profiles for both pin and cushion liners
- Available in the standard and the more conical, plus version
- 3mm, 6mm and 9mm gel options with 3mm thickness posteriorly to accommodate knee flexion

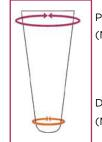


Ordering Information

LA Pin Liner			
Part Number	Size	Thickness	Shape
N18101	Medium	3mm	Uniform
N18102	Medium	3mm	Tapered
N18103	Medium	6mm	Uniform
N18104	Medium	6mm	Tapered
N18105	Medium	9mm	Uniform
N18106	Medium	9mm	Tapered
N18107	Medium +	3mm	Uniform
N18108	Medium +	3mm	Tapered
N18109	Medium +	6mm	Uniform
N18110	Medium +	6mm	Tapered
N18111	Medium +	9mm	Uniform
N18112	Medium +	9mm	Tapered
N18113	Large	3mm	Uniform
N18114	Large	6mm	Uniform
N18115	Large	9mm	Uniform
N18116	Large +	3mm	Uniform
N18117	Large +	6mm	Uniform
N18118	Large +	9mm	Uniform
N18119	X-Large	3mm	Uniform
N18120	X-Large	6mm	Uniform

Part Number	Size	Thickness	Shape
N18141	Medium	3mm	Uniform
N18142	Medium	3mm	Tapered
N18143	Medium	6mm	Uniform
N18144	Medium	6mm	Tapered
N18145	Medium	9mm	Uniform
N18146	Medium	9mm	Tapered
N18147	Medium +	3mm	Uniform
N18148	Medium +	3mm	Tapered
N18149	Medium +	6mm	Uniform
N18150	Medium +	6mm	Tapered
N18151	Medium +	9mm	Uniform
N18152	Medium +	9mm	Tapered
N18153	Large	3mm	Uniform
N18154	Large	6mm	Uniform
N18155	Large	9mm	Uniform
N18156	Large +	3mm	Uniform
N18157	Large +	6mm	Uniform
N18158	Large +	9mm	Uniform
N18159	X-Large	3mm	Uniform
N18160	X-Large	6mm	Uniform

Sizing Information



Proximal Circumference
(Measure 38cm from Distal End)

Distal Circumference (Measure 4cm from Distal End)

Size	Distal Relaxed	Distal Fully Stretched	Proximal Relaxed	Proximal Fully Stretched
Medium	20cm	30cm	23cm	41cm
Medium +	23cm	30cm	33cm	53cm
Large	23cm	38cm	38cm	56cm
Large +	30cm	41cm	41cm	68cm
X-Large	30cm	51cm	41cm	76cm

By measuring your patient, and finding out where their measurements are in relation to the liners measures, you can select a liner which is firm in fit (for more active patients), relaxed in fit (for less active patients who will be sitting more), or for the middle fit, which is suitable for the majority of patients. An example would be if your patient's distal measurement is 28cm, and the proximal measurement is 42cm, then he/she would fit perfectly in the mid-range of the Medium+.

Uniform – has a uniform thickness throughout the liner with the exception of the gel in the posterior.

Tapered - has 3mm additional gel in the distal 10cm for bony and conical residual limbs. The gel's flexibility is similar to having a distal end pad placed in the liner.

Material	Soft Polymer Gel
Matrix	None
Length	Approx 38cm
Amputation Level	Transtibial
Distal Connector	Pin Adapter or Cushion
Impact Level	Low/Medium (K1 to K2)
Warranty	6 months



Features and Benefits

The SureFit Sleeve is constructed using High-Density TPE Gel (HD Gel) to provide maximum comfort for the patient and long-lasting security. With a 30° pre-flexion it allows for ease when bending and reduces bunching behind the knee; whilst the intelligent weave is

adapted to differing areas of stretch and wear.

- 30° pre-flexion
- 3mm of uniform thickness
- Low modulus of elasticity for correct compression
- One length (400mm) to accomodate most users in three sizes
- Two colour options available: Grey or Beige







High-Density Gel

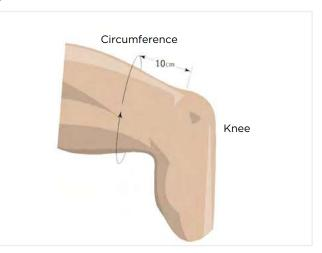
design

Ordering Information

Circumference	Sleeve Size*	Colour	Product Part No.
20 - 34cm	Small	Beige	NSFX20-SM-B
20 - 34cm	Small	Grey	NSFX20-SM-G
31 - 40cm	Medium	Beige	NSFX26-MD-B
31 - 40cm	Medium	Grey	NSFX26-MD-G
35 - 60cm	Large	Beige	NSFX32-LG-B
35 - 60cm	Large	Grey	NSFX32-LG-G

Size Information

*Measure the thigh circumference 10cm above the patella. If the measured circumference falls within two sleeve sizes, please order the smaller size.



Material	High-Density Thermoplastic Elastomer (TPE) Gel
Length	40cm
Warranty	6 months





188

The Streifeneder ContexGel.sleeves ensure correct suspension and fit in lower and upper limb prosthetic applications. They're effective at keeping air out of elevated system sockets and keeping the prosthesis firmly in place. Smaller sizes are suitable for upper limb belowelbow prosthetic sockets; larger sizes are suitable for below-knee amputees.

The latest bi-elastic knit design prevents tension and pinching on the knee joint, with 3mm antibacterial Polymer Gel for optimal residual limb health.

Features and Benefits

- · Conical shaped sleeve
- Available in two colours: mixed anthracite or sand
- Round-knit design with no lateral seams
- Soft, abrasion-resistant textile cover which can be easily donned or doffed
- Features an outer matrix to eliminate elongation in the distal and proximal area
- Excellent circumferential elasticity compensates for residual limb volume changes



Ordering Information

Colour: Mixed Anthracite				
Size	Distal	Proximal	Length	Part Number
S	15 - 23cm	23 - 35cm	37cm	NMA30L10/S
М	21 - 31cm	29 - 44cm	37cm	NMA30L10/M
L	28 - 43cm	36 - 52cm	38.5cm	NMA30L10/L
XL	34 - 48cm	42 - 58cm	38.5cm	NMA30L10/XL
XXL	38 - 52cm	43 - 64cm	38.5cm	NMA30L10/XXL
XXXL	42 - 56cm	50 - 70cm	38.5cm	NMA30L10/XXXL

Colour: Sand				
Size	Distal	Proximal	Length	Part Number
S	15 - 23cm	23 - 35cm	37cm	NMA30L50/S
М	21 - 31cm	29 - 44cm	37cm	NMA30L50/M
L	28 - 43cm	36 - 52cm	38.5cm	NMA30L50/L
XL	34 - 48cm	42 - 58cm	38.5cm	NMA30L50/XL
XXL	38 - 52cm	43 - 64cm	38.5cm	NMA30L50/XXL
XXXL	42 - 56cm	50 - 70cm	38.5cm	NMA30L10/XXXL

Size Information

ContexGel Knee Sleeves are available in six sizes. When determining patient size, please position the sleeve so that the middle section is sat over the knee/elbow joint.

To determine the optimal size of the knee sleeve, measure the distal socket circumference and the proximal thigh circumference (approx. 15cm above the centre of the knee

ContexGel.protect



To avoid premature tearing of the ContexGel knee sleeves, we recommend using the ContexGel.protect as a protective cover for sharp-edged prosthetic sockets. This protective cover is made of durable and expandable fabric and has an inner silicone edge on the distal side to prevent slipping.

ContexGel.protect cover				
Size	Side	For Knee Sleeve	Length	Part Number
S	Universal	Size S	19cm	NMA3S50/S
М	Universal	Size M	19cm	NMA3S50/M
L	Universal	Size L	22cm	NMA3S50/L
XL	Universal	Size XL & XXL	22cm	NMA3S50/XL

Protective Inner Sleeve



These sleeve protectors from Össur are made of durable fabric that extends the life of the suspension sleeve and protects it from damage caused by the socket's edge. Silicone pimples on the bottom edge of the sleeve hold it securely in place on the socket.

Protective Sleeve			
Size	Part Number		
Small	NM000202		
Medium	NM000203		
_arge	NM000204		

Material	Polymer Gel
Length	37 - 38.5cm
Amputation Level	Transtibial
Warranty	3 months

Liners - College Park - Genesse Gel Sleeve

The Genesee Gel Sleeve from College Park can be used as a primary suspension method, or with a suction or vacuum suspension. The sleeve is made of hypo-allergenic material that has been infused with mineral oil to help protect against shear and friction, while also moisturising skin and scar tissue. The sleeve's 3mm thickness provides comfort and knee flexion.

Features and Benefits

- Reinforced interior for puncture-resistance
- Durable fabric-to-gel bond
- Available in 5 sizes
- 2 neutral tones (Grey or Tan)



Reinforced interior

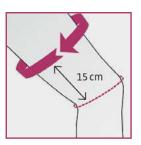


Ordering Information

Colour: Grey			
Size	Part Number		
1	NGSS-1G		
2	NGSS-2G		
3	NGSS-3G		
4	NGSS-4G		
5	NGSS-5G		

Colour: Tan			
Size	Part Number		
1	NGSS-1T		
2	NGSS-2T		
3	NGSS-3T		
4	NGSS-4T		
5	NGSS-5T		

Size Selection



Measure the thigh circumference 15cm above the patella and choose the appropriate size of suspension sleeve.

ContexGel.protect



To avoid premature tearing of the Genesee Gel knee sleeves, we recommend using the ContexGel.protect as a protective cover for sharp-edged prosthetic sockets. This protective cover is made of durable and expandable fabric and has an inner silicone edge on the distal side to prevent slipping.

ContexGel.protect cover				
Size	Side	For Knee Sleeve	Length	Part Number
S	Universal	Size S	19cm	NMA3S50/S
М	Universal	Size M	19cm	NMA3S50/M
L	Universal	Size L	22cm	NMA3S50/L
XL	Universal	Size XL & XXL	22cm	NMA3S50/XL

Protective Inner Sleeve



These sleeve protectors from Össur are made of durable fabric that extends the life of the suspension sleeve and protects it from damage caused by the socket's edge. Silicone pimples on the bottom edge of the sleeve hold it securely in place on the socket.

Protective Sleeve					
Size	Part Number				
Small	NM000202				
Medium	NM000203				
Large	NM000204				

Technical Information

Proximal Circumference (cm)	Distal Circumference (cm)	Size
22-33	20-30	1
27-38	25-35	2
35-50	30-40	3
40-55	33-48	4
43-60	38-50	5

Product Specification

Material	Thermoplastic Elastomer (TPE) Gel
Length	38cm
Colours	Grey, Tan
Warranty	3 Months

Genu Sleeve

The Genu is a soft silicone suspension sleeve that is 3mm thick and designed for use with transtibial prostheses. It is gently tapered and, though not pre-flexed, the elasticated fabric outer cover has a more openly knitted section over the patella to allow easy knee flexion.

This high level of flexibility is achieved thanks to Össur's expertise in round-knit technology. As a consequence, even when flexed, the sleeve is virtually wrinkle-free, and the user has a lot of freedom of movement.

Though it was designed to be used with a suction system to provide an excellent level of suspension, it can also be used as a stand-alone suspension sleeve for patients who are less active, or require a sleeve that allows easier knee flexion.

The Genu Sleeve is supplied with a sleeve protector as standard, though these can also be purchased separately. They're made from a durable fabric, which helps prevent damage from the edge of the socket and thereby improve the longevity of the sleeve. Silicone pimples on the bottom edge of the sleeve keep it firmly in place on the socket.

Features and Benefits

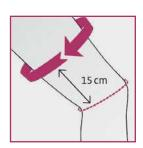
- Highly flexible due to Össur round-knit technology
- Virtually wrinkle-free fit
- High freedom of movement for the user
- Protective sleeve included



Ordering Information

GENU Sleeve with Protective Sleeve						
Part Number	Size	Circumference (cm)	Length (cm)			
NMK00202	Small	30-40	Approx. 35			
NMK00203	Medium	38-50	Approx. 35			
NMK00204	Large	48-64	Approx. 35			

Size Selection



Determining the size

Measure the thigh circumference 15cm above the patella and choose the appropriate size of suspension sleeve.

Product Specification

Material	Thermoplastic Elastomer (TPE) Gel
Thickness	3mm
Warranty	3 months

ContexGel.protect



To avoid premature tearing of the Genu knee sleeves, we recommend using the ContexGel.protect as a protective cover for sharp-edged prosthetic sockets. This protective cover is made of durable and expandable fabric and has an inner silicone edge on the distal side to prevent slipping.

Liners - Össur - Genu Sleeve

ContexGel.protect cover								
Size	Side	For Knee Sleeve	Length	Part Number				
S	Universal	Size S	19cm	NMA3S50/S				
М	Universal	Size M	19cm	NMA3S50/M				
L	Universal	Size L	22cm	NMA3S50/L				
XL	Universal	Size XL & XXL	22cm	NMA3S50/XL				

Protective Inner Sleeve



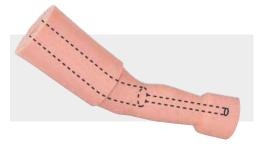
These sleeve protectors from Össur are made of durable fabric that extends the life of the suspension sleeve and protects it from damage caused by the socket's edge. Silicone pimples on the bottom edge of the sleeve hold it securely in place on the socket.

Protective Sleeve			
Size	Part Number		
Small	NM000202		
Medium	NM000203		
Large	NM000204		
Large	1111000204		



Cosmesis _____







Skinergy Plus provides an extremely high level of cosmesis for the below-knee user, incorporating a uniquely seamless finish and the latest innovation in silicone technology.

Because of its ease of use, increased durability, and improved realism, Skinergy Plus is a market leader for cosmetic off the shelf products.

Features and Benefits

- Integrated reinforcing mesh and advanced silicone material for a more durable finish
- Now available in 19 colour shades with unique TrueFinish[™] micropigmentation and seamless finish for authentic realism
- Split or closed toe options to suit any foot size 220mm to 300mm
- · Two calf sizes
- Easily removable for hardware adjustment, maintenance or repair
- Suitable for ankle disarticulation and partial foot applications
- Easy to clean using soap and water
- A Colour swatch kit is available to order to demonstrate all 19 shades
- 3-month warranty





Sandal and closed toe options



Ordering Information

Part Number		Foot Size	Ankle C	irc (cm)	Mid Calf (cm)	· Circ	Top of C	Cover Circ	Approx Cove Floor to: (cm	er Length From
Split Toe	Closed Toe	Size	Min	Max	Min	Max	Min	Max	Mid Calf	Cover Top
TLC22LS/E*	TNS22LS/E*	22-23	20	25	28	35	26	32.5	32	55
TLC22RS/E*	TNS22RS/E*	22-23	20	25	28	35	26	32.5	32	55
TLC22LL/E*	TNS22LL/E*	22-23	20	25	32	40	30	37.5	32	55
TLC22RL/E*	TNS22RL/E*	22-23	20	25	32	40	30	37.5	32	55
TLC24LS/E*	TNS24LS/E*	24-25	22	27.5	31	39	29	36	34.5	57
TLC24RS/E*	TNS24RS/E*	24-25	22	27.5	31	39	29	36	34.5	57
TLC24LL/E*	TNS24LL/E*	24-25	22	27.5	35	44	33	41	34.5	57
TLC24RL/E*	TNS24RL/E*	24-25	22	27.5	35	44	33	41	34.5	57
TLC26LS/E*	TNS26LS/E*	26-27	22	28	32	40	30	37.5	37	61
TLC26RS/E*	TNS26RS/E*	26-27	22	28	32	40	30	37.5	37	61
TLC26LL/E*	TNS26LL/E*	26-27	22	28	37	46	35	44	37	61
TLC26RL/E*	TNS26RL/E*	26-27	22	28	37	46	35	44	37	61
TLC28LS/E*	TNS28LS/E*	28-30	24	30	34	42.5	32	40	39.5	66
TLC28RS/E*	TNS28RS/E*	28-30	24	30	34	42.5	32	40	39.5	66
TLC28LL/E*	TNS28LL/E*	28-30	24	30	39	49	37	46	39.5	66
TLC28RL/E*	TNS28RL/E*	28-30	24	30	39	49	37	46	39.5	66

E* denotes colour. For example, TNS22LS/E5.

Warranty: 3 months

Colour Matching

Part Number	Description		
E24655	Skinergy Plus True Finish Swatch Kit		

Skinergy covers can be requested with the following non-standard finishes: uncut, unpainted toenails. If a non-standard finish or bilateral cover is required, please specify when ordering.

TrueFinish Colours



These covers restore balance to the silhouette of the leg and play an instrumental role in raising patient confidence and self-esteem. With optional bright or patterned designs, they achieve the LIMB-art mission of 'stand out and stand proud'.

LIMB-art leg covers combine high-grade

Nylon material with cutting-edge design and technology to provide a robust, affordable



*Waterproof note: Following exposure to chlorinated water, rinse immediately with fresh water and dry.

Features and Benefits

- This prosthetic accessory weighs less than 250g which is balanced across the limb
- Made with maximum durability in mind, these covers are constructed from robust high-grade Nylon, known for its strength and toughness whilst retaining flexibility for ease of application
- Offering a range of over 20 solid colour and stock designs, as well as a bespoke design service. LIMBart covers can be customised to suit any style. If your patient has a specific pattern, photograph or finish in mind, please contact our Customer Service Team
- With its flexible body, the cover can be easily opened and securely strapped to prostheses

Models





The Wave leg cover features curved ridges for a modern, sleek appearance.



sections.

calf shape under trousers,

leggings or long boots.





The most lightweight LIMB-art cover features a diamond cutout pattern that is particularly popular with a contrasting inner colour.

Ordering Information



BESPOKE Does your patient have a design idea in mind? With our fully bespoke design service, we can bring this idea to life. Speak to our Customer Services Team and reference NLIMB-ART-CUSTOM along with your design.





Cosmesis - LIMB-art - Prosthetic Leg Covers

Technical Information

Weight of Unit (g)	Material	Build Height (mm)	Warranty
180 - 290	High Grade Nylon	330 - 407	1 Year

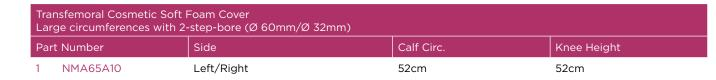
How To Measure for Ordering:

LIMB-art covers are available in four different lengths, short, medium, long and X Long (X Long only available in standard fit) as well as two different fits, standard and slim. Please follow the steps below to determine which length is required:

Amputation Level	Length	Circumference
Above Knee	Measure from the top of the foot shell to the top of the knee, remove 2cm to leave enough clearance between the top of the foot shell and bottom of the cover.	Measure the circumference around the widest
Below Knee	Measure from the top of the foot shell up to Mid Patella Tendent, remove 2cm to leave enough clearance between the top of the foot shell and the bottom of the cover.	part of the sound limb/leg socket.

For more information or to place an order, please contact our Customer Services Team.

Cosmesis - Streifeneder - Foam Cosmesis



	Cosmetic Soft Foam Cover Modular - transfemoral prosthesis with 2-step-bore (Ø 60mm/ Ø 32mm)							
Par	rt Number	Side	Calf Circ.	Knee Height				
2	NMA65A11/44L NMA65A11/44R	Left Right	44cm 44cm	52cm 52cm				

	Cosmetic Soft Foam Cover Modular - transfemoral prosthesis with conical 3-step-bore (Ø 70mm/Ø 50mm/Ø 32mm)					
Part Number		Side	Calf Circ.			
3	NMA65A12/40L	Left	40cm			
	NMA65A12/40R	Right	40cm			
	NMA65A12/44L	Left	44cm			
	NMA65A12/44R	Right	44cm			

Par	t Number	Side	Calf Circ.	Knee Height
4	NMA65A13/40L NMA65A13/40R	Left Right	40cm 40cm	52m 52cm
	NMA65A13/44L NMA65A13/44R	Left Right	44cm 44cm	52cm 52cm

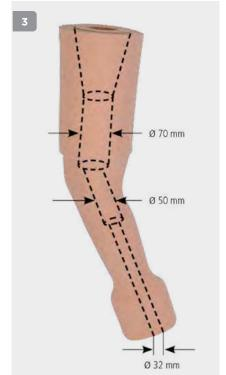
	Cosmetic Soft Foam Cover Modular - transfemoral prosthesis with conical 3-step-bore (Ø 70mm/Ø 60mm/Ø 32mm)				
Part	Number	Side	Calf Circ.	Knee Height	
5	NMA65A14/44L NMA65A14/44R	Left Right	44cm 44cm	52cm 52cm	

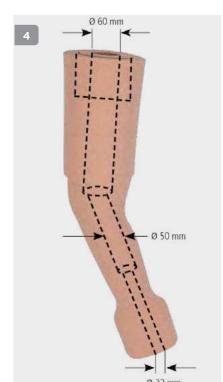
Transfemoral prostheses for Kinegen Stream knee N3A2000, N3A2100, N3A2200 - with conical pre-bore and with step-bore extra long (Ø 75mm/Ø 32mm)					
Part Number		Side	Calf Circ.	Knee Height	
6	NMA62A152/40L	Left	40cm	52cm	
	NMA62A152/40R	Right	40cm	52cm	
	NMA62A152/44L	Left	44cm	52cm	
	NMA62A152/44R	Right	44cm	52cm	

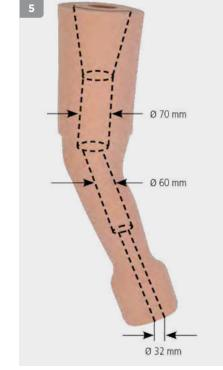
Foam Cosmesis

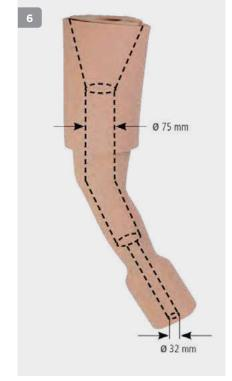













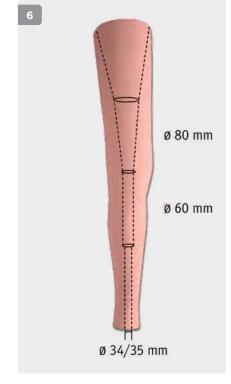
Foam Cosmesis











Cosmesis - Streifeneder - Foam Cosmesis

Part Number	Length	Top Bottom		Bore
1 NMA60A7	50cm	18.5cm	16cm	Ø 30mm

Cosmetic Soft Foam Cover - Modular and Transtibial Prostheses. Mouldable at 100-130°C					
Part	: Number	Length	Тор	Bottom	Bore
2	NMA60A8	50cm	16cm	16cm	Ø 30mm
3	NMA60A9	50cm	16cm	16cm	Ø 34mm

Cos	Cosmetic Soft Foam Cover - Above Knee with Step Bore (Ø 60mm/32mm)				
Part	: Number	Side	Knee Height	Calf Circ.	
4	NMA60A42/36L NMA60A42/36R	Left Right	42cm 42cm	36cm 36cm	
	NMA60A42/40L NMA60A42/40R	Left Right	42cm 42cm	40cm 40cm	
	NMA60A42/44L NMA60A42/44R	Left Right	42cm 42cm	44cm 44cm	
	NMA60A47/36L NMA60A47/36R	Left Right	47cm 47cm	36cm 36cm	
	NMA60A47/40L NMA60A47/40R	Left Right	47cm 47cm	40cm 40cm	
	NMA60A47/44L NMA60A47/44R	Left Right	47cm 47cm	44cm 44cm	
	NMA60A52/36L NMA60A52/36R	Left Right	52cm 52cm	36cm 36cm	
	NMA60A52/40L NMA60A52/40R	Left Right	52cm 52cm	40cm 40cm	
	NMA60A52/44L NMA60A52/44R	Left Right	52cm 52cm	44cm 44cm	

Cos	Cosmetic Soft Foam Cover - Above Knee (same version as NMA60A47 but with extra long step-bore)					
Part Number		Side	Knee Height	Calf Circ.		
5	NMA61A47/36L NMA61A47/36R	Left Right	47cm 47cm	36cm 36cm		
	NMA61A47/40L NMA61A47/40R	Left Right	47cm 47cm	40cm 40cm		
	NMA61A47/44L NMA61A47/44R	Left Right	47cm 47cm	44cm 44cm		

Cos	metic Soft Foam Cover f	or Modular - Transfemoral Prosthesis (Uniprox)		
Part	: Number	Side	Calf Circ.	Size
6	NF042016	Left	40cm	Small
	NF042017	Right	40cm	Small
	NF042018	Left	44cm	Large
	NF042019	Right	44cm	Large

Stockings



Also Available in Coffee Colour





Cosmesis - Streifeneder - Stockings

Nyl	Nylon Stockings					
Part Number		Amputation Level	Leg Length	Foot Length	Cuff Circ.	
1	NMA20A17/0	AK, KD, HD	59cm	20cm	36cm	
	NMA20A17/1	AK, KD, HD	62cm	20cm	36cm	
	NMA20A17/2	AK, KD, HD	66cm	21cm	38cm	
	NMA20A17/3	AK, KD, HD	72cm	21cm	40cm	
	NMA20A17/4	AK, KD, HD	84cm	22cm	40cm	
2	NMA20A19/1	ВК	36cm	20cm	25cm	
	NMA20A19/2	BK	41cm	21cm	25cm	
	NMA20A19/3	ВК	46cm	21cm	27cm	

Above Knee (AK) Knee-disarticulation (KD) Hip-disarticulation (HD)

These stockings come in the peach colour as standard, for a coffee coloured stocking add 'C' Suffix to your part number. Part number example: NMA20A17/OC

Nylon Stocking Proximal Connection					
Part Number		Amputation Level	Length	Cuff Circ.	
3	NMA20A18/1	AK	22cm	34cm	
	NMA20A18/2	AK	22cm	35cm	
	NMA20A18/3	AK	22cm	36cm	

High Definition

Custom Silicone Cosmesis

Steeper invest in devising the most natural appearance covers for upper and lower limb prostheses, as well as cosmetic restorations and individual digits.

Our High Definition Custom Silicone cosmeses are sculpted in-house at our Silicone Clinic, in close consultation with the patient, and are designed bespoke to individual requirements.

Unlike many similar products, our fabrication techniques involve colouring the silicone material prior to sculpting, as opposed to surface painting. This process allows for the layering of different shades of silicone to give a translucent finish to the cosmesis, achieving an effect similar to natural skin.

Lower limb products within the range include:

- Individual toes
- Partial feet
- Full or partial limb covers
- Custom liners
- Cosmetic restorations

Custom silicone products are also available for upper limb patients. Please refer to the Steeper Upper Limb Catalogue for further information.

Features and Benefits

- Unique Spectromatch electronic colour matching process for a near-perfect match to an individual's skin shade
- Each cosmesis is sculpted by hand to meet the patient's specific requirements
- Realistic appearance and touch
- Skin pigmentation, freckles, veins, hair and tattoos can be incorporated for an authentic finish
- Fabrication techniques involve colouring the silicone material prior to sculpting to give a translucent finish
- Lower limb and upper limb products available, including partial limbs and digits
- · Easy to clean using soap and water
- Nails can be painted

Ordering Information

Custom silicone products are made specifically to order. For further details or to place an order with the Silicone Clinic, please email silicone@steepergroup.com or call +44 (0) 870 850 8228.





Technical Information

Spectromatch

The Spectromatch colour matching system stores 22,000 colours and offers a far superior colour matching process to traditional swatches.

As the system stores a large number of colours, numerous measurements can be taken and accurate colour options recorded in minutes, regardless of the lighting conditions, to match individual skin tones.

The following steps must be taken for the process:

- · Digital photography to show details of colour blending, hairs, veins, nails, freckles and tattoos of the sound limb.
- Cast modification to ensure the prosthesis fits securely over the residual limb.
- · Check socket manufacture for all partial feet and cosmetic restorations, to ensure suitable comfort and suspension.
- Colour matching using the Spectromatch camera please contact the Silicone Clinic, who will be able to provide a camera and details of the required steps within this process.

Cosmesis - The Silicone Clinic - High Definition Custom Silicone







Expert Technicians

Artists in their own right, all our silicone technicians are exceptionally skilled and can make any design, colour and shape required in silicone.

From new material development to performance testing, our technicians often create more "avant-garde" designs to further develop their skills and identify improved ways of working.

Bespoke Service

Each silicone prosthesis is tailored to the user's exact requirements, from tattoos to painted nails, veins to surface hair and everything else in between.

Not only are all our products cosmetically tailored to suit the user but vitally, we always ensure the solutions we create are comfortable and functional, providing users with a natural and realistic looking prosthesis that suits their lifestyle.

Case Study

Charlotte Swift Travel Journalist

Extreme sports lover, Charlotte, talks about life as a below the knee amputee and her ongoing journey to stay active so that she can spend as much time as possible with her four year-old son.

Before the accident, Charlotte juggled a busy life in London and worked full time as a journalist. In 2013, she was a passenger in a car when it crashed.

Following her rehabilitation, Charlotte wanted to return to her normal activities as soon as possible - from caring for her young son and returning to work and even her previous passion for extreme sports!

"For my everyday leg, I wanted something realistic." Able to be worn under all types of clothing, Charlotte's custom limb was made even more personal by including a swift tattoo to the foot to match her name - something our skilled technicians were more than happy to add.

Charlotte is thrilled with her cosmesis and the way it makes her feel "The ability to lead as normal a life as possible is so important to me, and my high definition silicone leg allows me to do just that."



Lower Limb Custom Silicone Cover

208















The Pro Armour Lite is a protective neoprene sock designed specifically for use with an endoskeletal prosthetic foot/ankle. Lightweight and simple to use, it is applied directly over the prosthetic foot shell and structural ankle components.

The Pro Armour Lite aims to reduce damage and premature wear associated with exposing prosthetic devices to sand, dust, dirt and water. The result is a cover that provides users with the confidence they need to explore more, and clinicians gain peace of mind knowing there is additional protection available whenever necessary.



Features and Benefits

- Splash, dust, sand, and dirt proof
- Washable and reusable
- Knitted sock provided to reduce friction when don/
- Designed to extend the life of prosthetic foot components
- Suitable for users of all activity levels
- Made for use with footwear only
- Available in three sizes

Compatible devices

The Pro Armour Lite is generally suitable for SACH, uniaxial, multiaxial, energy storing and patient adjustable feet.

If you're unsure if the Pro Armour Lite will fit your patient's device, speak to your Steeper Product Manager.



Increases patient confidence in everyday environments like off road tracks and the beach



Encourages activity and positive wellbeing

Ordering Information

Impact Level Descriptions

Low: Low impact activities include walking on uneven surfaces.

Medium: Medium impact activities including light sports.

High: High impact activities such as running and basketball

Pro Armour Lite			
Product Code	Description		
NPALS	Small (23-24cm)		
NPALM	Medium (25-26cm)		
NPALL	Large (27-29cm)		
NPALC	Custom (supply required dimensions)		









	Small	Medium	Large	Custom
Foot Shell Size	23-24cm	25-26cm	27-29cm	Any shape
Weight	75g	80g	85g	-
Colour	Black	Black	Black	Any colour
Material	Neoprene	Neoprene	Neoprene	Neoprene
Activity Level	L МН	LMH	LMH	LMH
Warranty	6 months	6 months	6 months	6 months

Relax Night Care Sock

The Relax range from Össur provides a painrelieving effect from phantom limb pain, phantom limb sensation and idiopathic residual limb pain. This is due to the metallurgical knitted fabric screening against electromagnetic influences. The Relax Night Care socks are the ideal complement to the Relax liners because they can be worn at night as well.

Umbrellan fabric is a unique, patented knitted fabric with an excellent electromagnetic screen. The materials used on the metallurgical base are hypoallergenic, climate-regulating and have antibacterial properties.

The socks are elasticated with a soft top band providing a snug and comfortable non-slip fit. The Clima-Comfort® technology ensures a high degree of comfort by transporting moisture rapidly from the skin to the surface of the stocking, reducing sweating. At the same time, the skin has an optimal oxygen supply to prevent it drying out.



Features and Benefits

- Pain-relieving effect due to integral electromagnetic shield
- Clima-Comfort technology warming and cooling function depending on environmental temperature
- Elastic knit with soft top bands for comfortable, reliable fit without slipping or constricting
- Suitable for wearing day and night or whenever the prosthesis is not being worn



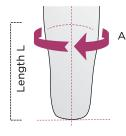






Ordering Information

Circumference A (Level of top band end of residual limb)	Length	Size	Part Number
20-26cm	35cm	S	N188000S
26-33cm	35cm	М	N188000M
33-42cm	35cm	L	N188000L
42-52cm	35cm	XL	N18800XL
52-62cm	35cm	XXL	N1880XXL



- 1. Depending on the desired length (L), measure the circumference
- (A) 35cm above the end of the residual limb.
- 2. Residual limb length L and the circumference are the basis for selecting the correct Össur RELAX Night Care size.

Important information

The Össur Relax Night Care Sock is available in one standard length (35cm). The sock can be carefully sewn over for residual limbs < 30cm.

Money Back Guarantee

For Relax Night Care Sock

To help assess if the Relax Umbrellan system will reduce or eradicate your patient's phantom limb pain, we are offering a risk free "Money Back Guarantee" for the Össur Relax Night Care Sock. If after 5 days your patient feels no benefit from the product, you can return it to us for a full refund.

If your patient feels a reduction in pain from the sock, they will receive the same benefit from the liner. Likewise, if no benefit is felt from the sock, a reduction in pain would not be expected from the liner.

Technical Information

Material	Umbrellan with Clima-Comfort
Size / Length	See ordering information
Amputation Level	Transtibial and knee disarticulation
Cleaning	30° hand wash
Items Included	Umbrellan user set (Pain Diary, Pain Scale)
Colour	Actual colour may vary from the image and from one batch to another

Electromagnetic shielding: As evidenced in Fisher K, Oliver S, Sedki I, Hanspal R. The effect of electromagnetic shielding on phantom limb pain: A placebo-controlled double-blind crossover trial. Prosthetics and Orthotics International. 2015.

The manufacturing process ensures that the body receives precisely dosed compression, which has a positive impact on health, performance, and well-being.

Features and Benefits

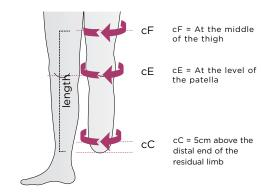
- Soft, smooth material for comfortable all-day wearing
- Silicone beaded BK top-band for superior suspension
- Smaller BK size





Size Selection

Below-knee



Technical Information

Indications

- Reduction of oedema/swelling of the lower limb after amputation
- Maintenance of limb volume when the prosthesis is removed
- For fixing soft tissues

Contraindications

If the medical findings forbid compression (e.g. heart failure)

Material	Umbrellan* with Clima-Comfort*
Size / Length	See Ordering Information
Amputation Level	Transtibial
Cleaning	30° hand wash
Compression Class	CCL1 and CCL2

Ordering Information

Length	Size	Cir. cC (cm)	Cir. cE (cm)	Cir. cF (cm)	Part No.
	0	26-28	28-30	38-40	N1881 ▲ 10
	1	28-30	30-32	40-42	N1881 🛦 11
	2	30-33	32-35	42-45	N1881 🔺 12
Short 28-34cm	3	33-36	35-38	45-48	N1881 🛕 13
	4	36-39	38-41	48-51	N1881 🛕 14
	5	39-42	41-44	51-54	N1881 ▲ 15
	6	42-45	44-47	54-57	N1881 🛦 16
	0	26-28	28-30	38-40	N1881 ▲ 20
	1	28-30	30-32	40-42	N1881 🛦 21
	2	30-33	32-35	42-45	N1881 ▲ 22
Medium 35-41cm	3	33-36	35-38	45-48	N1881 🛦 23
	4	36-39	38-41	48-51	N1881 🛦 24
	5	39-42	41-44	51-54	N1881 🛦 25
	6	42-45	44-47	54-57	N1881 ▲ 26
	0	26-28	28-30	38-40	N1881 🛦 30
	1	28-30	30-32	40-42	N1881 🛕 31
	2	30-33	32-35	42-45	N1881 🛕 32
Long 42-48cm	3	33-36	35-38	45-48	N1881 🛦 33
	4	36-39	38-41	48-51	N1881 🛕 34
	5	39-42	41-44	51-54	N1881 ▲ 35
	6	42-45	44-47	54-57	N1881 🔺 36

▲ - Denotes compression, add 1 for CCL1 and 2 for CCL2

The manufacturing process provides accurately dosed compression on the body - for positive effects on health, performance and well-being.

Features and Benefits

- Soft, smooth material with a comfortable feel for all-day wearing
- Movable AK waistbelt

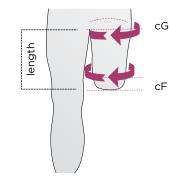




Clima Fresh

Size Selection

Above-knee



cG = At the thickest area of the

cF = 5cm above the distal end of the residual limb

Ordering Information

Length	Size	Cir. cF (cm)	Cir. cG (cm)	Part No.
	1	30-32	42-45	N1882 🔺 11
Short 18-22cm	2	32-35	45-49	N1882 1 2
	3	35-38	49-53	N1882 🔺 13
	4	38-41	53-57	N1882 ▲ 14
	5	41-44	57-61	N1882 🔺 15
	6	44-47	61-65	N1882 ▲ 16
	1	30-32	42-45	N1882 A 21
	2	32-35	45-49	N1882 ▲ 22
Medium 23-27cm	3	35-38	49-53	N1882 ▲ 23
Medium 23-27cm	4	38-41	53-57	N1882 ▲ 24
	5	41-44	57-61	N1882 ▲ 25
	6	44-47	61-65	N1882 ▲ 26
	1	30-32	42-45	N1882 A 31
	2	32-35	45-49	N1882 ▲ 32
Long 20 72cm	3	35-38	49-53	N1882 🛦 33
Long 28-32cm	4	38-41	53-57	N1882 ▲ 34
	5	41-44	57-61	N1882 🛦 35
	6	44-47	61-65	N1882 ▲ 36
	1	30-32	42-45	N1882 🛦 41
	2	32-35	45-49	N1882 A 42
V Long 77 77am	3	35-38	49-53	N1882 🛦 43
X-Long 33-37cm	4	38-41	53-57	N1882 A 44
	5	41-44	57-61	N1882 🛦 45
	6	44-47	61-65	N1882 ▲ 46

▲ - Denotes Compression, add 1 for CCL1 and 2 for CCL2

Technical Information

Indications

- Reduction of oedema/swelling of the lower limb after amputation
- Maintenance of limb volume when the prosthesis is removed
- For fixing soft tissues

Contraindications

If the medical findings forbid compression (e.g. heart failure)

Material	Umbrellan with Clima-Comfort
Size / Length	See Ordering Information
Amputation Level	Knee disarticulation / transfemoral
Cleaning	30° hand wash
Compression Class	CCL1 and CCL2

The ComforGel sock comes in three size and two thickness. They consist of a soft and stretchable cotton inner and outer fabric, sandwiching a soft polymer gel.

The emphasis on the softness of both the gel and the fabric, as well as the ease with which the socks can be stretched when donning, results in a high level of comfort and durability when using these products. This makes them ideal for patients who have sensitive or bony residual limbs, as well as those who are more active.



Features and Benefits

- Colour coded stitching to easily identify the two available thicknesses - 3 ply (yellow) and 5 ply (green)
- Incorporates a soft polymer gel, to provide good shock absorption, sandwiched between two layers of fabric for
- The softness and stretchability of the fabric ensures ease of donning, and high levels of comfort
- Transtibial sock accommodates up to 51cm circumference
- Transfemoral sock accommodates up to 66cm
- Symes sock accommodates up to 36cm circumference
- Easily conforms to irregular residual limb shapes and sizes



ComforGel roll on

Ordering Information

Material	Description	Application	Gel Length (cm)	Overall Length (cm)
N636 000 017	ComforGel 3ply	Transtibial	23	36
N636 000 018	ComforGel 5ply	Transtibial	23	36
N636 000 040	ComforGel 3ply	Transfemoral	36	56
N636 000 041	ComforGel 5ply	Transfemoral	36	56
N636 000 047	ComforGel 3ply	Symes	51	51
N636 000 048	ComforGel 5ply	Symes	51	51

Streifyderm

The Streifyderm Gel Sock consists of a nylon fabric sock lined with a 2mm polymer gel, particularly suitable for the moderately active transtibial amputee.

Streifyderm Cushion

Aimed at meeting the needs of the more active lower extremity amputees, or those with more bony or sensitive residual limbs, the Streifyderm Cushion uses an elasticated nylon sock and a thicker 3mm polymer gel lining.

Streifyderm Endurance

The Streifyderm Endurance is made up of two elasticated nylon socks with a 2mm polymer gel sandwiched between them to meet the needs of the very active lower extremity amputee.



Features and Benefits

- Polymer gel contains premium medical mineral oil
- Improved skin care as the oil is released
- Reduced skin friction and abrasion
- Increased cushioning and comfort
- Washable
- Suitable for use in many types of socket, regardless of construction or the material used

Ordering Information

Size Selection

Measure the length of the residual limb from just above the transfemoral condyles, the distal circumference at approximately 4cm from the distal end and the proximal circumference at the patella. Choose the sock appropriate to these measurements, checking that the length of the gel indicated is adequate to allow it to come above the top edge of the socket.

Streifyderm Gel Socks						
Part Number	Size	Length of Gel (cm)	Length of Residual Limb (cm)	Circ Distal (cm)	Circ Proximal (cm)	
NMA26A10/1	1	20	25-34	17-24	17-26	
NMA26A10/2	2	25	38-44	18-28	18-32	
NMA26A10/3	3	25	38-44	20-34	20-38	
NMA26A10/4	4	33	43-49	20-34	20-38	
NMA26A10/5	5	25	43-49	23-37	23-43	
NMA26A10/6	6	33	46-54	23-37	23-43	
NMA26A10/7	7	33	46-54	28-42	28-49	
NMA26A10/8	8	33	46-54	31-50	31-56	

Streifyderm Cushion						
Part Number	Size	Length of Gel (cm)	Length of Residual Limb (cm)	Circ Distal (cm)	Circ Proximal (cm)	
NMA26A20/1	1	20	25-34	17-24	17-26	
NMA26A20/2	2	25	38-44	18-28	18-32	
NMA26A20/3	3	25	38-44	20-34	20-38	
NMA26A20/4	4	33	43-49	20-34	20-38	
NMA26A20/5	5	25	43-49	23-37	23-43	
NMA26A20/6	6	33	46-54	23-37	23-43	
NMA26A20/7	7	33	46-54	28-42	28-49	
NMA26A20/8	8	33	46-54	31-50	31-56	

Streifyderm Endurance					
Part Number	Size	Length of Gel (cm)	Length of Stump (cm)	Circ Distal (cm)	Circ Proximal (cm)
NMA26A30/1	1	20	25-34	17-24	17-26
NMA26A30/2	2	25	38-44	18-28	18-32
NMA26A30/3	3	25	38-44	20-34	20-38
NMA26A30/4	4	33	43-49	20-34	20-38
NMA26A30/5	5	25	43-49	23-37	23-43
NMA26A30/6	6	33	46-54	23-37	23-43
NMA26A30/7	7	33	46-54	28-42	28-49
NMA26A30/8	8	33	46-54	31-50	31-56



Ordering Information

- 1. Please order in multiples of six
- 2. Determine part number in the chart below

Application Recommendation

Simple residual limb sock for all users depending on requirements

Ordering Example

3 ply Wool Classic, 8" Top Width, 18" Length = N51038U18

Standard Sizing Chart

				Top Width	(Proximal)			
	180	cm	20	cm	23	cm	25	cm
Length				Toe Widt	h (Distal)			
	10	cm	100	cm	13	cm	13	cm
	3 ply	5 ply	3 ply	5 ply	3 ply	5 ply	3 ply	5 ply
20cm	N51037U08	N51057U08	N51038U08	N51058U08	N51039U08	N51059U08	N51030U08	N51050U08
25cm	N51037U10	N51057U10	N51038U10	N51058U10	N51039U10	N51059U10	N51030U10	N51050U10
30cm	N51037U12	N51057U12	N51038U12	N51058U12	N51039U12	N51059U12	N51030U12	N51050U12
35cm	N51037U14	N51057U14	N51038U14	N51058U14	N51039U14	N51059U14	N51030U14	N51050U14
40cm	N51037U16	N51057U16	N51038U16	N51058U16	N51039U16	N51059U16	N51030U16	N51050U16
45cm	N51037U18	N51057U18	N51038U18	N51058U18	N51039U18	N51059U18	N51030U18	N51050U18
50cm	N51037U20	N51057U20	N51038U20	N51058U20	N51039U20	N51059U20	N51030U20	N51050U20
55cm	N51037U22	N51057U22	N51038U22	N51058U22	N51039U22	N51059U22	N51030U22	N51050U22
60cm	N51037U24	N51057U24	N51038U24	N51058U24	N51039U24	N51059U24	N51030U24	N51050U24
65cm	N51037U26	N51057U26	N51038U26	N51058U26	N51039U26	N51059U26	N51030U26	N51050U26
70cm	N51037U28	N51057U28	N51038U28	N51058U28	N51039U28	N51059U28	N51030U28	N51050U28
75cm	N51037U30	N51057U30	N51038U30	N51058U30	N51039U30	N51059U30	N51030U30	N51050U30
80cm	N51037U32	N51057U32	N51038U32	N51058U32	N51039U32	N51059U32	N51030U32	N51050U32
85cm	N51037U34	N51057U34	N51038U34	N51058U34	N51039U34	N51059U34	N51030U34	N51050U34

Ply Identification Colour Code

Yellow	3 ply	
Groon	5 ply	

This nylon residual limb sock wicks away perspiration, and reduces friction between the limb and the prosthesis for all-day comfort.

Features and Benefits

- Made from 100% Nylon
- Available in pocket or bottom seam
- Constructed to protect from abrasion
- Machine wash and air dry



Ordering Information

- 1. Please order in multiples of six
- Determine part number using the tables below, selecting either with pocket seam or bottom seam according to requirements

Application Recommendation

Ideal for users who have delicate/sensitive residual limb skin, or require perspiration control.

Ordering Example

Sheath with pocket seam, 6" Top Width, 17" Length = N54012U03

With Pocket Seam Ordering Information

Length		Top Width (Proximal)					
		Extra Narrow Narrow		Regular	Wide		
		10-13cm	15-18cm	20-23cm	25-30cm		
Short	30-35cm	N54011U02	N54012U02	N54013U02	N54014U02		
Regular	40-45cm	-	N54012U03	N54013U03	N54014U03		
Long	51-61cm	-	N54012U04	N54013U04	N54014U04		
Extra long	66-76cm	-	-	N54013U05	-		

Bottom Seam Ordering Information

Length		Top Width (Proximal)						
		Extra Narrow	Narrow	Regular	Wide			
		10-13cm	15-18cm	20-23cm	25-30cm			
Short	30-35cm	N54021U02	N54022U02	N54023U02	N54024U02			
Regular	40-45cm	-	N54022U03	N54023U03	N54024U03			
Long	51-61cm	-	N54022U04	N54023U04	N54024U04			
Extra long	66-76cm	-	-	N54023U05	-			

This polyester and Lycra® residual limb sock utilises COOLMAX® fibres to wick away perspiration for all-day comfort.

Features and Benefits

- Available in 3 and 5 ply
- Soft and lightweight material ensures user comfort and reduces irritation
- Non-chafing and breathable characteristics, ideal for active users
- Available with a distal hole.
- Machine wash and air dry (do not use laundry detergent)



Ordering Information

- 1. Please order in multiple of six
- 2. Determine part number using the chart below
- 3. To order with a distal hole, replace the 'N5' prefix with 'NH' e.g. NH1135U12

Application Recommendation

Ideal for users who have delicate/sensitive residual limb skin, or require perspiration control.

Ordering Example

3 ply Cool Sock II, 7" Top Width, 12" Length = N51135U12

	Top Width (Proximal)									
	15-18 cm		18-20 cm		20-23 cm		22-25 cm			
Length		Toe Width (Distal)								
	7-10 cm	10-13 cm	3 cm 10-13 cm		13-15 cm		15-18 cm			
	5 ply	5 ply	3 ply	5 ply	3 ply	5 ply	5 ply			
20-25 cm	N51153U08	N51154U08	N51135U08	N51155U08	N51136U08	N51156U08	N51157U08			
25-31 cm	N51153U10	N51154U10	N51135U10	N51155U10	N51136U10	N51156U10	N51157U10			
31-36 cm	N51153U12	N51154U12	N51135U12	N51155U12	N51136U12	N51156U12	N51157U12			
40-46cm	N51153U16	N51154U16	N51135U16	N51155U16	N51136U16	N51156U16	N51157U16			
51-56 cm	N51153U20	N51154U20	N51135U20	N51155U20	N51136U20	N51156U20	N51157U20			
61-66 cm	N51153U24	N51154U24	N51135U24	N51155U24	N51136U24	N51156U24	N51157U24			

Ply Identification Colour Code Yellow 3 ply Green 5 ply

Fine, highly elastic nylon protective sleeves that act as a second skin under the cotton residual limb sock.

The material textures ensure adherence of the sheath to the skin, and guarantees that the cotton residual limb sock dons easily.

Should be cared for with lukewarm water and a mild neutral detergent.

Features and Benefits

- High level of wearing comfort
- Colour: white
- 2 sheaths in each pack
- Washable



Ordering Information

Part Number	Proximal Width	Distal Width	Length	Colour
NG-910-B-30	16cm	8cm	30cm	White
NG-910-B-35	16cm	8cm	35cm	White
NG-910-B-40	16cm	8cm	40cm	White
NG-910-B-45	16cm	8cm	45cm	White
NG-910-B-50	16cm	8cm	50cm	White
NG-910-B-55	16cm	8cm	55cm	White
NG-910-B-60	16cm	8cm	60cm	White
NG-910-C-30	18cm	10cm	30cm	White
NG-910-C-35	18cm	10cm	35cm	White
NG-910-C-40	18cm	10cm	40cm	White
NG-910-C-45	18cm	10cm	45cm	White
NG-910-C-50	18cm	10cm	50cm	White
NG-910-C-55	18cm	10cm	55cm	White
NG-910-C-60	18cm	10cm	60cm	White
NG-910-D-30	20cm	10cm	30cm	White
NG-910-D-35	20cm	10cm	35cm	White
NG-910-D-40	20cm	10cm	40cm	White
NG-910-D-45	20cm	10cm	45cm	White
NG-910-D-50	20cm	10cm	50cm	White
NG-910-D-55	20cm	10cm	55cm	White
NG-910-D-60	20cm	10cm	60cm	White

Skin-Fix Donning Sleeve

Skin-Fix is to be donned on the residual limb before slipping into the socket. Due to the low friction design, donning of the socket becomes an easy and comfortable operation.

Then, the Skin-Fix can be pulled out through the valve easily.

Features and Benefits

- Low friction
- Long-life durability
- Simple application



Ordering Information

Part Number	Size	Upper Circumference	Lower Circumference	Length
NF011748	XX-Large	820mm	320mm	1200mm
NF011749	X-Large	820mm	320mm	1000mm
NF011750	Large	720mm	310mm	1000mm
NF011751	Medium	600mm	260mm	1000mm
NF011752	Small	460mm	260mm	1000mm
NF011753	X-Small	420mm	240mm	1000mm



Structural and Socket Components

Waterproof Components



Water
Resistant
Components

The blue water symbol indicates that a product or component is waterproof, has water resistant fasteners, and is suitable for occasional submersion in water. Please observe any product-specific caveats. Always rinse with fresh water and dry following exposure to salt water or chlorinated water.

The orange water symbol indicates that a product or component with the orange water symbol is water resistant with water resistant fasteners, making them suitable for use when there is the possibility of occasional contact with water. These are not suitable for full submersion. Always rinse with fresh water and dry following exposure to salt water or chlorinated water.

















Part	Number	Manufacturer	Description	Weight Limit
1*	NAAA210	TL	4-Hole Pyramid Adapter	160kg
2*	NAAA211	TL	4-Hole Female Adapter	160kg
3*	NAAA212	TL	4-Hole Rotatable Adapter - Note: This part number is for the 4 hole base plate only. It will take either NAAA214-01 or NAAA216-01, these must be ordered separately.	160kg
4*	NAAA214-01	TL	Rotatable Female Insert	160kg
5*	NAAA216-01	TL	Rotatable Male Pyramid Insert - Note: This part number is for the insert only. It can be used in either the 4 bolt adapter NAAA212 or the 3-Prong laminating adapter NAAASS237, these must be ordered separately.	160kg
6*	NAAA209	TL	4-Hole Single Offset Pyramid Adapter - Offset by 5mm in one direction only.	160kg
7*	NAAA208	TL	4-Hole Double Offset Pyramid Adapter - Offset by 5mm in two directions.	160kg
8*	NAAA100	TL	Adjustable Height Clamp Adapter - This clamp allows up to 25mm adjustment in height, with the two bolt clamp being sufficient to hold the position, unless there is likely to be any significant impact in the patient's gait, such as jumping or running.	160kg
9*	NAAA135	TL	Pylon with Integral Receiver - This 30mm pylon with integral female receiver can be used with either the NAAA100 or NAAA225 tube clamps, but at 420mm long, is suitable for most transtibial applications and can be cut down to suit.	160kg

*Note: The weight limit is 123kg for the NAAA aluminium components above for patients of K4 activity level.

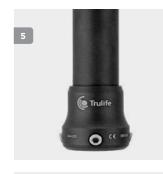
Manufacturer: TL = Trulife



















Aluminium 30mm Structural Components							
Part	Number	Manufacturer	Description	Weight Limit			
1*	NAAA221	TL	35mm Double-Ended Adapter	160kg			
2*	NAAA222	TL	45mm Double-Ended Adapter	160kg			
3*	NAAA223	TL	60mm Double-Ended Adapter	160kg			
4*	NAAA224	TL	75mm Double-Ended Adapter	160kg			
5*	NAAA200	TL	420mm Bonded Pylon	160kg			
6*	NAAA202	TL	420mm Aluminium Pylon Bonded to Male Adapter	160kg			
7*	NAAA225	TL	30mm Clamp Adapter	160kg			
8*	NAAA285	TL	Foot Pyramid - This foot adapter is specifically for use with the Seattle Lightfoot, Natural or SACH, though these now come with an adapter already fitted.	136kg			

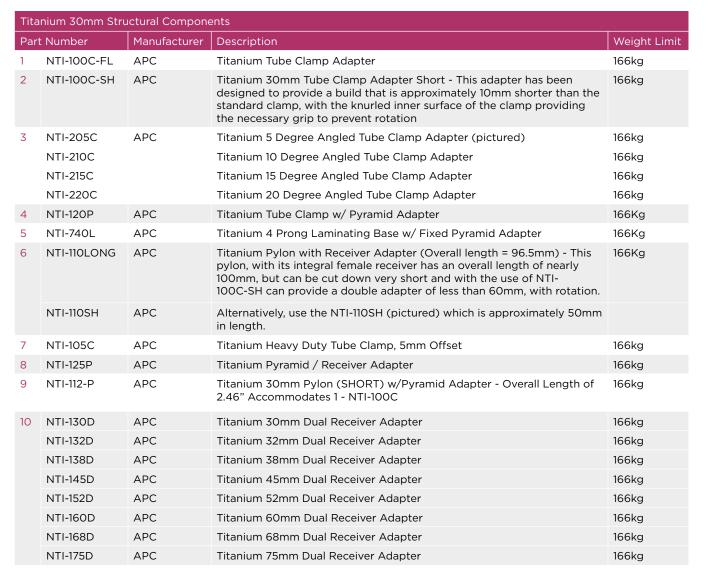
Stair	Stainless Steel 30mm Structural Components						
Part Number Manufacturer		Manufacturer	Description	Weight Limit			
1*	NAAASS237	TL	3-Prong Laminating Piece Stainless Steel - This part number is only for the adapter and can take either NAAA214-01 or NAA216-01, or any component with an M36 threaded top.	136kg			

*Note: The weight limit is 123kg for the NAAA aluminium components above for patients of K4 activity level.

Manufacturer: TL = Trulife

Structural and Socket Components - 30mm Titanium

Weight Limit Note: Please note that when ordering components from different ranges for the same limb build, the lowest rated component becomes the maximum weight limit.



Note: Whilst the components showing the blue water symbol are therefore waterproof, please note that these components do not have drainage slots.

Note: See pages 246-247 for the Mix and Match APC Alignment Adapters Component Build Height Information

Manufacturer: APC = American Prosthetic Components















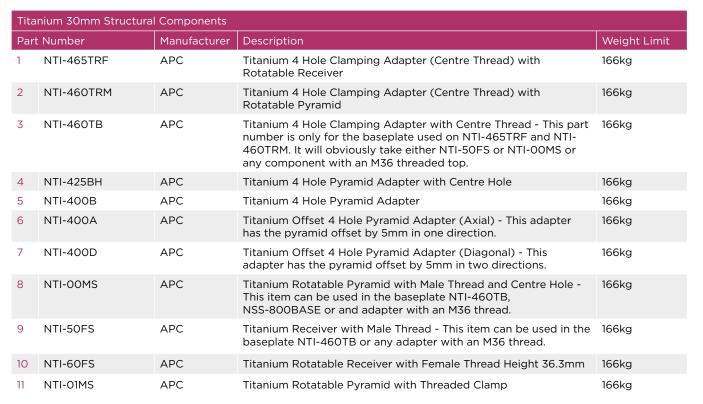






Structural and Socket Components - 30mm Titanium

Weight Limit Note: Please note that when ordering components from different ranges for the same limb build, the lowest rated component becomes the maximum weight limit.



Note: Whilst the components showing the blue water symbol are therefore waterproof, please note that these components do

Note: See pages 246-247 for the Mix and Match APC Alignment Adapters Component Build Height Information

Manufacturer: APC = American Prosthetic Components





















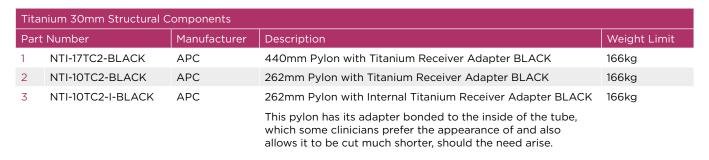


www.steepergroup.com

Structural and Socket Components -

30mm Titanium & Stainless Steel

Weight Limit Note: Please note that when ordering components from different ranges for the same limb build, the lowest rated component becomes the maximum weight limit.



Note: Whilst the components showing the blue water symbol are therefore waterproof, these components do not have drainage slots.

art	Number	Manufacturer	Description	Weight Limit
	NSS-800LM	APC	SS 3 Prong Adapter with Rotatable Pyramid	125kg
2	NSS-850LM	APC	SS 3 Prong Adapter with Rotatable Receiver	125kg
	NSS-800BASE	APC	SS 3 Prong Adapter Threaded with Female Thread This part number is only for the adapter, as used on NSS- 800LM and on NSS-850LM with their stainless steel pyramid and female receiver. It will take either NTI-50FS or NTI-00MS to provide a lighter build, or any component with an M36 threaded top.	125kg
5	NSS-50FS	APC	Stainless Steel Receiver with Male Thread This item can be used in the baseplate NTI-460TB or any adapter with an M36 thread.	136kg
1	NTI-420L	APC	Titanium Round 4-Hole Laminating Plate This simple 4.8mm thick lamination plate, with 4 M6 threaded holes, comes with 4 of each M6 x 20mm and M6 x 25mm water resistant screws and is ideal for laminate sockets, but can also be used on thermoplastic sockets, provided a flat surface can be achieved onto which a 4 hole adapter can be bolted.	166kg
5	NSS-01MS	APC	Stainless Steel Rotatable Pyramid with Threaded Clamp	136Kg
5	NSS-00MS	APC	Rotatable Pyramid with Male Thread	136kg
7	NTI-TF900SET	APC	Titanium Thermoplastic Socket Attachment Plate Set This two-piece socket attachment plate has been designed for use on thermoplastic sockets, to provide a flat mounting surface for any 4-hole adapter, but can be used on laminated sockets as well.	166Kg
3	NAL-TF900SET	APC	APC Aluminium Thermoplastic Socket Attachment Plate Set This two piece socket attachment plate has been designed for use on thermoplastic sockets, to provide a flat mounting surface for any 4 hole adapter, but can be used on laminated sockets as well.	100Kg
)	NAL-420L	APC	APC Aluminium Round 4-Hole Laminating Plate Threaded This simple aluminium plate, with 4 threaded holes, is ideal for use with laminate sockets, but can also be used on thermoplastic sockets, provided a flat surface can be achieved onto which a 4 hole adapter can be bolted.	100Kg

Note: These Stainless Steel components are not waterproof or water resistant.

Note: See pages 246-247 for the Mix and Match APC Alignment Adapters Component Build Height Information

Manufacturer: APC = American Prosthetic Components



















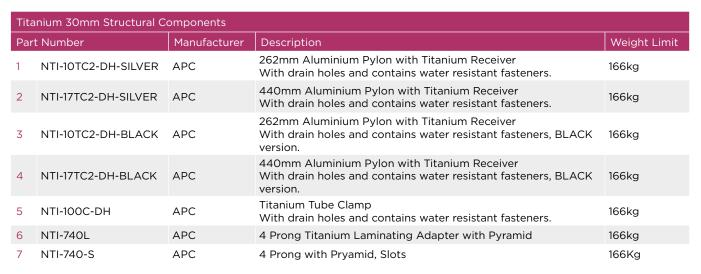






Structural and Socket Components - Waterproof with Drainage

Weight Limit Note: Please note that when ordering components from different ranges for the same limb build, the lowest rated component becomes the maximum weight limit.



Note: The drainage slots included ensure these components are ideal for use on shower limbs, or for any application wherever there is submersion in, or frequent contact with water.

Note: See pages 246-247 for the Mix and Match APC Alignment Adapters Component Build Height Information

Manufacturer: APC = American Prosthetic Components

















NTI-SL70-PF Sleeve System Rotatable Pyramid, Female Weight limit: 166kg



NTI-SL70-PM Sleeve System Rotatable Pyramid, Male Weight limit: 166kg

Part No.	Build Height	Combined Build Height	Approx. Weight	Combined Build Weight*		
NTI-100C-SH	39mm	F0	75g	150		
NTI-110SH	19mm	58mm	75g	150g		
Can be ordered as a complete build. Part No: NTI-110CL-SET						



NTI-100C-SH Tube Clamp Adapter, Short Weight limit: 166kg



NTI-110SH Tube Adapter, Short Weight limit: 166kg

3

Part No.	Build Height	Combined Build Height	Approx. Weight	Combined Build Weight*	
NTI-650-SLA-RM	21mm	77	113g	204g	
NTI-610-SLA-TF	16mm	37mm	91g		



NTI-650-SLA-RM Sleeve System Receiver, Male Dovetail Weight limit: 100kg

NTI-610-SLA-TF Sleeve System, Male Thread, Female Dovetail Weight limit: 100kg

4

Part No.	Build Height	Combined Build Height	Approx. Weight	Combined Build Weight*
NTI-50FS	13mm	36mm	54g	142a
NTI-60FS	23mm	3011111	88g	142g



NTI-5OFS Rotatable Receiver with Male Thread Weight limit: 166kg



NTI-60FS Rotatable Receiver with Female Thread Weight limit: 166kg

Part No.	Build Height	Combined Build Height	Approx. Weight	Combined Build Weight*	
NTI-SL75-RM	13mm	42mm	63g	15.40	
NTI-SL75-RF	29mm	42mm	91g	154g	



NTI-SL75-RM Sleeve System Rotatable Receiver, Male Weight limit: 166kg



NTI-SL75-RF Sleeve System Rotatable Receiver, Female Weight limit: 166kg

Part No.	Build Height	Combined Build Height	Approx. Weight	Combined Build Weight*
NTI-600-SLA-PM	7mm	F.F. 120 120	85g	207-
NTI-615-SLA-CF	48mm	55mm	118g	203g



NTI-600-SLA-PM Sleeve System Pyramid, Male Dovetail Weight limit: 100kg

NTI-615-SLA-CF Sleeve System Tube Clamp, Female Dovetail Weight limit: 100kg

*This is an approximate combined build weight.

Part No.	Build Height	Combined Build Height	Approx. Weight	Combined Build Weight*
NTI-SL70-PF	21mm	7.4	97g	1510
NTI-50FS	13mm	34mm	54a	151g



NTI-SL70-PF Sleeve System Rotatable Pyramid, Female Weight limit: 166kg



NTI-50FS Rotatable Receiver with Male Thread Weight limit: 166kg

Part No.	Build Height	Combined Build Height	Approx. Weight	Combined Build Weight*
NTI-600-SLA-PM	7mm	27	90g	101
NTI-610-SLA-TF	16mm	23mm	91g	181g



NTI-600-SLA-PM Sleeve System Pyramid, Male Dovetail Weight limit: 100kg

NTI-610-SLA-TF Sleeve System, Male Thread, Female Dovetail Weight limit: 100kg



Build Height	Combined Build Height	Approx. Weight	Combined Build Weight*
48mm	60,000	90g	207.
21mm	osimm	113g	203g
	Height 48mm	Height Build Height 48mm 69mm	Height Build Height Weight 48mm 90g 69mm





NTI-650-SLA-RM Sleeve System Receiver, Male Dovetail Weight limit: 100kg



Part No.	Build Height	Combined Build Height	Approx. Weight	Combined Build Weight*		
NTI-650-SLA-RM	21mm		113g			
NTI-610-SLA-TF	16mm	44mm	91g	323g		
NSS-800BASE	7mm		119g			
Note: The lowest rated component becomes the maximum weight limit of the build.						



NTI-650-SLA-RM Sleeve System Receiver, Male Dovetail Weight limit: 100kg

NTI-610-SLA-TF Sleeve System, Male Thread, Female Dovetail Weight limit: 100kg

NSS-800BASE Three-Legged Lamination Adapter Weight limit: 136kg



Part No.	Build Height	Combined Build Height	Approx. Weight	Combined Build Weight*	
NTI-600-SLA-PM	7mm		90g		
NTI-610-SLA-TF	16mm	30mm	91g	300g	
NSS-800BASE	7mm		119g		
Note: The lowest rated component becomes the maximum weight limit of the build.					



NTI-600-SLA-PM Sleeve System Pyramid, Male Dovetail Weight limit: 100kg

NTI-610-SLA-TF Sleeve System, Male Thread, Female Dovetail Weight limit: 100kg

NSS-800BASE Three-Legged Lamination Adapter Weight limit: 136kg

www.steepergroup.com

Structural and Socket Components -

30mm Heavy Duty Titanium and Stainless Steel

Weight Limit Note: Please note that when ordering components from different ranges for the same limb build, the lowest rated component becomes the maximum weight limit.

30r	30mm Heavy Duty Titanium Structural Components						
Par	Part Number Manuf		Description	Weight Limit			
1	NAAASMP450	TL	Socket Mounting Plate - includes expulsion valve insert and fabrication components. This lamination plate is supplied with an expulsion valve as standard, but can be used without, if required.	205kg			
2	NMA10A3/T	SF	Heavy Duty Socket Adapter	175kg			
3	NMA10A90/T	SF	Heavy Duty Socket Adapter	175kg			
4	NMA11A11/T	SF	Heavy Duty Tube Clamp Adapter	175kg			
5	NMA15A4/T225	SF	Heavy Duty 214mm Tube Adapter	175kg			
	NMA15A4/T445	SF	Heavy Duty 414mm Tube Adapter	175kg			
6	NMA10A42/T	SF	Heavy Duty Slide Adapter	175kg			


Note: The weight limit is 168kg for the heavy duty aluminium components above for patients of K4 activity level.

Manufacturer: TL= Trulife SF = Streifeneder



















Part	Number	Manufacturer	Description	Weight Limit
1	NHD-TTK-PA	СР	Transtibial Heavy Duty Kit with Pyramid Adapter (34mm Tube Adapter - 250mm length, 34mm Tube Clamp, 4-Hole Pyramid Adapter)	181kg
2	NHD-TFK-PA	СР	Transfemoral Heavy Duty Kit with Pyramid Adapter (34mm Tube Adapter - 430mm length, 34mm Tube Clamp, 4-Hole Pyramid Adapter)	181kg
3	NLP-RHD-S	СР	4-Hole Lamination Plate, Round, Heavy Duty, SS	181kg

















Structural and Socket Components - 30mm & 34mm Heavy Duty Titanium

Weight Limit Note: Please note that when ordering components from different ranges for the same limb build, the lowest rated component becomes the maximum weight limit.

30n	30mm & 34mm Heavy Duty Titanium Structural Components						
Par	Part Number Manufacturer		Description	Weight Limit			
1	NAAASMP450	TL	Socket Mounting Plate - includes expulsion valve insert and fabrication components. This lamination plate is supplied with an expulsion valve as standard, but can be used without, if required.	205kg			
2	NHD-425BH	APC	Heavy Duty Titanium 34mm Pyramid Adapter	227kg			
3	NHD-AL-PYLON	APC	34mm Aluminum Heavy Duty Pylon	227kg			

Note: The weight limit is 168kg for the heavy duty aluminium components above for patients of K4 activity level.

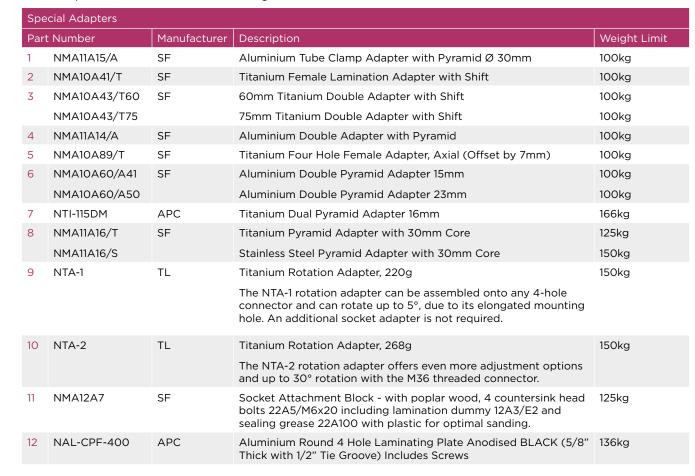
Manufacturer: TL = Trulife APC = American Prosthetic Components

34m	34mm Heavy Duty Titanium Structural Components						
Part	Number	Manufacturer	Description	Weight Limit			
1	NHD-100C	APC	Heavy Duty Titanium Tube Clamp	227kg			
2	NHD-110LONG	APC	Heavy Duty Titanium Receiver/Pylon Adapter - Long (82mm) Pylon	227kg			
3	NHD-105C	APC	Heavy Duty Titanium Tube Clamp with 5mm Offset	227kg			
4	NHD-132D	APC	Heavy Duty Titanium Dual Receiver Clamp	227kg			
5	NHD-740L	APC	Heavy Duty Titanium 4-Prong Lamination Pyramid	227kg			
6	NHD-100C-A	APC	Heavy Duty Tube Clamp with 30mm Receiver	227kg			

Manufacturer: APC = American Prosthetic Components

Structural and Socket Components - Special Adapters

Weight Limit Note: Please note that when ordering components from different ranges for the same limb build, the lowest rated component becomes the maximum weight limit.



Note: Whilst the components showing the blue water symbol are therefore waterproof, these components do not have drainage slots.

Manufacturer: SF= Streifeneder APC = American Prosthetic Components TL = Trulife

























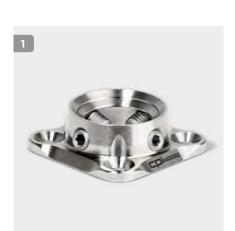
252


Structural and Socket Components - Titanium


Weight Limit Note: Please note that when ordering components from different ranges for the same limb build, the lowest rated component becomes the maximum weight limit.



Manufacturer: CP = College Park
























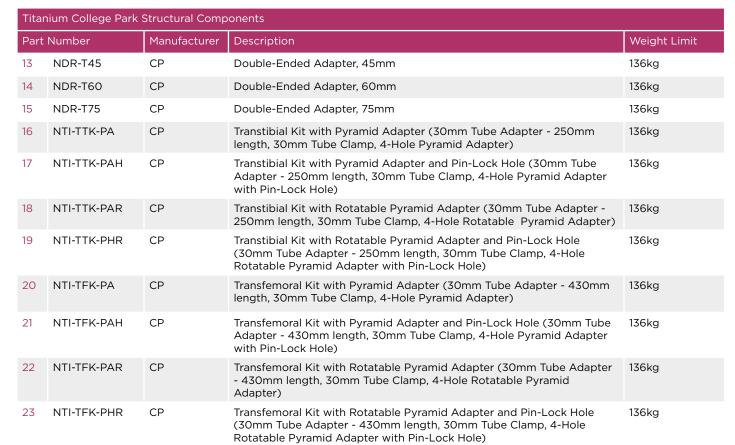



254 www.steepergroup.com

256

Structural and Socket Components - Titanium

Weight Limit Note: Please note that when ordering components from different ranges for the same limb build, the lowest rated component becomes the maximum weight limit.
























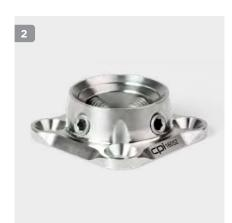


Structural and Socket Components - Stainless Steel

Weight Limit Note: Please note that when ordering components from different ranges for the same limb build, the lowest rated component becomes the maximum weight limit.
















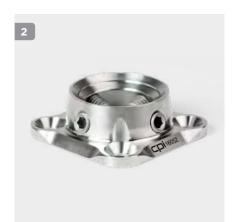


Structural and Socket Components - Heavy Duty

Weight Limit Note: Please note that when ordering components from different ranges for the same limb build, the lowest rated component becomes the maximum weight limit.

















Structural and Socket Components - Geriatric







Weight Limit Note: Please note that when ordering components from different ranges for the same limb build, the lowest rated component becomes the maximum weight limit.

Geri	Geriatric Titanium College Park Structural Components						
Part	Part Number Manufacturer		Description	Weight Limit			
12	NTC-T-2530	СР	Tube Clamp 25mm, 30mm adult receiver	75kg			
13	NTA-T300-2530	СР	Low-Profile Tube Adapter, 300mm length, 25mm diameter with 30mm adult receiver	75kg			
14	N2530K-PA	СР	25-30mm Kit with Adult Pyramid Adapter (25-30mm Tube Adapter - 300mm length, 25-30mm Tube Clamp, 4-Hole Adult Pyramid Adapter)	75kg			

Manufacturer: CP = College Park


262

Structural and Socket Components Lamination & Flexion Adapters


Weight Limit Note: Please note that when ordering components from different ranges for the same limb build, the lowest rated component becomes the maximum weight limit.

Part	Number	Manufacturer	Description	Weight Limit
	N3PA-AHR-T	СР	3-Prong Anchor, Adapter with Pin-Lock Hole, Rotatable	136kg
2	N3PA-RR-T	СР	3-Prong Anchor with Receiver, Rotatable	136kg
3	N4PA-AHR-T	СР	4-Prong Anchor, Adapter with Pin-Lock Hole, Rotatable	136kg
4	N4PA-RR-T	СР	4-Prong Anchor with Receiver, Rotatable	136kg
5	N4ESAH-T	СР	4-Ear Socket Adapter with Pin-Lock Hole	136kg
6	NTAH-T	СР	Threaded Adapter with Pin-Lock Hole	136kg
7	NTR-T	СР	Threaded Receiver	136kg
3	N4HLP-RHD-T	СР	4-Hole Lamination Plate, Round, Heavy-Duty	181kg
9	N4HTP-10-AHR-T	СР	4-Hole Threaded Flexion Plate, 10 Degrees, with Adapter With Pin-Lock Hole, Rotatable	136kg
0	N4HTP-10-RR-T	СР	4-Hole Threaded Flexion Plate, 10 Degrees, with Receiver, Rotatable	136kg























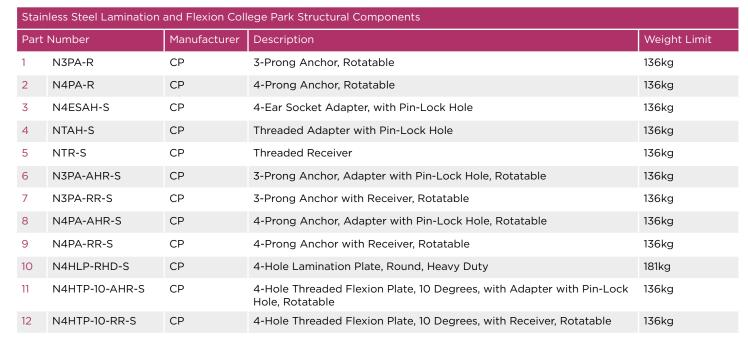




components

Structural and Socket Components Lamination & Flexion Adapters


Weight Limit Note: Please note that when ordering components from different ranges for the same limb build, the lowest rated component becomes the maximum weight limit.



























Structural and Socket Components Lamination & Flexion Adapters

Weight Limit Note: Please note that when ordering components from different ranges for the same limb build, the lowest rated component becomes the maximum weight limit.

Alur	Aluminium Lamination and Flexion Adapters				
Part Number		Manufacturer	Description	Weight Limit	
1	N4HLP-A	СР	4-Hole Lamination Plate, Square	136kg	
2	N4HLP-RT-A	СР	4-Hole Lamination Plate, Round, Threaded Hole	136kg	
3	N4HLP-RG-A	СР	4-Hole Lamination Plate, Round, Tie Groove	136kg	
4	N4HLP-RTG-A	СР	4-Hole Lamination Plate, Round, Threaded Hole, Tie Groove	136kg	
5	N4HLP-ST-A	СР	4-Hole Lamination Plate, Square, Threaded Hole	136kg	
6	N4HTP-10-A	СР	4-Hole Threaded Flexion Plate, 10 Degrees	136kg	













College Park- C100 Cylindrical Shuttle Lock

The C100 Cylindrical Shuttle Lock by College Park is used as a modular lock system for lower limb prosthesis users. It is made of high-strength durable nylon.

Lightweight with a secure fit, the release pin can be easily cut to the right length for the prosthesis. Supplied with two ratchet plunger pins in variety of lengths.

Features and Benefits

- Manufactured from high-strength and durable nylon
- Ratchet plunger pins are available in 5 sizes
- C100 Fabrication Kit available for ease of manufacture with the Shuttle Lock
- Designed for direct mounting with a 4-hole adapter
- Lightweight build, weighing 88g with the ratchet pin
- Rated to 136kg



C100 Fabrication Kit

The C100 Fabrication Kit provides the practitioner the ability to form adequate space for the lock to sit in.

Part Number

NC100-SLK-FAB

Features and Benefits

- Gives correct placement and formation of the release button hole
- Provides guides to drill an industry standard 36mm square 4-hole pattern for endo-components
- Can be used for multiple socket fabrication set-ups.

Ordering Information

C100 Cylindrical Shuttle Lock	Part Number
C100 Cylindrical Shuttle Lock Kit, with 16mm Pin	NC100-SLK-XS
C100 Cylindrical Shuttle Lock Kit, with 25mm Pin	NC100-SLK-S
C100 Cylindrical Shuttle Lock Kit, with 38mm Pin	NC100-SLK-STD
C100 Cylindrical Shuttle Lock Kit, with 51mm Pin	NC100-SLK-L
C100 Cylindrical Shuttle Lock Kit, with 64mm Pin	NC100-SLK-XL

Technical Information

Structural and Socket Components - Locking Systems

Function	Suspension	
Weight Limit	136kg	
Weight	88g (with pin)	
Mounting	4-hole adapter	
Pin Sizes	XS, S, STD, L, XL	
Build Height	24mm	
Warranty	2 years	

Spare Parts Ordering Information

Description	Size	Part Number	Additional Information
Shuttle Lock Ratchet Pin 2 pk	16mm	NRP-XS	
Shuttle Lock Ratchet Pin 2 pk,	25mm	NRP-S	
Shuttle Lock Ratchet Pin 2 pk	38mm	NRP-STD	Additional pair of ratchet pins
Shuttle Lock Ratchet Pin 2 pk	38mm	NRP-L	
Shuttle Lock Ratchet Pin 2 pk	64mm	NRP-XL	
Shuttle Lock Release Pin Kit	-	NSL-PPK	Replacement release pin for C100 Shuttle Lock
Shuttle Lock Fabrication Refill Kit	-	NSL-FRK	-
M6 x 25mm Fasteners, Qty 4	-	N4HFK-25	-
Titanium 4-Hole Pyramid Adapter, with Pin-Lock Hole	-	N4HPH-T	136kg Weight Limit*
Titanium 4-Hole Pyramid Adapter, Axial (Offset by 7mm)	-	N4HPA-AO-T	136kg Weight Limit*
Titanium 4-Hole Pyramid Adapter, Diagonal (Offset by 7mm)	-	N4HPA-DO-T	136kg Weight Limit*

Pin lengths

Pin Lengths	
XS	16mm
S	25mm
STD	38mm
L	51mm
XL	64mm



Compatible Components

Description	Manufacturer	Part Number	Additional Information
Titanium 4 Hole Pyramid Adapter with Centre Hole	APC	NTI-425BH	166kg weight limit*
Titanium Offset 4 Hole Pyramid Adapter (Axial)	APC	NTI-400A	166kg weight limit* This adapter has the pyramid offset by 5mm in one direction.
Titanium Offset 4 Hole Pyramid Adapter (Diagonal)	APC	NTI-400D	166kg weight limit* This adapter has the pyramid offset by 5mm in two directions.

Weight Limit - 136kg Nylon: *Please note that when ordering components from different ranges for the same build, the lowest rated component becomes the maximum weight limit of the build.

This water resistant lock from APC has a Derlin® body for use in laminating or thermoforming applications, with two pin options and an additional replacement pin length.





*Waterproof note: Following exposure to chlorinated water, rinse immediately with fresh water and dry.

Ordering Information

APC Endo-Lock	Part Number
APC Endo-Lock with 1.75" (44.5mm) Pin	
Can be used for laminated or thermoformed fabrication	NLOC-ENDO-1-75

Spare Parts Ordering Information

Description	Part Number
APC Endo-Lock Replacement Pin 1" (25.4mm)	NLOC-APC-1-00-PIN
APC Endo-Lock Replacement Pin 1.25" (31.75mm)	NLOC-APC-1-25-PIN
APC Endo-Lock Replacement Pin 1.75" (44.5mm)	NLOC-APC-1-75-PIN

Features and Benefits

- 166kg weight limit
- Includes 1 pin
- Can be used for laminated or thermoformed fabrication

Technical Information

Weight Limit	166kg
Weight	88g (with pin)
Warranty	2 years

Streifeneder Waterproof Shuttle-Lock

The Shuttle lock NMA15S2/W is characterised by its very small design and a high strength aluminium housing. Suitable for fresh, salt or even chlorinated water and manufactured in an excellent quality. The aluminium housing can be removed from the deep-drawing socket and used for the laminating socket. Processing is carried out using common deep-drawing or laminating methods.

Waterproof*



*Waterproof note: Following exposure to chlorinated water, rinse immediately with fresh water and dry.

Ordering Information

Waterproof Shuttle-Lock				
Part Number		Lock Type	Pin	Weight
1	NMA15S2/W	Shuttle-Lock	Rastered	90a

Spare Parts Ordering Information

See page 280 for a full list of Series 150 spare parts

Features and Benefits

- No body weight restriction because the lock is not a weight bearing component
- Activity level: 1 to 4
- Can be used for thermoplastic and laminated sockets
- Aluminium housing
- Mounting height: approx 23mm
- Waterproof*
- Incl. Lamination dummy NMA10S1/E6
- Incl. special sealing grease NMA22A100
- Twist-proof pin guide made of stainless steel
- Locking unit completely exchangeable







Streifeneder Locking Systems

The large choice of locking systems enables the technician to create a socket connection adapted to the patients' requirements. Every Streifeneder lock system unlocks under tensile load, which enables the patient to easily unlock the prosthesis even under tension, e.g. in a sitting position. A lockable mechanism is offered as an accessory for the clutch locks, which makes it easier for geriatric patients, in particular, to take off the prosthesis. The locking systems are differentiated by the locking type and housing design.



Series 100

The lock series 100 is made of synthetic material, which makes it lightweight and very small. It is suitable for users of any weight category. In connection with a socket attachment block NMA12A7(see page 252) the deviation of the socket gradient and the plumb line can easily be corrected.



www.steepergroup.com

Features and Benefits

- no body weight restriction because the lock is not a weight bearing component
- Activity level: 1 to 4 for NMA10S1 and NMA10S2
- Can be used for laminated sockets
- Plastic housing is temperature resistant up to 200 °C
- Locking unit is exchangable
- Replacement button extension available on page 280

Ordering Information

Lock Series 100				
Part Number		Pin	Weight	
1	NMA10S1	Clutch	95g	

Additional Parts Ordering Information

Housing Variants	Compatible with
NMA10S1/E1	NMA10S1

Spare Parts Ordering Information

See page 280 for a full list of Series 100 spare parts

Structural and Socket Components - Locking Systems

Series 150

The lock series 150 is characterised by its very small design and a high-strength aluminium housing. The aluminium housing can be removed from the deep-drawing socket and used for the laminating socket. Processing is carried out using common deep-drawing or laminating methods. In conjunction with a NMA12A3, NMA12A5 or NMA12A7 Socket Attachment Block, the deviation of the socket gradient and plumb line can be easily corrected.







Features and Benefits

- No body weight restriction because the lock is not a weight bearing component
- Includes 1 pin
- Activity level: 1 to 4 for NMA15S1 and NMA15S2
- Activity level: 1 to 3 for NMA15S3
- Can be used for thermoplastic and laminated sockets
- Aluminium housing
- Mounting height: approx 23 mm
- Clutch-Lock with "EasyClick" system: optimised pullin and release mechanism
- Twist-proof pin guide made of stainless steel
- Locking unit completely exchangeable

Ordering Information

Lock Series 150				
Part	Number	Pin	Weight	
1	NMA15S1	Clutch	95g	
2	NMA15S2	Ratchet	90g	
3	NMA15S3	Smooth	85g	

Additional Parts Ordering Information

Housing Variants	Compatible with
NMA15S1/E1	NMA15S1
NMA15S2/E1	NMA15S2
NMA15S3/E1	NMA15S3

Spare Parts Ordering Information

See page 280 for a full list of Series 150 spare parts













Features and Benefits

- Max. patient weight: 125kg
- Includes 1 pin & lamination disc
- Activity level: 1 to 4 for NMA20S1 and NMA20S2
- Activity level: 1 to 3 for NMA20S3
- Can be used for thermoplastic and laminated sockets
- Aluminium housing

Please note: For direct load transmission from lamination disc to different adapters use the countersunk screw NMA22A5/M6x40

- Clutch-Lock with "EasyClick" system: optimised pull-in and release mechanism light, flat construction
- Non-rotating lamination disc with multiform ring
- Continuous guide bushing made of stainless steel
- Distally with channel for planar connection of all socket adapters with 4-hole connection
- Easy cleaning and replacing of complete locking unit is possible without dismantling the prostheses
- With Lamination Disc NMA20S1/E5

Ordering Information

Lock Series 200				
Pai	rt Number	Lock Type	Pin	Weight
1	NMA20S1	Clutch-Lock	Clutch	198 g
2	NMA20S2	Shuttle-Lock	Ratchet	172 g
3	NMA20S3	Shuttle-Lock	Smooth	178 g

Spare Parts Ordering Information

See page 280 for a full list of Series 200 spare parts

Series 300

The latest weight-optimised lock series 300 from Streifeneder is made of wear-resistant plastic is very suitable for direct lamination or for complete exchange, if you utilise a lamination dummy NMA30S1/D56 - NMA30S1/D76.

Different lamination discs and socket adapters can be attached with 6 screws in the distal end of the socket.









Features and Benefits

- Max. body weight: 100 kg
- Activity level: 1 to 4 for NMA30S1 and NMA30S2
- Activity level: 1 to 3 for NMA30S3
- Build Height: 33mm
- Can be used for thermoplastic and laminated sockets
- Plastic housing is temperature resistant up to 200 °C
- Clutch-Lock with "EasyClick" system: optimised pullin and release mechanism
- Lightweight, weight-optimised construction made of plastic
- Multifunctionally applicable
- Continuous guide bushing, rotation secured, made of stainless steel
- Locking unit completely exchangeable
- Easy cleaning and replacing of complete locking unit is possible without dismantling the prostheses
- Incl. special sealing grease NMA22A100

Ordering Information

Lock Series 300				
Par	rt Number	Lock Type	Pin	Weight
1	NMA30S1	Clutch-Lock	Clutch	77g
2	NMA30S2	Shuttle-Lock	Ratchet	82g
3	NMA30S3	Shuttle-Lock	Smooth	80g

Additional Parts Ordering Information

Housing Va	riants	C	omp	atible wi	th		
NMA30S1/I	E1	Ν	30S1	Ì			
NMA30S2/	Έ1	Ν	30S2	2			
NMA30S3/	Έ1	Ν	30S	3			
Mini Lamin	ation Disc	Mater	ial	Eff. He	ight	Max	k Weight
NMA16A10		Titani	um	6mm		100	kg
Lamination	Anchor	Materi	al	Eff. Heig	ght	Max	Weight
NMA16A30		Titaniu	ım	6mm		75kg	9
Lam. Disc	Form / V	Veight	Ma	terial		unt. ght	Max Weight
NMA16A3	Ø 64 mm	n/45 g	Alu	ıminium	9m	m	150kg
NMA16A5	[] 52 mr	n/32 g	Alu	ıminium	9m	m	150kg

Spare Parts Ordering Information

See page 281 for a full list of Series 300 spare parts







Features and Benefits

- Max. patient weight: 125kg
- Activity level: 1 to 4 for NMA40S1 and NMA40S2
- Activity level: 1 to 3 for NMA40S3
- Mounting height: approx. 33 mm
- Can be used for thermoplastic and laminated sockets
- Aluminium housing

Please note: order press button extensions for geriatric patients or big sockets separately

- Clutch-Lock with "EasyClick" system: optimised pullin and release mechanism
- With socket adapter NMA10A21/S for laminating into the socket
- With lamination dummy NMA22A9
- · With distal adjustment core
- Easy cleaning and replacing of complete locking unit
- Incl. special sealing grease NMA22A100

Ordering Information

Lock Series 400				
Pa	rt Number	Lock Type	Pin	Weight
1	NMA40S1	Clutch-Lock	Clutch	158g
2	NMA40S2	Shuttle-Lock	Ratchet	147g
3	NMA40S3	Shuttle-Lock	Smooth	136g

Additional Parts Ordering Information

Lamination Anchor for Series 400 NMA10A21/S

Spare Parts Ordering Information

See page 281 for a full list of Series 400 spare parts

Series 500

The lock series 500 from Streifeneder offers a time-saving advantage when manufacturing thermoplastic sockets. Through the simple construction the housing will be completely enclosed by the socket material. The integrated cutting protection allows a fast and safe uncovering of the adjustment core.





Features and Benefits

- Max. patient weight: 125kg
- Clutch-Lock with "EasyClick" system: optimised pullin and release mechanism
- Housing with pull-in channel
- Mounting height: approx 37mm
- Activity level: 1 to 4
- Can be used for thermoplastic and laminated sockets
- Easy cleaning and replacing of complete locking unit is possible without dismantling the prostheses

Ordering Information

Lo	Lock Series 500				
Pa	rt Number	Lock Type	Pin	Weight	
1	NMA50S1	Clutch-Lock	Clutch	170g	
2	NMA50S2	Shuttle-Lock	Ratchet	162g	

Spare Parts Ordering Information

See page 281 for a full list of Series 500 spare parts

Replacement Pins				
Part Number	Length	Pin Type	Application	
NMA10S1/E335	35mm	Geared	Clutch-Lock	
NMA10S1/E350	50mm	Geared	Clutch-Lock	
NMA10S1/E365	65mm	Geared	Clutch-Lock	
NMA10S1/E385	85mm	Geared (L)	Clutch-Lock	
NMA10S2/E335	35mm	Rastered	Shuttle-Lock	
NMA10S2/E350	35mm	Rastered	Shuttle-Lock	
NMA10S2/E365	35mm	Rastered	Shuttle-Lock	
NMA10S3/E335	35mm	Plain	Easy-Lock	
NMA10S3/E350	50mm	Plain	Easy-Lock	
NMA10S3/F365	65mm	Plain	Fasy-Lock	

Replacement Lock Units			
Part Number	For Pin Type	Application	
NMA10S1/E2	Geared	Clutch-Lock	
NMA10S2/E2	Rastered	Shuttle-Lock	
NMA10S3/E2	Plain	Easy-Lock	
NMA10S2/WE2	Rastered	Shuttle-Lock	

L = Long	= Waterproo
L - Long	= - Waterproo

Vacuum-Valve	Description
NMA10S4/L	Left Thread
NMA10S4/R	Right Thread
NMA10S4/R	Right Thread

Replacement Push Button Extension				
Pa	Part Number Material Length			
1	NMA10S1/45	Plastic	45mm	
2	NMA10S1/70	Aluminium	70mm	
3	NMA10S1/85	Aluminium	85mm	







Series 100/150

Lamination Dummy for Series 100/150			
Part Number Description			
NMA10S1/E6	Shuttle and Easy Lock		
NMA10S1/E6L	Clutch-Lock (left-hand thread)		



Series 200

1. Lamination Disc for Series 200 (64mm)	
NMA20S1/E5	
2. Lamination Dummy for Series 200	

3. Deep-Drawing Adapter Ring NMA20S1/E53







Series 300

1. Lamination Dummy for Series 300		
Part Number	Description	
NMA30S1/E6	Shuttle and Easy Lock	
NMA30S1/E6L	Clutch-Lock(left-hand thread)	

2. Lamination Dummy	
Part Number	Description
NMA22A13	Replacement part for Lam. disc NMA16A3 & NMA16A5

3. Lamination Dummy		
Part Number	For Lock	Diameter (Ø) / Mat.
30S1/D56	30S2, 30S3	56 mm / POM
30S1/AD56	30S2, 30S3	56 mm / Aluminium
30S1/AD66	30S1, 30S2, 30S3	66 mm / Aluminium
30S1/AD76	30S1, 30S2, 30S3	76 mm / Aluminium

4. Hopper		
Part Number	For Lock	Diameter (Ø)
30S1/E56	30S2, 30S3	56 mm
30S1/E66	30S1, 30S2, 30S3	66 mm
30S1/E76	30S1, 30S2, 30S3	76 mm

Sealing Disc			
Part Number	Weight	Material	
NMA30S4/D	10 g	Silicone	

Sealing Plunger for Series 300

NMA30S4/P







Series 400

Lamination Dummy for Series 400
NMA22A9

Series 500

Lamination Dummy for Series 500			
Part Number	Description		
NMA50S1/E5	Shuttle and Easy Lock		
NMA50S1/E5L	Clutch-Lock	k (left-har	nd thread)
Sealing Plunger			
Part Number	Weight		Material
NMA50S4/P	30 g		POM black
	Ansieredy B	2	

Waterproof Shuttle-Lock

Lamination Dummy			
Part Number	Description		
NMA10S1/E6	Shuttle and Easy Lock		

Replacement Lock Unit for Waterproof Shuttle-Lock NMA10S2/WE2

Suitable for both transtibial and transfemoral applications, the system is ideal for quickly disconnecting the prosthetic foot to make dressing easier, or allowing the same limb to be worn with feet set to varied heel heights without the need to change footwear.

Waterproof*



*Waterproof note: Following exposure to chlorinated water, rinse immediately with fresh water and dry.

Features and Benefits

- 150kg weight Limit**
- Quickly exchange feet whilst keeping the same socket, and maintaining optimal alignment of
- Change sockets whilst keeping limb builds intact
- Designed to be used with industry standard 30mm
- Greater flexibility when dressing such as removing
- Waterproof in fresh water, sea water and chlorinated water with appropriate care*
- Less baggage users can pack their activity specific prosthesis without having to pack the entire limb
- Safety button ensures secure connection from the first step
- Orange wheel colour available



Ordering Information

Please note: These devices do not have a trial period as standard. If you wish to discuss the Xtend Connect please contact your local product manager for advice prior to placing your order.

Impact Level Descriptions

Low: Daily activities include mostly level ground walking, moving around in the home and the community.

Moderate: Daily activities include up to unlimited walking, climbing stairs and occasional moderate lifting (this does not include running).

High: Daily activities include fast walking, jogging, running, lifting heavy objects and/or recreational sports.

Xtend Connect Components			
Part Number Descript		Description	Weight Limit
1	NA100-Q30-150	Quick Fit Unit, Tube Clamp 30 mm (Black)	150kg
2	NA100-Q4-150	Quick Fit Unit, 4-Hole Adapter (Black)	150kg
3	NA100-QF-150	Quick Fit Unit, Female Pyramid Adapter (Black)	150kg
4	NA100-QP-150	Quick Fit Unit, M36 Threaded Device (Black)	150kg
5	NA100-BF-150	Base Unit with Female Pyramid Receiver	150kg
6	NA100-BM-150	Base Unit with Male Pyramid Adapter	150kg
7	NA100-B30-150	Base Unit with 30 mm Tube	150kg

Note: For Orange wheel colour add '-O' suffix to part numbers in items 1-4

Quick Fit Units

Product Specification

Material	Stainless Steel	Activity Level	K3 - K4**
Weight Limit**	150 kg	Warranty	2 Years

^{**}For activities reaching K4 levels, patient weight is limited at 100kg

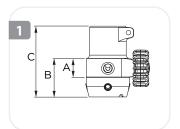
INTERACTIVE

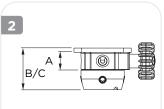
Lindhe Xtend Connect Configurator

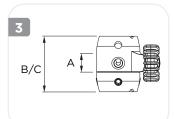
Use the Xtend Connect component selection tool to ensure the most effective combination is selected.

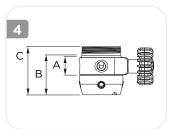


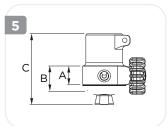


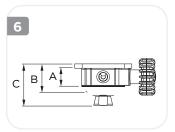


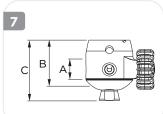


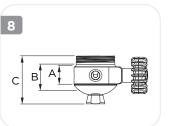


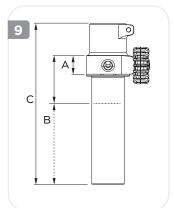


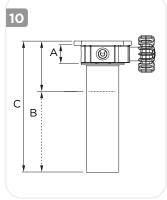


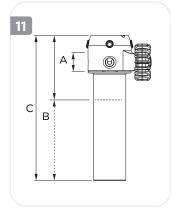


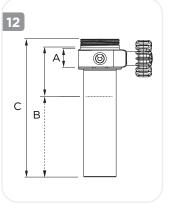














Xtend Connect Build Dimensions

A) Functional Height (mm) B) Effective Height (mm) C) Total Height (mm) D) Effective Weight (g) E) Total Weight (g)

	Combination	Description	А	В	С	D	Е
1	NA100-Q30-150 & NA100-BF-150	Xtend Connect Quick Fit Unit, tube clamp 30mm & Xtend Connect Base Unit, Female Pyramid Adapter	19mm	36mm	66mm	208g	330g
2	NA100-Q4-150 & NA100-BF-150	Xtend Connect Quick Fit Unit, 4-hole adapter & Xtend Connect Base Unit, Female Pyramid Adapter	19mm	39mm	39mm	208g	314g
3	NA100-QF-150 & NA100-BF-150	Xtend Connect Quick Fit Unit, female pyramid adapter & Xtend Connect Base Unit, Female Pyramid Adapter	19mm	52mm	52mm	208g	303g
4	NA100-QP-150 & NA100-BF-150	Xtend Connect Quick Fit Unit, M36 Threaded Device & Xtend Connect Base Unit, Female Pyramid Adapter	19mm	37mm	44mm	208g	299g
5	NA100-Q30-150 & NA100-BM-150	Xtend Connect Quick Fit Unit, tube clamp 30mm & Xtend Connect Base Unit, Male Pyramid Adapter	19mm	23mm	66mm	208g	299g
6	NA100-Q4-150 & NA100-BM-150	Xtend Connect Quick Fit Unit, 4-hole adapter & Xtend Connect Base Unit, Male Pyramid Adapter	19mm	26mm	39mm	208g	314g
7	NA100-QF-150 & NA100-BM-150	Xtend Connect Quick Fit Unit, female pyramid adapter & Xtend Connect Base Unit, Male Pyramid Adapter	19mm	39mm	52mm	208g	279g
8	NA100-QP-150 & NA100-BM-150	Xtend Connect Quick Fit Unit, M36 Threaded Device & Xtend Connect Base Unit, Male Pyramid Adapter	19mm	24mm	44mm	208g	274g
9	NA100-Q30-150 & NA100-B30-150	Xtend Connect Quick Fit Unit, tube clamp 30mm & Base Unit with 30 mm Tube	19mm	49- 149mm*	179mm	208g	490g*
10	NA100-Q4-150 & NA100-B30-150	Xtend Connect Quick Fit Unit, 4-hole adapter & Base Unit with 30 mm Tube	19mm	52- 152mm*	152mm	208g	519g*
11	NA100-QF-150 & NA100-B30-150	Xtend Connect Quick Fit Unit, female pyramid adapter & Base Unit with 30 mm Tube	19mm	65- 165mm*	165mm	208g	514g*
12	NA100-QP-150 & NA100-B30-150	Xtend Connect Quick Fit Unit, M36 Threaded Device & Base Unit with 30 mm Tube	19mm	51- 151mm*	165mm	208g	470g*

^{*}B30: Adaptable effective height and weight as tube can be cut off with up to 100mm.



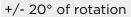
Torsion Adapters

Torsion Adapters from College Park allow smooth transverse rotation of a patient's limb build. Users can twist and turn with ease allowing a maximum of 20° of both internal and external rotation. Reducing stress and force on the patients' socket and residual limb. Available in a choice of titanium and aluminium or stainless steel. These versatile and durable components can be easily adjusted by prosthetists to improve user comfort when walking and participating in sporting activities.

Features and Benefits

- With +/- 20° of rotation, the additional movement benefits a wide range of users, increasing comfort and allowing for a more natural feeling when turning.
- This adapter is suitable for low to high impact activities.
- The torsion adapter's resistance can be easily adjusted by a prosthetist using a 4mm Allen Key
- A variety of attachment options including male to female pyramid adapter







Easily adjust resistance



Ordering Information

Impact Level Descriptions

Low: Daily activities include mostly level ground walking, moving around in the home and the community.

Medium: Daily activities include up to unlimited walking, climbing stairs and occasional moderate lifting (this does not include running).

High: Daily activities include fast walking, jogging, running, lifting heavy objects and/or recreational sports.

Torsion Adapters				
Part Number	Description	Material	Weight Limit	
NTOR-PAPR-T	Pyramid Adapter to Pyramid Receiver	Titanium	150kg	
NTOR-TCPR-T	30mm Tube Clamp to Pyramid Receiver	Stainless Steel	136kg	
NTOR-T275-30	30mm Tube Adapter, 275mm	Titanium (receiver), Aluminium (tube)	136kg	
NTOR-T455-30	30mm Tube Adapter, 455mm	Titanium (receiver), Aluminium (tube)	136kg	
NTOR-T275-34	34mm Tube Adapter, 275mm	Titanium (receiver), Aluminium (tube)	150kg	
NTOR-T455-34	34mm Tube Adapter, 455mm	Titanium (receiver), Aluminium (tube)	150kg	

Technical Information











Structural and Socket Components

College Park - Torsion Adapters



Build Height 43mm 47mm 275mm 455mm 275mm 455mm Min. Build Height 43mm 47mm 83mm 83mm 79mm 79mm Weight of Unit 393g 432g 567g 670g 569g 685g Patient Weight Limit 150kg 136kg 136kg 150kg 150kg Axial Rotation +/- 20° +/- 20° +/- 20° +/- 20° +/- 20° Activity Level K1-K4 K1-K4 K1-K4 K1-K4 K1-K4 K1-K4							
Material Intanium Stainless Steel Aluminium (tube) Aluminium (tube)		NTOR-PAPR-T	NTOR-TCPR-T	NTOR-T275-30	NTOR-T455-30	NTOR-T275-34	NTOR-T455-34
Min. Build Height 43mm 47mm 83mm 83mm 79mm 79mm Weight of Unit 393g 432g 567g 670g 569g 685g Patient Weight Limit 150kg 136kg 136kg 136kg 150kg 150kg Axial Rotation +/- 20° +/- 20° +/- 20° +/- 20° Activity Level K1-K4 K1-K4 K1-K4 K1-K4 K1-K4 K1-K4	Material	Titanium	Stainless Steel		• • • • • • • • • • • • • • • • • • • •	, ,,	, ,
Weight of Unit 393g 432g 567g 670g 569g 685g Patient Weight Limit 150kg 136kg 136kg 136kg 150kg 150kg Axial Rotation +/- 20° +/- 20° +/- 20° +/- 20° +/- 20° Activity Level K1-K4 K1-K4 K1-K4 K1-K4 K1-K4 K1-K4	Build Height	43mm	47mm	275mm	455mm	275mm	455mm
Patient Weight Limit 150kg 136kg 136kg 136kg 150kg 150kg Axial Rotation +/- 20° +/- 20° +/- 20° +/- 20° Activity Level K1-K4 K1-K4 K1-K4 K1-K4 K1-K4 K1-K4	Min. Build Height	43mm	47mm	83mm	83mm	79mm	79mm
Axial Rotation +/- 20° +/- 20° +/- 20° +/- 20° +/- 20° +/- 20° Activity Level K1-K4 K1-K4 K1-K4 K1-K4 K1-K4 K1-K4	Weight of Unit	393g	432g	567g	670g	569g	685g
Activity Level K1-K4 K1-K4 K1-K4 K1-K4 K1-K4 K1-K4	Patient Weight Limit	150kg	136kg	136kg	136kg	150kg	150kg
	Axial Rotation	+/- 20°	+/- 20°	+/- 20°	+/- 20°	+/- 20°	+/- 20°
Warranty 2 Years 2 Years 2 Years 2 Years 2 Years	Activity Level	K1-K4	K1-K4	K1-K4	K1-K4	K1-K4	K1-K4
	Warranty	2 Years	2 Years	2 Years	2 Years	2 Years	2 Years

The RevoFit2 has a high-power dial with a 4:1 mechanical advantage that can be used on any lamination type. It incorporates fatigueresistant Spectra Lace and low-friction Teflon tubing to withstand the forces and repetitive stress found in an adjustable socket.

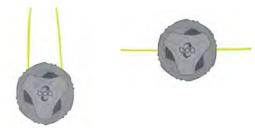
Waterproof*



*Waterproof note: Following exposure to chlorinated water, rinse immediately with fresh water and dry.



RevoFit2 incorporates both configurations as shown:



Features and Benefits

- The ease of releasing tension from the system allows for rapid donning and doffing for bulbous residual limb ends or large volume fluctuations
- Micro/macro adjustments provide 1mm of movement for compression, and can adjust for up to 10ply of
- Dial can be mounted to accommodate the patient's functional needs and is easily adjustable through clothes or during activity
- Offers patients the ability to don whilst seated
- Uses strong and fatigue-resistant Spectra Lace
- Low-friction Teflon tubing supplied
- Waterproof system, making it ideal for use in a swimming or bathing prosthesis
- Rated to 100kg loading. For a higher load, a second system can be employed to share excess weight across multiple systems





4:1 mechanical advantage

Numerous dial mounting options

Ordering Information

Description	Part Number
RevoFit2 Lamination Kit	NCMPK2000-320-05

Service Parts Ordering Information

Description	Part Number
Re-lacing Pack	NCMPK0060-000-10
Replacement Dial & Lace Pack	NCMRP0100-320-05
RevoFit Bulk Spectra Lace	NCMLOK014
Bulk Tubing and Sheathing	NCMPK0080-000-10
Dummy with Silicone Overmold	NCMPK2000-000-05

Structural and Socket Components - Click Medical - RevoFit2™

RevoFit2™ Diagnostic Kit

The RevoFit2 diagnostic kit allows socket adjustment early on in development stages. This kit can be easily applied to diagnostic sockets after their successful initial fitting.



Features and Benefits

- User can influence the location of the dial during fitting to ensure it is within easy reach or hidden beneath clothing
- Designed to be added after a diagnostic socket has been produced and the initial socket fitting has taken place, for easy and simple fabrication
- Introducing the kit at socket stage allows flexibility in socket design and configuration of compression
- Multiple kits can can be applied to the same socket based on the user's needs

Ordering Information

Description	Part Number
RevoFit2 Diagnostic Kit	NCMPK2150-320-05

Service Parts Ordering Information

Description	Part Number
Re-lacing Pack	NCMPK0060-000-10
Replacement Dial & Lace Pack	NCMRP0100-320-05
RevoFit Bulk Spectra Lace	NCMLOK014

Service Parts Information

Parts	Details
RevoFit Re-lacing Pack	Includes: 2.1m of RevoFit Spectra Lace (capable of supporting 226kg), Lace Feeder Tool, and T6 Tool. Replacing lace every 6 months or at sign of abrasion is recommended.
RevoFit Replacement Dial & Lace Pack	Includes: RevoFit2 Dial, 2.1m of RevoFit Lace (capable of supporting 226kg), Lace Feeder Tool, and T6 Tool. Replacing lace at time of dial replacement is recommended.
RevoFit Bulk Spectra Lace	10m of RevoFit Spectra Lace

The RevoLock Lanyard by Click Medical adjusts tension within the socket to maintain proper suspension, through 2:1 mechanical leverage which balances speed of winding with power. It automatically aligns the limb in the socket, allowing patients to easily draw their limb into the socket and avoid pin lock frustrations.

The dial allows tension to be adjusted under clothing throughout the day, maintaining proper suspension as volume fluctuates. Whilst drawing the liner into the socket, the lanyard cord is neatly stored inside the dial which can be located anywhere on the socket to allow for easy reach.

Waterproof*



*Waterproof note: Following exposure to chlorinated water, rinse immediately with fresh water and dry.



Features and Benefits

- Adjustable tension reduces pistoning
- Serves as both a diagnostic and definitive socket kit
- Eliminates air transfer with distal air lock design
- Offers patients the ability to don whilst seated
- Uses strong and fatigue resistant Spectra Lace
- High lanyard tension with 2:1 mechanical advantage
- Waterproof system, making it ideal for use in a swimming or bathing prosthesis
- Rated to 150kg loading
- Compatible with multiple RevoFit systems
- Maximum travel of 55cm between distal end of socket and end of the lanyard







Numerous dial mounting options

Ordering Information

Description	Part Number
RevoLock Lanyard Kit	NCMPK3000-220-05

Service Parts Ordering Information

Description	Part Number
Lower Extremity Threaded Insert (10mm)	NCMRP3002-000-05
Upper Extremity Threaded Insert (6mm)	NCMRP3003-000-05
RevoLock Re-lacing Pack	NCMRP3001-000-05
RevoLock Replacement Dial & Lace Pack	NCMRP3000-220-05
RevoLock Bulk Lace	NCMLOK020
RevoLock Dummy	NCMPK3001

Service Parts Information

Parts	Details
RevoLock Re-lacing Pack	Includes: 1.2m of RevoFit Spectra Lace (capable of supporting 136kg), Lace Feeder Tool, and T6 Tool. Replacing lace every 6 months or at sign of abrasion is recommended.
RevoLock Replacement Dial & Lace Pack	Includes: RevoFit2 Dial, 1.2m of RevoFit Lace (capable of supporting 136kg), Lace Feeder Tool, and T6 Tool. Replacing lace at time of dial replacement is recommended. Dial snaps into laminated base plate.
RevoFit Bulk Spectra Lace	10m of RevoFit Spectra Lace

Technical Information

Build Height	24mm
User Weight Limit	125kg
Thread Options	M6/M10

QuickFit™ Lacers

The Click Medical QuickFit Lacers are suitable for both prosthetic and orthotic applications, with low-profile lace guides to quickly dial in fit. Using the easy grip Boa dial, users can easily achieve uniform compression with a one-handed twist to adjust fit in seconds throughout the day. The kits are available in four ready-to-install sizes, which can then be easily replaced on devices without the need to remove the rivets or refabricate.



Features and Benefits

· One-Hand, Micro-Adjustment

Uniform compression is easily achieved with a onehanded twist of the easy grip dials, allowing patients with limited fine motor skills to adjust fit in seconds throughout the day

• Pre-Laced System

Kit choice and fabrication is made simple with four ready-to-install sizes

Easily Replaceable Components

Easily replace the dial and lace, with no need to remove rivets or re-fabricate device

· Proximal to Distal Tension Pull

Even-tension pull proximal to distal means no need to manually redistribute tension as with traditional lacing. Nylon-coated steel lace is low friction and high strength

Rivet On

With double-cap press-fit steel QuickFit rivets, these are retrofittable to other systems and easy to install with the QuickFit Tool, along with durable, low-profile lace guides



Structural and Socket Components - Click Medical - RevoFit

Ordering Information

Order No.	Size	Details
NCMOK0180-130-05	X-Small*	Supplied with a low-profile dial, lace and 4 guides. Rivets sold separately. Designed for paediatric footwear size 35 EU/2 UK and smaller.
NCMOK0200-130-05	Small*	Supplied with a low-profile dial, lace and 6 guides. Rivets sold separately. Designed for footwear size 41 EU/7 UK and smaller.
NCMOK0220-130-05	Medium*	Supplied with a low-profile dial, lace and 8 guides. Rivets sold separately. Designed for footwear size 42 EU/8 UK and larger.
NCMOK0240-230-05	Large*	Designed for AFOs and above the ankle boots. Comes with a dial capable of more power, lace and 10 guides. Rivets sold separately.
NCMOK0260-130-05	QuickFit Lacer Starter Kit	Includes everything required to start using QuickFit Lacers: 10 QuickFit Lacers (2 x X-Small, 4 x Small, 4 x Medium), QuickFit Tool and 100 pack of rivets.

^{*}Note: Lacers are sold individually. One pair of footwear requires two kits (one per shoe).

Service Parts Ordering Information

Order No.	Product	Details
NCMSP1040	QuickFit Rivets 100 Pack	Available in packs of 100. Rivet pack is required to install any QuickFit Lacer Kit, as they are not included within the kits.
NCMRP0200-130-05	QuickFit XS/SM/ MD Dial & Lace Replacement Kits	Includes QuickFit Dial and QuickFit Lace suitable for X-Small, Small, and Medium installations.
NCMRP0200-230-05	QuickFit LG Dial & Lace Replacement Kits	Includes QuickFit Dial and QuickFit Lace suitable for Large installations.
NCMLOK019	Bulk Lace Kit	10m of QuickFit nylon-coated steel lace. Note: Information on bulk ordering QuickFit Lacers and rivets available - please contact your local Product Manager.
NCMOK0165-230	QuickFit Releasing Lacer, Large	Adds opening functionality to our QuickFit Lacer by adding releasing guides to one side so that the system can fully open like a door for easy donning.

QuickFit™ Strap and Buckle

The Click Medical QuickFit Strap and Buckle are an easy to use fastening solution, allowing for micro-adjustments throughout the day. Each 'click' of the dial decreases strap length by 1mm increments, empowering patients to control comfort for the perfect fit everytime.

The strap is prefabricated, durable, and can be installed in minutes along with the QuickFit buckle. The buckle fastens through a selflocating magnet, providing additional strength and ease of use for those with limited manual dexterity.

QuickFit Strap Features and Benefits

Micro-Adjustable

Empower patients to quickly and easily control fit and comfort throughout the day. Each "click" of the dial decreases the strap length by 1mm for the perfect fit every time

Improved Outcomes

Providing reliable adjustability to optimise fit improves the efficiency of a correctly fitting device

Reliable Function

QuickFit Straps are prefabricated, durable, and can be installed in minutes

QuickFit Buckle Features and Benefits

High Durability The QuickFit Buckle design prevents the effects of wear and tear experienced with hook and loop

Self-Locating Buckle

Powerful magnetic buckle clicks itself into place and holds strong throughout the day, promoting ease of use for those with limited manual dexterity or visual impairment

Opening and closing can be easily performed with



Structural and Socket Components - Click Medical - RevoFit

Ordering Information

Product	Size (Width)	Order No.	Details
QuickFit Strap	1.5" / 3.8cm	NCMOK1410-130-05	 Hook and loop closure 10cm of adjustable travel Usable strap length: Max = 75cm, Min = 20cm Cut to size
QuickFit Buckle	1.5" / 3.8cm	NCMOK1415-000-05	 Easily added on to the QuickFit Strap Adds 10cm to strap usable length Cut to size 5mm profile 70kg holding capacity

Structural and Socket Components - Suction Valves

Aria Valves

Designed specifically for use in transtibial suction sockets of any type, these auto expulsion valves are fairly small, at 22mm diameter and have a low profile. They are best installed using the M10 threaded housing/dummy to drape or laminate over, or they can be retro-fitted into an existing socket by drilling and tapping out the socket material. The Plus version has a push button to release the suction, making it ideal for use with a suction seal liner, such as the 4Seal, whereas the other option has no button, but is fine for use on a suction sleeve system.

Part	Number	Description
1 NCA200-AV Aria Valve - Includes threaded housing (Image shows all black imperial components)		Aria Valve - Includes threaded housing (Image shows all black imperial components)
	NCA200-AVM	Aria Valve - Includes threaded housing (Image shows black/grey metric components)
2	NCA200-AVP	Aria Valve Plus - Includes threaded housing - with push button components (Image shows all black imperial)
	NCA200-AVPM	Aria Valve Plus - Includes threaded housing - with push button (Image shows black/grey metric components)
3 NCA300-HYV Aria Hybrid Valve - for all elevated vacuum applications. Features a built in barb attachment (internal check valve) for connection to any vacuum pump system.		Aria Hybrid Valve - for all elevated vacuum applications. Features a built in barb attachment (with internal check valve) for connection to any vacuum pump system.
4	NCA100-AK	Aria AK Valve Auto Expulsion (Including Grip Key)
5	NCA-100-MV	Aria Universal Mini Valve
6	NCA300-B90	90-Degree Stainless Steel Barb
7	NCA300-AVT	Aria Valve Tool - this allows a valve to be screwed in or out, even when mounted in a recess and the other end is for removing the valve caps.
8	NCA300-ASBM	Aria Safety Barb- features a 90 degree swivel fitting and an internal 1-way safety valve to prevent loss of vacuum in the case of hose disconnect or pump/hose malfunction.
		This part number is for the metric thread.

Pee Wee Valve SI

This small, manually operated valve has a high air flow capacity. Its low profile design, at only 14.2mm diameter and 6.3mm high, makes it suitable for both lower and upper limb applications. It can be retro-installed by drilling and tapping through the socket. A threaded housing is also available to allow it to be used in soft thermoplastic sockets. Threaded housing NPA-PWSI-H.

Part Number		Description
9	NPA-PWSI	Pee Wee Valve SI
	NPA-PWSI-H	Threaded Housing

Lyn Valve BK /BK2

These valves are similar to the Aria Valves, but in white and with a slightly slower airflow rate. The BK functions in the same way as the Aria Valve and the BK2 functions like the Aria Valve Plus.

Part Number		Description
10	NPA0202M	Lyn Valve BK2 Metric Thread
	NPA0222M	Threaded Housing
	NPA0200M	Lyn Valve BK Metric Thread

RV Slic

This auto expulsion valve allows air to be evacuated through it when closed, by simply sliding the button to one side, in any direction, the valve opens and remains open until the button is slid back into the centre, with an audible click to indicate that the valve is then closed. It can be used with any socket material, on transfemoral or transtibial sockets designed to be used with suction seal type liners.

Part	t Number	Description
11	NPA0400	Lyn Valve RV Slide























Structural and Socket Components

Suction Valves and Exoskeletal Components

High Vac Barb/HV Socket Port

Designed for use with vacuum systems, the High Vac Barb can be retro-installed by drilling and tapping through the socket, or by using the Pee Wee threaded housing NPA-PWSI-H. The top section swivels in the housing and there is an integral valve to prevent sudden loss of suction should the vacuum system fail in some way. For transfemoral applications the HV Socket Port can be included to enable the socket to be donned more easily, since with the plug removed a large volume of air can be expelled quickly, or a donning sleeve can be used and the plug then refitted to provide a secure seal.

Par	t Number	Description
1	NPA0089	High Vac Socket Port
1	NPA0090	High Vac Barb

Available as either an auto or manual expulsion valve, these large diameter valves are suitable for transfemoral applications, especially when used in conjunction with suction seal liners. With the valve removed from its housing, the patient is able to expel the air quickly and see how well they have donned the socket. The valve has no holes that may become blocked, or trap the skin, when not used with a liner.

Part Number		Description
2	NPA0002	Lyn Valve RV/Auto Expulsion
	NPA0300	Lyn Valve RV/Manual Expulsion

	GLP Standard Valve The standard valve lets air flow out when the button is pressed.				
Part Number		Description			
3	NF008001	GLP Standard Valve, complete with valve housing.			

GLP Rubber Valve The rubber valves snap in place and are a simple alternative for prostheses with flexible inner sockets.			
Part Number	Description		
4 NF008111	GLP Rubber Valve, complete with valve housing.		

Flat Rubber Valve The flat rubber valve can be pushed into an aperture cut into the socket, or into the NE-VO1 housing. It provides a simple

alternative for prostheses, whatever the socket material.

Description Part Number 5 NV02 Flat Rubber Valve, with thumb flap, without valve ring. Inside diameter 24mm. Valve Ring 6 NE-V01

Trulife Seattle Lamination Blocks			
Part	: Number	Description	Weight Limit
7	NSAB310	Seattle Ankle Block, Standard - designed for use with Seattle Lightfoot ² NSLF195/198.	136kg
8	NSAB320	Seattle Ankle Block, Low Profile - designed for exoskeletal setup of the Seattle Natural foot models (NSNF160/163/170/173) and Seattle SACH foot models NSCH110/113/120/123.	102kg

	Wooden Attachment Blocks For better connection with laminate and for easier sanding.		
Par	t Number	Description	
9	NMA12A7	Socket Attachment Block - with poplar wood, 4 countersink head bolts 22A5/M6x20 including lamination dummy 12A3/E2 and sealing grease 22A100 with plastic for optimal sanding.	




















Structural and Socket Components Suction Valves and Exoskeletal Components







Streifeneder Ankle Blocks					
Par	t Number	Foot Size	Thread	Height	Weight Limit
1	NMA31A1/M8	22 - 25cm	M8 x 90mm	116mm	100kg
2	NMA31A1/M10	26 - 28cm	M10 x 90mm	116mm	100kg
3	NMA31A1/M10L	29 - 30cm	M10 x 90mm	116mm	100kg





*Waterproof note: Following exposure to chlorinated water, rinse immediately with fresh water and dry.

Features and Benefits

- Accommodates limb growth with the use of stackable growth plates and size up foot shells
- Hybrid material for ultimate strength and flexibility
- Four different mounting options
- Effective energy return
- Lightweight
- Waterproof in fresh water*



Stack growth plates to accommodate 19.5mm of limb growth



Unique size-up foot shell that allows the user to adjust to a larger size without needing a new foot



Ordering Information

Trial Period - This foot has a 30 day trial period.

Impact Level Descriptions

Low: Daily activities include mostly level ground walking, moving around the home and the community.

Moderate: Daily activities include up to unlimited walking, climbing stairs and occasional moderate lifting (this does not include running).

High: Daily activities include fast walking, jogging, running, lifting heavy objects and/or recreational sports.



4	5	6

		Scout Adapters & Recievers				
		Part Number	Description			
	1	NTA-SP	Threaded Pyramid Adapter			
	2	NTR-SP	Threaded Pyramid Receiver			
	3	NTXA-SP	Threaded Exo Adapter*			
	4	NTLAS-SP	Threaded Lamination Adapter (S)			
	5	NTLAM-SP	Threaded Lamination Adapter (M)			
	6	NTLAL-SP	Threaded Lamination Adapter (L)			

^{*(}only available for sizes 16cm and above)

Product Specification

Sizes	Weight Limit	Heel Height	Build Height	Weight of Unit
13-15cm	25kg	5.8mm	See	183- 360g
16-18cm	45kg	6.4mm	Next	
19-22cm	60kg	9.5mm	Page	
Impact Level	Warranty		Foot Shell	
LМН	1 year foot shell - 6 months	C T Caucasian Bro	.,	Standard

Spare Parts Ordering Information

13-15cm

0-25

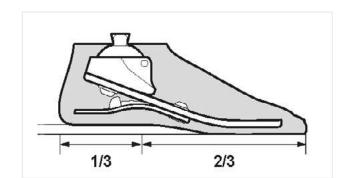
26-33 34-45 46-60 16-18cm

19-22cm

1

Foot Shell	Size (cm)	
NSC-S ■●-▲	13-22	
= "L" or "R" for Le	eft or Right	
= Colour (C = Cau	casian, T = Tan, B	= Brown)
= Foot size in cm	(13-22)	

CPI Spectra Sock	Size (cm)
NTP-SSX-1618	13-18
NV-SS-2124	19-22



Product Specification - Continued

Build Heig	uild Height						
Size	Lamination Adapter	Pyramid	Receiver	Exo Block			
13-15cm	4.7cm	4.6cm	5.3cm	-			
16-18cm	5.1cm	4.9cm	5.7cm	10.4 cm			
19-22cm	5.4cm	5.3cm	6.0cm	10.8 cm			

Spare Parts Ordering Information


Scout Adapters		
	Part Number	Description
	NTFH-800	Foot Horn, Stainless Steel
0	NSC-LA-FAB	Lamination Adapter Fabrication Kit
	NCP-TCS-P	Tube Clamp Screw, M4 x 14mm, Pediatric
•	NTP-SH-8X16	Exo Mounting Bolt, M8 x 16mm
Special	NTP-SH-8X30	Exo Mounting Bolt, M8 x 30mm
0	NSC-SH-8X18	Mounting Bolt, M8 X 18
0	NSC-SH-8X22	Mounting Bolt, M8 X 22
0	NSC-SH-8X25	Mounting Bolt, M8 X 25
•	NSC-SH-8X10	Mounting Bolt, M8X 10
14.4	NTP-RBK	Pyramid Tool Retaining Bolt Kit (4pc) M5 x 10mm
	NSC-HWK-1315	Scout Wedge Kit, 13-15cm
1	NSC-HWK-1618	Scout Wedge Kit, 16-18cm
	NSC-HWK-1922	Scout Wedge Kit, 19-22cm
	NCA-409	Cyanoacrylate Adhesive, 409 Gel (CA glue)
Sealing Boots	Davit Number	Description
	Part Number	Description

Sealing Boots					
	Part Number	Description			
	NTP-SB ■ -1618	Sealing boot, (left or right), 16-18cm			
	NTP-SB ■ 0 -1921	Sealing boot, (left or right), 19-21cm			
= "L" or "R" for Left or Right = Colour (C = Caucasian, T = Tan, B = Brown)					
- Colour (C - Caucasian, 1 - Ian, 5 - Brown)					

6.0cm	10.	10.8 cm	
Elitable Bio			
Finishing Rin	gs Part Number	Description	
	NTP-FR ■ 0 -1618	Sealing boot (left or	
	NTP-FR■●-1921	Sealing boot, (left or right), 19-21cm	
Exo Blocks a	nd Lamination Mounti	ng Adapters	
	Part Number	Description	
AR	NSC-GK ■ C-1618	Alignable Exo Block Kit (left or right) 16-18cm	
	NSC-GK ■B-1922	Alignable Exo Block Kit (left or right) 19-22cm	
140	NTP-EXPK-22	Exo Pyramid Tool Kit, 22 mm for temporary endoskeletal alignment during test fittings.	
Exo Blocks a	nd Lamination Mounti	ng Adapters	
	Part Number	Description	
	NSC-GK C -1618	Growth Plate Kit Caucasian, 16-18cm	
600	NSC-GK ■ B-1618	Growth Plate Kit Brown 16-18cm	
	NSC-GK■T-1618	Growth Plate Kit Tan, 16-18cm	
	NSC-GK■C-1922	Growth Plate Kit Caucasian, 19-22cm	
(A)	NSC-GK ■ B-1922	Growth Plate Kit Brown 16-18cm	
	NSC-GK T -1922	Growth Plate Kit Tan, 19-22cm	
O.	NSC-LAGK	Scout Lamination Adapter Growth Plate Kit	
9	NSC-TLGP-1322	Scout Threaded Lamination Growth Plate 13-22cm	
(E)	NSC-LGP-1322	Scout Lamination Growth Plate 13-22cm	

= "L" or "R" for Left or Right

= Colour (C = Caucasian, T = Tan, B = Brown)



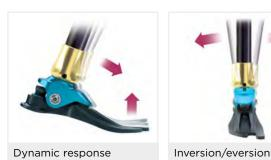
combining stability and dynamic response. The foot stores and releases energy while in use, allowing for a smooth and controlled transition from standing to running. The inversion/eversion and superior transverse rotation provides exceptional ground compliance; improving performance and stability, whether walking or running.

The foot is available in two size ranges, which allows the foot size to be increased simply by purchasing the next size foot shell and sole plate, making it a cost-effective and flexible solution for a growing child.

Note: Sizes 16-18cm are supplied with blue ankle and sizes 19-21cm are supplied with a purple ankle

Features and Benefits

- · Versatile finishing capability
- Sandal toe design allows for a choice of shoes
- Reduces fatigue and protects the residual limb
- Adjustable Stride Control™ to customise child's
- Sealing boot interlocks with the foot shell to prevent any debris from entering the foot





Transverse rotation



Stride Control™ Adjuster

Cosmetics





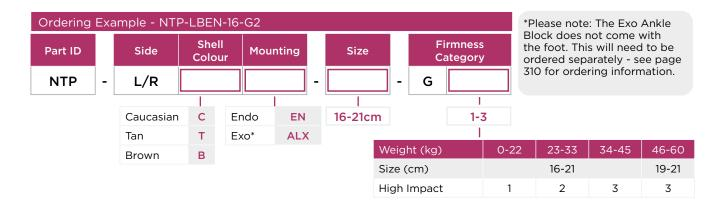
Ordering Information

There is a 30-day trial period on this foot.

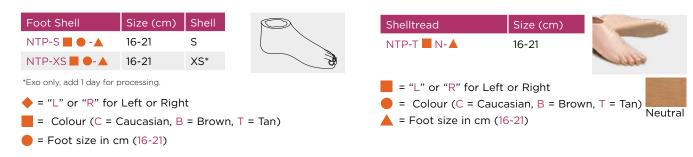
Includes - Foot shell, CPI Spectra Sock and sealing boot.

Impact Level Descriptions

High: Daily activities include fast walking, jogging, running, lifting heavy objects and/or recreational sports.



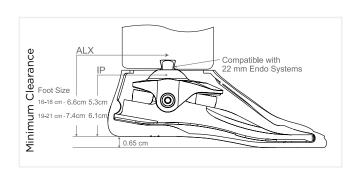
Foot Shell Ordering Information

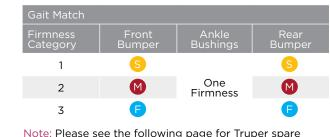


Product Specification

Mounting	Sizes	Weight Limit	Impact Level	Weight	Build Height	Warranty	Foot Shell
Endo (IP)	10. 21	45kg (16-18cm)		215g (size 16)	5.3-6.1cm (Endo IP)	1 year	C T B
Exo (ALX)	16-21cm	60kg (19-21cm)	LMH	314g (size 21)	11-11.8cm (Endo ALX)	Foot shell - 6 months	Caucasian, Standard Tan or Brown width

Technical Information





Note: Please see the following page for Truper spare parts ordering information.

Spare Parts Ordering Information

S Soft M Medium F Firm Extra Firm

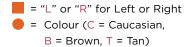
Bumpers & Bushings	Description	Bumper Colour
NTP-BS-1618	Bumper, Soft, 16-18cm	S
NTP-BS-1921	Bumper, Soft, 19-21cm	S
NTP-BM-1618	Bumper, Medium, 16-18cm	M
NTP-BM-1921	Bumper, Medium, 19-21cm	M
NTP-BF-1618	Bumper, Firm, 16-18cm	(
NTP-BF-1921	Bumper, Firm, 19-21cm	(F)
NTP-ABM-1618	Ankle Bushing, 16-18cm	-
NTP-ABM-1921 Ankle Bushing, 19-21cm		-



CPI Spectra Sock	Size (cm)
NTP-SS-1621	16-21
NTP-SSX-1618	16-18 (Exo)



Sealing Boot	Size (cm)
NTP-SB ■ •-1618	16-18
NTP-SB ■ 0 -1921	19-21





Endo Ankle	Size	
NTP-ENA-1618	Endo Ankle, 16-18cm	
NTP-ENA-1921	Endo Ankle, 19-21cm	



Exo Ankle	Size
NTP-ALXA-1618	Exo Ankle, 16-18cm
NTP-ALXA-1921	Exo Ankle, 19-21cm



1 Oreneel	Description
NTP-FHA 🔲 - 🛕	Foreheel
= "L" or "R" for	Left or Right
🛕 = Foot size in c	m (16-21)



Includes Mounting Bolt	

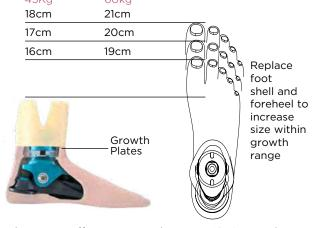
Exo Block Kit	Description
NTP-XBK -1618	Alignable Exo Block Kit, 16-18cm
NTP-XBK -1921	Alignable Exo Block Kit, 19-21cm



Includes 2 Growth
Plates, Mounting Bolt
and Finishing Ring







The Truper offers two growth ranges, 16-18cm and 19-21cm, and additional exoskeletal growth plates adding 2cm in height.



Part Number	Description	
NTP-EXPK-22	Exo Pyramid Tool Kit, 22mm* *For temporary endoskeletal alignment during test fittings	

Exo Mounting Blocks	Description	Application
NTP-SH-5X10	Exo Mounting Bolt, M5 x 10mm	Standard exo mounting bolt to attach an exo foot to the exo block
NTP-SH-8X16	Exo Mounting Bolt, M8 x 16mm	Used if one growth plate is being used with the exo block
NTP-SH-8X30	Exo Mounting Bolt, M8 x 30mm	Used if there are two growth plates being used with the exo block

Finishing Rings		
Left	Right	Description
NTP-FRLC-1618	NTP-FRRC-1618	Caucasian, 16-18cm
NTP-FRLC-1921	NTP-FRRC-1921	Caucasian, 19-21cm
NTP-FRLB-1618	NTP-FRRB-1618	Brown, 16-18cm
NTP-FRLB-1921	NTP-FRRB-1921	Brown, 19-21cm

Hardware	Description
NTP-AP-1618	Axial Pin, 16-18cm
NTP-AP-1921	Axial Pin, 19-21cm
NCP-APS	Axial Pin Screw
NTP-RBK	Pyramid Tool Retaining Bolt Kit (4pc) M5 x 10mm
NTP-DP-4X12	Dowel Pin, M4 x 12mm
NTP-DP-4X8	Dowel Pin, M4 x 8mm



The Child's Play Energy foot is a paediatric version of the Seattle Energy. Its integral cosmesis varies by size to reflect the natural appearance of a child's maturing foot and provides shock absorption at heel strike, whilst the composite keel allows a smooth roll-over with dynamic response at toe-off for a natural gait. Depending on the child's weight and foot size, there are six keel options to choose from to help optimise the foot's action.

Water-resistant*



*Water-resistant: Safe for contact with water and occasional submersion. Rinse immediately with fresh water and dry following exposure to water, particularly salt or chlorinated.

Features and Benefits

- Low profile selectable keel design
- Smooth roll-over and dynamic response
- Natural appearance
- Lightweight
- Choice of foot shell colours
- Sandal toe (sizes 16-21)
- Large range of sizes (13-21)
- Safe for occasional contact with water, but not intentional, frequent contact or submersion. After contact with salt or chlorinated water, foot should be rinsed/cleaned.

Cosmetics







Foot construction with foot shell removed



Paediatric - Trulife - Child's Play® Energy Foot

Ordering Information

There is no trial period on this foot.

Part Number	Description	Weight Limit
NSEF132	Child's Play Energy Foot, Light	65kg
NSEF144	Child's Play Energy Foot, Dark	65kg

Ordering Example - NSEF132-18-R-4			
Part Number	Size	Left / Right	Category
NSEF132	18	R	4

Spare Parts Ordering Information

Part Number	Description	Weight Limit
NSFB546	Bolt Kit Childs Play Energy, 8mm x 80mm	65kg
NSSY301	Child's Play Symes Nut, 13-15cm	31kg
NSSY302	Child's Play Symes Nut, 16-18cm	40kg
NSSY303	Child's Play Symes Nut, 19-21cm	65kg

Category Selection Instructions

To determine which keel is appropriate for your patient, check the below table for keel availability by foot size. Please note that size 13-15 feet do not have sandal toe foot shells.

Important Note: Choose the next higher keel level if your patient has a long BK limb, regularly carries heavy loads, or is at the upper limit for weight or impact level.

Warning: Choosing a lower strength category than what is suggested based on the above procedure and patient data will void the warranty. If your patient's weight exceeds the limits of the chart, please browse the catalogue for other foot options or contact our customer services department.

Product Specification

Weight Limit	Impact Level	Weight	Sizes (cm)	Build Height (cm)	Warranty		
65kg	ГМН	150g Size 17	13-21	4.5 Size 17	2 years Foot shell - 1 year		
Size	Minimur (cm)	Minimum Clearance (cm)			e (cm)		
13-15	4			-15 4 0.63			
	7			0.63			
16-18	4.5			0.63			

Foot Size Weight Limit Keel 13 14 15 16 17 18 19 20 21 <15kg</td> 1 √ √ √ 16-25kg 2 √

This lightweight polycentric knee is a robust unit with all the features you'd expect from a child's knee, but with one very useful additional feature. It has the facility to be set up as a semi auto or manual knee lock. This makes it particularly suitable for a child with bilateral limb loss, or with other functional issues, such as muscle weakness in the sound limb.

The lock can easily be removed should the child's ability not require it, or when an appropriate level of rehabilitation has been achieved. It can be just as easily replaced should there be a deterioration in function, such as following surgery.

Features and Benefits

- Polycentric design
- Lightweight
- Friction control of swing phase
- Extension assist
- Adjustable stance stability
- Optional manual lock
- Knee disarticulation adapter available (replaces the removable pyramid)



Ordering Information

Loaner units are available for this knee, please contact Customer Services for further details.

Part Number	Description	Weight Limit
NSSK610A	Child's Play Knee with Manual Lock	55kg

Additional Parts Ordering Information

Sh.	Lamination Bracket	Weigh
-	NSSK610A-DIS	55kg

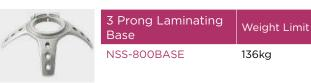


Additional Parts Ordering Information

Weight Limit

65kg




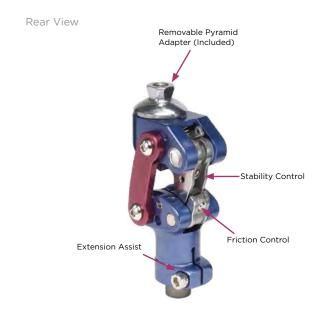


Product Specification

Weight	Weight Build		Warranty	Distance to
Limit	Height			Knee Centre
55kg	310g	12cm	2 years	3cm

Technical Information





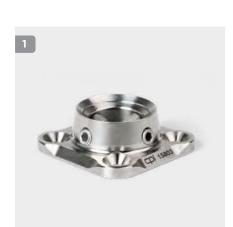
314

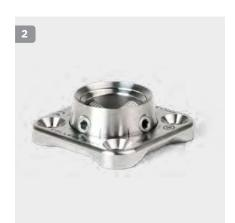
Paediatric Components - Structural and Socket Components


Weight Limit Note: Please note that when ordering components from different ranges for the same limb build, the lowest rated component becomes the maximum weight limit.



Manufacturer: CP = College Park


























Paediatric Components - Structural and Socket Components

Weight Limit Note: Please note that when ordering components from different ranges for the same limb build, the lowest rated component becomes the maximum weight limit.



Note: Whilst the components showing the blue water symbol are therefore waterproof, please note that these components do not have drainage slots.

Manufacturer: APC = American Prosthetic Components

Part Number		Manufacturer	Material	Weight	Weight Limit
5	NJR-100C-A	APC	22mm Titanium Adapter with 30mm Receiver	79g	60kg
6	NJR-10TC2-A	APC	Child's 22mm Tube with Adult Pyramid Receiver	_	60kg

Manufacturer: APC = American Prosthetic Components



























Note: Whilst the components showing the blue water symbol are therefore waterproof, please note that these components do not have drainage slots.

Paediatric Components - Structural and Socket Components

Weight Limit Note: Please note that when ordering components from different ranges for the same limb build, the lowest rated component becomes the maximum weight limit.

Pae	Paediatric Titanium Pyramid and Receiver Adapters							
Part	: Number	Manufacturer	Description	Weight	Height	Weight Limit		
1	NJR-460-TRM	APC	Paediatric Clamping Base with Rotatable Pyramid	91g	13mm	60kg		
2	NJR-465TRF	APC	Paediatric Clamping Base with Rotatable Receiver	94g	18mm	60kg		
3	NJR-460TB	APC	Paediatric 4-Hole Threaded Base with Clamp	60g	9mm	60kg		
4	NJR-00MS	APC	Paediatric Rotatable Pyramid	31g	5mm	60kg		
5	NJR-50FS	APC	Paediatric Receiver, Female (pictured)	34g	10mm	60kg		
	NJR-50FS-03	APC	Paediatric Receiver, Female	39g	13mm	60kg		
	NJR-50FS-06	APC	Paediatric Receiver, Female	46g	16mm	60kg		
	NJR-50FS-09	APC	Paediatric Receiver, Female	53g	19mm	60kg		
	NJR-50FS-12	APC	Paediatric Receiver, Female	59g	22mm	60kg		
6	NJR-500P-C	APC	Paediatric SACH Foot Adapter with Single, Centered Anti-Rotation Ridge. Note: Suitable for use with Trulife Child's Play	58g	7mm	60kg		
			Energy Foot					

Note: NJR-460-TRM, NJR-465TRF and NJR-460TB will bolt to NJR-AL-420L (page 323).

Manufacturer: APC = American Prosthetic Components

Paediatric Adapters - Structural and Socket Components Weight Limit Note: Please note that when ordering components from different ranges for the same limb build, the lowest rated

1 2















Note: Whilst the components showing the blue water symbol are therefore waterproof, please note that these components do not have drainage slots.

Weight Limit Note: Please note that when ordering components from different ranges for the same limb build, the lowest rated component becomes the maximum weight limit.

50CF	Socket Adapter with Rotation							
Part Number		Manufacturer	Material	Weight	Weight Limit			
1	NMA100K4/A	SF	Aluminium	60g	45kg			
Tube	e Clamp Adapter	with Pyramid						
	e Clamp Adapter Number	with Pyramid Manufacturer	Material	Weight	Weight Limit			

Weight Limit Note: Please note that when ordering components from different ranges for the same limb build, the lowest rated component becomes the maximum weight limit.

Manufacturer: SF = Streifeneder

Double Adapter - Titanium							
Part Number		Manufacturer	Material	Weight	Height	Weight Limit	
3	NJR-132D	APC	Titanium (pictured)	62g	32mm	60kg	
	NJR-145D	APC	Titanium	74g	45mm	60kg	
	NJR-160D	APC	Titanium	92g	60mm	60kg	

Child's Rotatable Receiver							
Part Number		Manufacturer	Material	Weight	Weight Limit		
4	NJR-50FS-A	APC	22mm Titanium Adapter	49g	60kg		

Child	Child's Lamination Plate							
Part	Number	Manufacturer	Material	Weight	Weight Limit			
5	NJR-AL-420L	APC	Aluminium Lamination Plate - supplied with M5 screws. Suitable for use with the Trulife adapter, NAAAK210.	51g	60kg			

Child's 4-Hole Pyramid Adapter							
Part Number Manufact		Manufacturer	Description		Weight Limit		
6	NJR-400B	APC	Titanium Paediatric 4-Hole Pyramid Adapter	36g	60kg		
7	NJR-450BF-M6	APC	Titanium Paediatric 4-Hole Receiver Adapter	54g	60kg		
8	NJR-400A	APC	Titanium Paediatric 4-Hole Pyramid, Axial Offset	45g	60kg		
9	NJR-400D	APC	Titanium Paediatric 4-Hole Pyramid, Diagonal Offset	48g	60kg		

Note: All paediatric 4 bolt components shown take M5 screws, but several of them are available in M6 screw versions. If required please speak to a Steeper Product Manager for further information.

Manufacturer: APC = American Prosthetic Components

Paediatric Lamination Adapters -Structural and Socket Components

Weight Limit Note: Please note that when ordering components from different ranges for the same limb build, the lowest rated component becomes the maximum weight limit.

	Child's Play Lamination Block - Titanium If lamination is thick for strength, a longer screw may be required.				
Par	t Number	Manufacturer	Description	Weight	Weight Limit
1	NSLB240	TL	Lamination Block	93g	65kg

Part	Number	Manufacturer	Foot Size	Height	Weight	Weight Limit
2	NSFS240	TL	13-15cm	6mm	6g	31kg
	NSFS241	TL	13-15cm	25mm	20g	31kg
	NSFS242	TL	16-18cm	6mm	9g	41kg
	NSFS243	TL	16-18cm	25m	28g	41kg
	NSFS244	TL	19-21cm	6mm	11g	65kg
	NSFS245	TL	19-21cm	30mm	45g	65kg

Child's Play Ankle Block					
Part	t Number	Manufacturer	Foot Size	Weight	Weight Limit
3	NSAB314	TL	13-15cm	123g	35kg
	NSAB315	TL	16-18cm	146g	45kg
	NSAB316	TL	19-21cm	179g	65kg

Child's Play Symes Nut					
Part	t Number	Manufacturer	Foot Size	Weight	Weight Limit
4	NSSY301	TL	13-15cm	14g	31kg
	NSSY302	TL	16-18cm	20g	40kg
	NSSY303	TL	19-21cm	28g	65kg

Child's Play Lamination Core					
Part Number		Manufacturer	Foot Size	Weight	Weight Limit
5	NSLC301	TL	13-15cm	28g	31kg
	NSLC302	TL	16-18cm	50g	40kg
	NSLC303	TL	19-21cm	79g	65kg

Manufacturer: TL = Trulife












Cosmetic Foam and Stockings Structural and Socket Components







Cosmetic Soft Foam Cover For modular transtibial and knee disarticulation prostheses - made from PUR soft foam, applicable for left and right sides and with Ø 19mm bore.					
Part Number Manufacturer		Length			
1 NMA600K7	SF	50cm			

Cosmetic Soft Foam Cover For modular transfemoral and hip disarticulation protheses - made from PUR soft foam with 30° knee flexion, a very distinctive pre-shaped calf, matching nylon cosmetic stocking (N200K15) and with Ø 19mm bore.					
Part Number		Manufacturer	Side	Calf Circumference	
2	NMA600K32/L	SF	Left	32cm	
	NMA600K32/R	SF	Right	32cm	

	Cosmetic Stockings For above-knee paediatric prostheses made from 100% polyamide (nylon).						
Part Number N		Manufacturer	Length	Foot Length	Prosthetic Foot Size		
3	NMA200K15/1	SF	34cm	10cm	Up to 14		
	NMA200K15/2	SF	37cm	11cm	Up to 18		
	NMA200K15/3	SF	44cm	12cm	Up to 20		

Manufacturer: SF = Streifeneder

326





Steeper Group Unit 3, Stourton Link Intermezzo Drive Leeds LS10 1DF United Kingdom

Tel: +44 (0) 870 240 4133 Email: customerservices@steepergroup.com

www.steepergroup.com

©Steeper Group STPPR006 Issue 3 Version A January 2023