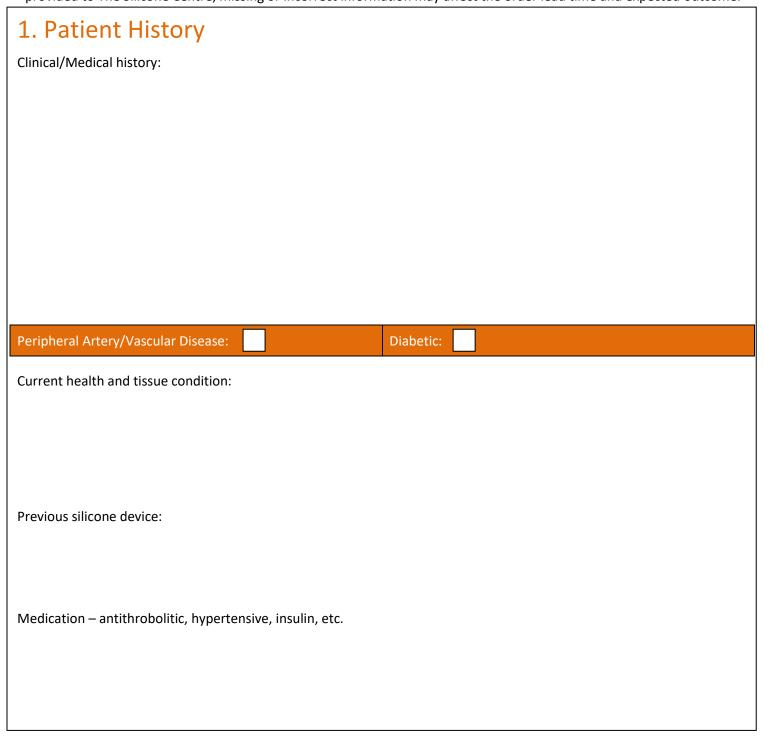
Order Form – Right Hand (H1-R)

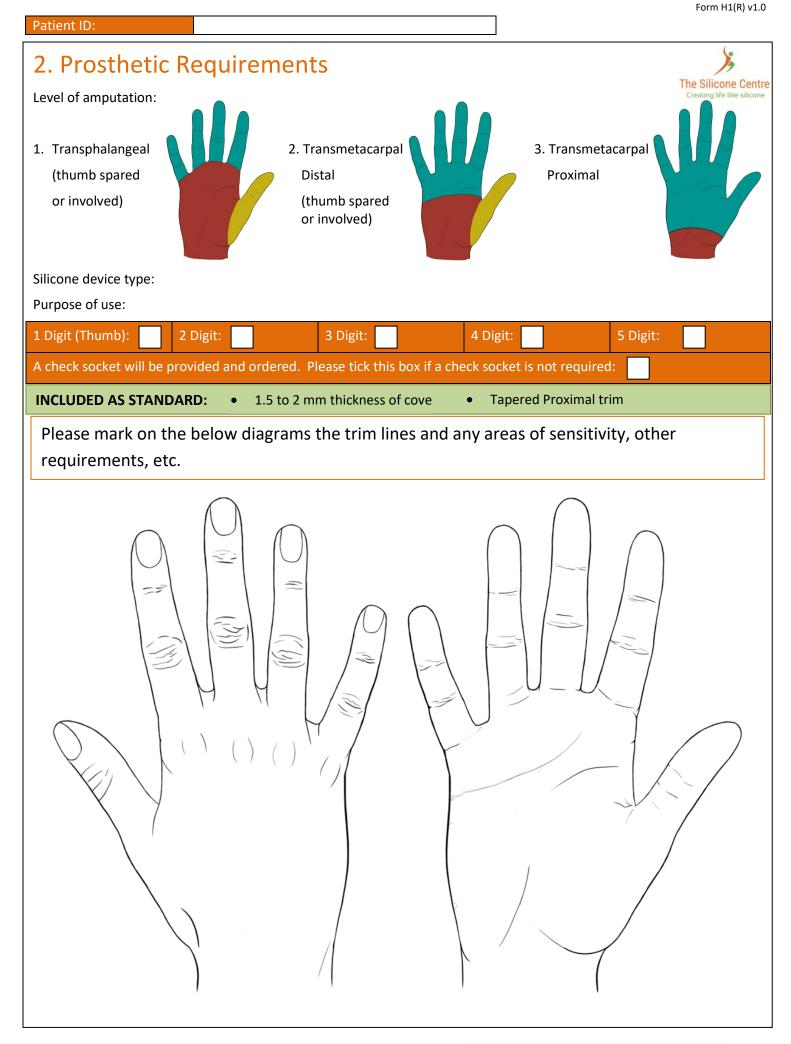
	-
Patient:	
Clinician:	
Email:	
Telephone:	
Purchase Order Number:	
Company:	
Date:	

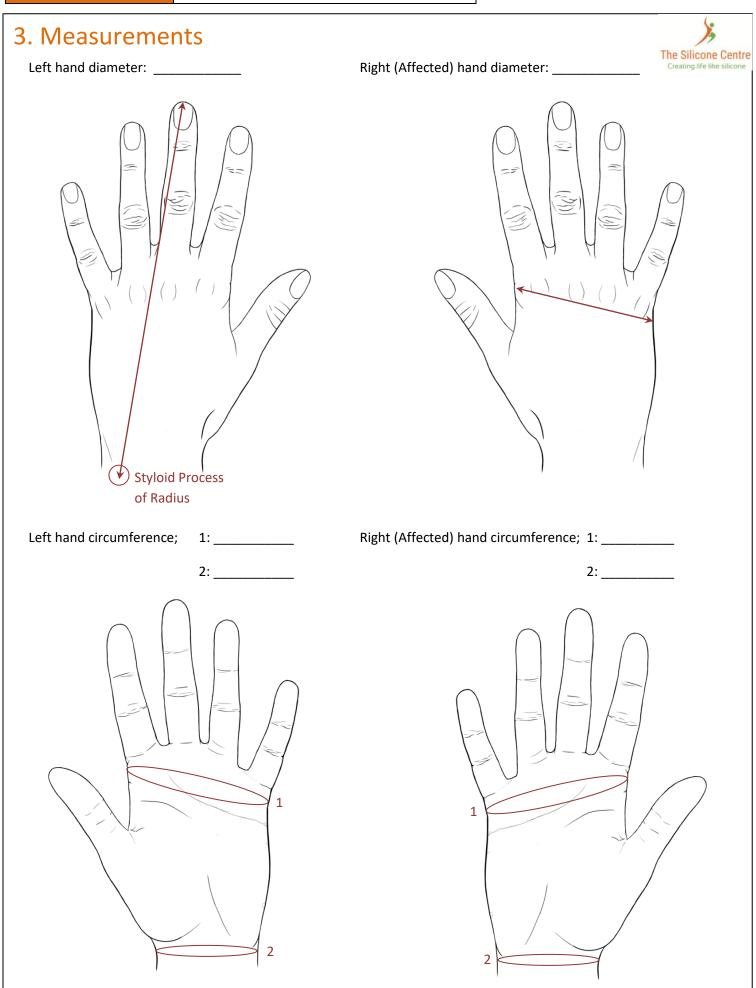


Creating life like silicone

Please complete all sections of the form. The silicone device will be manufactured in accordance with the information provided to The Silicone Centre, missing or incorrect information may affect the order lead time and expected outcome.







4. Colour Match The Silicone Centre Uniform: **Product Type** Toned: **Reality: Base Colour Colour Swatch Number Colour Key Secondary Colour** - 3 **Colour Swatch Number Colour Key Tertiary Colour Colour Swatch Number Colour Key** Additional Colours (Reality Only) **Colour Swatch Number Colour Key** Additional Colours (Reality Only) **Colour Swatch Number Colour Key** Additional Colours (Reality Only) **Colour Swatch Number Colour Key** Additional Colours (Reality Only) **Colour Swatch Number Colour Key** Veins: Raised Flat Spider **Freckles:** Medium Dark Light Hair (additional cost): Tattoo (additional cost): Body Art (additional cost):

The Silicone Centre Creating life like silicone

4. Colour Match (continued)

		-
Nail Colour Chart (*No	ot available in uniform finish)	
Silicone:		
Acrylic*:		
Tip:		
Upper Nail Bed:		
Body:		
Lower Nail Bed:		
Root/Moon*:		
Nail Length:		
Tip Length:		
		1

5 Comments:

5. Comments (continued)	8
	The Silicone Centre Creating life like silicone
6. Essential Requirements Checklist	
Contact Details	
Patient history	
Amputation details and prosthetic requirements	
Dorsum and Palmer marked on cast or check silicone	
Ring / finger jewellery	
Cast of both affected and sounds side (or 3D STL file)	
Trim lines marked on cast or on form	
Measurements	
Colour match Photographs	